PyPlanet Documentation

Release 0.9.9

PyPlanet (Tom Valk)

Feb 21, 2021

USER DOCUMENTATION

1	Getting Started (installation)	3
	1.1 Requirements	3 3 6
2	Configuring PyPlanet	9
	2.1Debug Mode (base)2.2Pool defining (base)2.3Owners (base)2.4Database configuration (base.py)2.5Dedicated Server (base)2.6Server files settings (base)2.7Storage (base)2.8Cache (base)2.9Self Upgrade (base)2.10Songs (base)2.11Logging (base)	10 10 11 13 14 15 16 16 16 16 17 18
3	 3.1 Start and fork to PID file (Linux) 3.2 Start/stop with Screen (Linux) 3.3 Install SystemD Service (Linux) 	21 21 22 23 25
4	4.1 In-game upgrade method	27 27 28
5	5.1 Migrating from Xaseco2 5.2 Migrating from UAseco 5.3 Migrating from eXpansion	31 31 31 32 32
6	6.1 Correct Database Collation (MySQL)	35 35 35
7		37 37

	1.2 Features Features 1.3 Commands Signal handlers 1.4 Signal handlers Signal handlers	37 37 46
8		47 47 47 48 48
9	9.2 Features	49 49 49 50 50
10	0.1 Information	51 51 51 51
11	Dedimania Records 1.1 Information 1.2 Features 1.3 Commands 1.4 Signal handlers	53 53 53 53 54
12	Dynamic Points 2.1 Information 2.2 Features 2.3 Signal handlers	55 55 55 55
13	Dynatime 3.1 Information 3.2 Features 3.3 Commands 3.4 Signal handlers	57 57 57 57 57
14	4.1 Information 4.2 Features 4.3 Commands 4.4 Signal handlers	59 59 59 59 60
15	5.2 Features	61 61 61 61
16	Live Rankings 6.1 Information 6.2 Features 6.3 Installation	63 63 63 63

	16.4 Commands	
17	Local Records 17.1 Information 17.2 Features 17.3 Commands 17.4 Signal handlers	. 65 . 65
18	Map Info 18.1 Information	. 67 . 67
19	Music Server 19.1 Information 19.2 Features 19.3 Commands 19.4 Signal handlers	. 69 . 69
20	ManiaExchange / TrackmaniaExchange 20.1 Information 20.2 Features 20.3 Commands	. 71
21	Players 21.1 Information 21.2 Features 21.3 Commands 21.4 Signal handlers	. 73 . 73
22	Waiting Queue 22.1 Information 22.2 Features 22.3 Commands 22.4 Signal handlers	. 75 . 75
23	Sector Times 23.1 Information 23.2 Features 23.3 Signal handlers	. 79
24	Transactions 24.1 Information 24.2 Features 24.3 Commands 24.4 Signal handlers	. 81 . 81
25	Voting 25.1 Information	. 83 . 83

26	Fun (Commands	87
	26.1	Information	87
	26.2	Features	87
		Commands	87
	2010		0,
27	Statis	stics	89
	27.1	Information	89
		Features	89
		Commands	89
28	PyPla	anet Core/Toolbox	91
	28.1	Information	91
	28.2	Features	91
29		itecture & Design	93
	29.1	Core Architecture	93
	29.2	Apps Architecture	95
30		Development	97
		Apps Architecture	98
	30.2	Life Cycle	100
	30.3	Create app	102
			103
			103
			104
			106
			106
			107
		1	107
		Useful references	
	50.11		107
31	Signa	ls (callbacks)	111
		Maniaplanet	111
	31.2	Shootmania	
		Trackmania	
	51.5		150
32	API I	Documentation	135
	32.1	pyplanet.apps	135
		pyplanet.views	
	32.3		144
	32.4		145
	32.5		146
	32.6		150
	32.7		150
	32.7	171	151
			-
		171	156
		101	158
		171	160
		171 I I I I I I I I I I I I I I I I I I	164
		171	165
		171	170
		171	171
		171	171
	32.17	pyplanet.utils	173

33	3 Support & Contact	175
	33.1 Demo Servers	. 175
	33.2 Who is behind PyPlanet	. 175
34	1 Donate	177
35	5 Privacy	179
55	35.1 Error reports	
	35.2 Analytics & Telemetry	. 180
36	6 Changelog	181
	36.1 0.9.6 + 0.9.7 + 0.9.8 + 0.9.9 (21 February 2021)	. 181
	36.2 0.9.5 (28 October 2020)	
	36.3 0.9.4 (16 October 2020)	
	36.4 0.9.3 (10 September 2020)	
	36.5 0.9.2 (8 July 2020)	
	36.6 0.9.1 (6 July 2020)	
	36.7 0.9.0 (1 July 2020)	
	36.8 0.8.2 (23 May 2020)	
	36.9 0.8.1 (18 May 2020)	
	36.10 0.8.0 (13 May 2020)	
	36.11 0.7.4 (04 March 2020)	
	36.12 0.7.3 (02 March 2020)	
	36.13 0.7.2 (02 March 2020)	
	36.14 0.7.1 (23 October 2019)	
	36.15 0.7.0 (05 October 2019)	
	36.16 0.6.4 (17 February 2019)	
	36.17 0.6.3 (17 November 2018)	
	36.18 0.6.2 (17 November 2018)	
	36.19 0.6.1 (7 October 2018)	
	36.20 0.6.0 (5 May 2018)	
	36.21 0.5.4	
	36.22 0.5.3	
	36.23 0.5.2	
	36.24 0.5.1	
	36.25 0.5.0	
	36.26 0.4.5	
	36.27 0.4.4	. 194
	36.28 0.4.3	. 195
	36.29 0.4.2	. 195
	36.30 0.4.1	. 195
	36.31 0.4.0	. 196
	36.32 0.3.3	. 197
	36.33 0.3.2	. 198
	36.34 0.3.1	. 198
	36.35 0.3.0	. 199
	36.36 0.2.0	. 199
	36.37 0.1.5	. 200
	36.38 0.1.4	
	36.39 0.1.3	
	36.40 0.1.2	
	36.41 0.1.1	
	36.42 0.1.0	
	36.43 0.0.3	
		. 202

	36.44 0.0.2	
37	Todo (docs)	205
38	Some thoughts from experts	207
39	Screenshots	209
40	Indices and tables	211
41	Links	213
Py	thon Module Index	215
Inc	dex	217



PyPlanet is a Maniaplanet/Trackmania Dedicated Server Controller that works on Python 3.6 and later. Because Maniaplanet/Trackmania is using a system that can be event based we use AsyncIO to provide an event loop and have simultaneously processing of received events from the dedicated server.

Features:

- Core: Super fast and 'event' driven based on Python 3.5 asyncio eventloop.
- Core: Stable and well designed core and apps system. (Inspired by Django).
- Core: All apps will handle the game experience.
- Core: Adjustable settings for all your apps.
- Core: Supports Trackmania 2, Trackmania 2020 and Shootmania, Scripted only!
- App: Local Records, including widget + list.
- App: Dedimania Records, including widget + list.
- App: Admin Commands, Providing with basic commands and control for maintaining your server.
- App: Admin Toolbar, Providing mostly used admin functions within a few clicks.
- App: Karma, Let your players vote on your maps! Includes MX Karma integration.
- App: Jukebox, Let your players 'juke' the next map.
- App: ManiaExchange, Simply add your maps directly from Mania-Exchange.
- App: Players, This app shows messages when players join and leave.
- App: Transactions, Donate planets to the server, show number of planets on server and pay out players.
- App: Live Rankings, Show the live rankings of the game mode. (Trackmania).
- App: Sector Times, Compare your checkpoint time against your local or dedimania record. (Trackmania).
- App: Dynamic Pointlimit, Royal point limit adjustment based on the number of players. (Shootmania Royal).
- App: CP Times, Show the best checkpoint times on top of your screen.
- App: Chat based voting, No more uncontrollable and unfair Call Votes. Use chat based voting.
- App: Vote to extend the TimeAttack limit instead of restarting the map! Extend-TA© command and voting is awesome!
- App: Waiting Queue, no more unfair and spamming of the join button, fairly queue spectators to join your full server.
- App: Add links to your PayPal donate page or Discord server.

Do you want to install PyPlanet, head towards our *Getting Started Manual*. Want to see PyPlanet in action, head to *Screenshots*.

The code is open source, and available on GitHub.

The main documentation for the site is organized into a couple sections:

- User Documentation
- Apps Documentation
- About PyPlanet

Information about development of apps and the core is also available under:

Developer Documentation

CHAPTER

ONE

GETTING STARTED (INSTALLATION)

1.1 Requirements

PyPlanet runs on Python 3.6 and later. Most linux distributions contain default packages or will come with Python preinstalled. If you don't have Python 3.6 you can still continue the installation, we will help you through the installation of Python 3.6 in our installation guides!

Summary of requirements:

- Python 3.6+ and pip 9.
- MySQL Server or PostgreSQL Server.
- Maniaplanet Dedicated (Maniaplanet 4 is minimum)

Installation manuals:

Please head to one of our installation manuals to continue:

Linux Guide or Windows Guide

1.2 Installation on Linux

Contents

- Installation on Linux
 - 1. Operating System needs
 - * Debian / Ubuntu
 - * Fedora / RHEL based
 - 2. Install PyEnv and Python
 - 3. Create environment for your installation
 - 4. PyPlanet Installation
 - 5. Setup Project

1.2.1 1. Operating System needs

PyPlanet requires Python 3.6 and later. We also require to have some operating system libraries and build tools installed. We will guide you through the steps that are required to install those requirements in this subtopic.

Debian / Ubuntu

Install the operating system requirements by executing the following commands:

```
sudo apt-get update && sudo apt-get install build-essential libssl-dev
libffi-dev python3-dev zlib1g-dev lib1zma-dev
```

Fedora / RHEL based

Install the operating system requirements by executing the following commands:

```
sudo yum install gcc libffi-devel python3-devel openssl-devel zlib zlib-devel bzip2 bzip2-devel xz xz-devel sqlite sqlite-devel.
```

1.2.2 2. Install PyEnv and Python

To make things as easy as possible we are going to use PyEnv. It's a tool that will install Python for you with all the requirements and also manage to adjust the environment we are running in.

The following steps are the same for all distributions.

Note: Make sure you are logged in as the user that is going to run PyPlanet. (Mostly not root!).

Install PyEnv

```
curl -L https://raw.githubusercontent.com/pyenv/pyenv-installer/master/bin/pyenv-

installer | bash

printf '\nexport PATH="$HOME/.pyenv/bin:$PATH"\neval "$(pyenv init -)"\neval "$(pyenv_

init -)"\neval "$(pyenv_

init -)"\n' >> ~/.bashrc

source ~/.bashrc
```

Install Python

```
pyenv install 3.7.6
pyenv global 3.7.6
```

Attention: The first set of commands makes adjustments to the \sim /.bashrc file. It can be that you don't have this file installed.

If that is the case, you can add those lines manually to any other script that is executed when you open your shell (.profile) or execute these commands manually at every start of a SSH session. Your SSH session might have to be restarted after this change!

```
export PATH="~/.pyenv/bin:$PATH"
eval "$(pyenv init -)"
eval "$(pyenv virtualenv-init -)"
```

1.2.3 3. Create environment for your installation

We recommend to separate multiple installations by creating a so called virtual environment. This will make sure you can run several PyPlanet and dependency versions on the same Python installation. You can skip this step if you don't want to use virtual environments, but we recommend to use it.

Create virtualenv:

```
pyenv virtualenv 3.7.6 my-env
# Where 'my-env' is your environment name, you need adjust this if you have multiple_
installations.
```

Activate virtualenv:

Note: You have to activate your virtual environment **every time** you want to execute PyPlanet commands! That means that you have to activate before you update, start, develop and do anything with PyPlanet!

```
pyenv activate my-env
# Where 'my-env' is your environment name, you need adjust this if you have multiple_
→installations.
```

1.2.4 4. PyPlanet Installation

PyPlanet is published through the Python Package Index (PyPi) and is easy to install with pip.

pip install pyplanet --upgrade

After installing it on your system you can use the pyplanet cli commands. To get help about commands, use pyplanet help.

1.2.5 5. Setup Project

After installing PyPlanet on your system, you can't yet start any instances because starting requires you to give up an settings module. You could either provide this with the start command or create a project directory with skeleton files.

We recommend using the init_project command to create a local project installation where you can install apps, keep PyPlanet and it's apps up-to-date, provide settings through a useful settings module and provide manage.py as a wrapper so you never have to manually provide your settings module.

In the example bellow we will setup a project with the name *canyon_server*. The folder *canyon_server* will be created and skeleton files will be copied.

pyplanet init_project canyon_server

After setup your project, you have to install or update your dependencies from your local requirements.txt.

To upgrade your existing installation, see our Upgrading Guide.

Warning: If you use the virtual environment we installed in *3. Create environment for your installation*, make sure you activate it **before you install or update dependencies**!

Head to the next step

Configure your PyPlanet installation now by going to the next chapter: Configuring PyPlanet.

1.3 Installation on Windows

Contents

- Installation on Windows
 - 1. Installing Python
 - 2. Creating Virtual Environment
 - 3. PyPlanet Installation
 - 4. Setup Project

1.3.1 1. Installing Python

If you have not yet installed Python 3.6 or later on your Windows machine, do it now by going to the following link:

https://www.python.org/downloads/release/python-370/

Head towards the end of the page and click on the *Windows x86-64 executable installer* link. After starting the executable you will get an wizard.

Make sure it looks like this and click on the red area to continue.

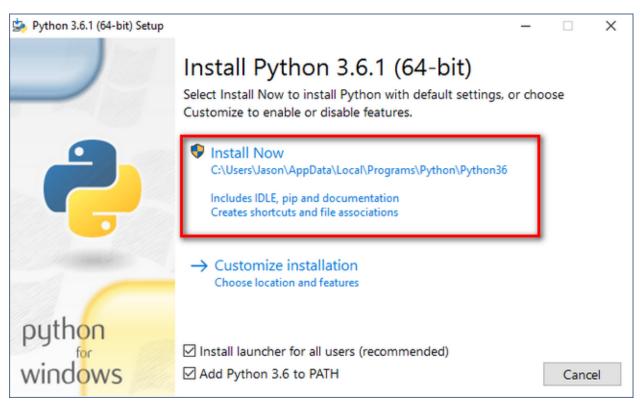


Fig. 1: Setup wizard with the checkboxes enabled.

Note: Make sure you checked the two checkboxes: Install launcher for all users and Add Python to PATH.

1.3.2 2. Creating Virtual Environment

To prevent the usage of the administration leverage and to benefit from multiple PyPlanet installations and a clean environment we recommend to setup a Virtual Environment.

First of all we need to install the virtualenv package. To do so, open a terminal screen by hitting start and write cmd. Open the command prompt.

```
pip install virtualenv
```

After this we will initiate the environment, you can do this by going to your directory where you want to setup the PyPlanet installation. Create a folder somewhere that is empty and ready for the PyPlanet settings and other files.

Open a terminal in this folder by holding SHIFT and Right click on an empty space in the folder. Then click Open terminal here.

In the terminal, type the following command to create the environment:

virtualenv env

From now you have to activate the virtualenv, every time you want to execute operations with PyPlanet (such as starting, installing, updating, etc). To activate, use the following commands:

```
# Windows, in your command prompt
env\Scripts\activate.bat
```

1.3.3 3. PyPlanet Installation

PyPlanet is published through the Python Package Index (PyPi) and is easy to install with the pip commands.

pip install pyplanet --upgrade

After installing it on your system you can use the pyplanet cli commands. To get help about commands, use pyplanet help.

1.3.4 4. Setup Project

After installing PyPlanet on your system, you can't yet start any instances because starting requires you to give up an settings module. You could either provide this with the start command or create a project directory with skeleton files.

We recommend using the init_project command to create a local project installation where you can install apps, keep PyPlanet and it's apps up-to-date, provide settings through a useful settings module and provide manage.py as a wrapper so you never have to manually provide your settings module.

Because you have created an Virtual Environment earlier you want to store your 'project' in the same folder. You can do this with the following command:

pyplanet init_project .

After setup your project, you have to install or update your dependencies from your local requirements.txt. To upgrade your existing installation, see our *Upgrading Guide*.

Warning: If you use the virtual environment we installed in 2. *Creating Virtual Environment*, make sure you activate it **before you install or update dependencies**!

Head to the next step

Configure your PyPlanet installation now by going to the next chapter: Configuring PyPlanet.

CONFIGURING PYPLANET

Settings method is the method to read out settings. This can be one of the following methods/backends:

- *python*: Default, the python loader uses the files base.py and apps.py in the PYPLANET_SETTINGS_MODULE provided.
- json: Read json files base.json and apps.json in the provided PYPLANET_SETTINGS_DIRECTORY directory.
- yaml: Read yaml files base.yaml and apps.yaml in the provided PYPLANET_SETTINGS_DIRECTORY directory.

Settings module (python only) is where the PyPlanet settings are stored for python backend. You provide the settings module by providing the environment variable PYPLANET_SETTINGS_MODULE. Most of the times this is set in the manage.py.

In most cases this settings module is settings and is located at the project root subfolder settings.

Settings directory (json and yaml only) is where the two configuration files are located for the file based backends such as JSON or YAML.

Split files is the default, based on the CLI project generation. This will create two files inside of the settings module, the one is for apps (apps.py) and the other for all base configuration (base.py). For both other backends its quite the same.

Pools are the different instances that will be running from PyPlanet. PyPlanet supports multiple controllers from a single setup and project, and even a start command. We are just spawning subprocesses when you start PyPlanet. More information about this setup and architecture on the Architecture overview.

Case sensitive: Only the keys are not case insensitive (with exception of the Python backend). The value and the subkeys are all case sensitive!

Warning: In the examples in this document you often find an dictionary with the key being default. This is a **Pool aware setting** and is different for every pool.

If you are going to add another pool, you should add the pool name to the keys of the dictionary, and fill the value like it is in the examples given here.

Also, the **JSON** examples always contain the opening and closing brackets in the examples. In a real file you would have these only once around the whole file.

2.1 Debug Mode (base)

In most cases you don't have to use this setting. This setting is only here for developers. While you are in debug mode, there will be **More verbose output**, no reporting of exceptions, and debugging of SQL queries.

When generating a project with the CLI, you will find this setting to be looking at your environment variable PYPLANET_DEBUG. Therefor, enable debug by starting PyPlanet with PYPLANET_DEBUG=1. Or changing the setting to DEBUG = True. This only works for the python config backend

Listing 1: base.yaml

DEBUG: false

{

}

Listing 2: base.json

"DEBUG": false

Note: Please enable DEBUG when developing, as it won't send reports to the PyPlanet developers, which needs time to investigate and cleanup.

2.2 Pool defining (base)

You need to define the pools you want to start and have activated with the POOLS list.

Listing 3: base.py

```
# Add more identifiers to start more controller instances.
POOLS = [
    'default'
]
```

Listing 4: base.yaml

POOLS:
 - default

Listing 5: base.json

```
{
   "POOLS": [
    "default"
]
}
```

2.3 Owners (base)

Because you want to have admin access at the first boot, you have to define a few master admin logins here. This is optional but will help you to get started directly after starting. This setting is pool aware.

```
Listing 6: base.py
```

```
OWNERS = {
   'default': [ 'your-maniaplanet-login', 'second-login' ]
}
```

Listing 7: base.yaml

```
OWNERS:
default:
- your-maniaplanet-login
- second-login
```

Listing 8: base.json

```
"OWNERS": {
    "default": [
        "your-maniaplanet-login",
        "second-login"
    ]
  }
}
```

2.4 Database configuration (base.py)

The database configuration is mostly the first setting you will adjust to your needs. Currently PyPlanet has support for these *database drivers*:

- peewee_async.MySQLDatabase: Using PyMySQL, a full Python based driver. (Supports MariaDB and PerconaDB).
- peewee_async.PostgresqlDatabase: Using a full native Python driver.

Creating database:

You will have to create the database scheme yourself. Make sure you create it with a database collate that is based on UTF-8. We require for MySQL: utf8mb4_unicode_ci to work with the new symbols in Maniaplanet. Also, please make sure your MySQL installation uses InnoDB by default, more information can be found here: *MySQL Index Error* Create MySQL Database by running this command:

```
CREATE DATABASE pyplanet
CHARACTER SET utf8mb4
COLLATE utf8mb4_unicode_ci;
```

Configuration

Configuration can follow the following examples:

```
Listing 9: base.py
```

```
DATABASES = { # Using PostgreSQL.
'default': {
    'ENGINE': 'peewee_async.PostgresqlDatabase',
    'NAME': 'pyplanet',
    'OPTIONS': {
      'host': 'localhost',
      'user': 'pyplanet',
      'password': 'pyplanet',
      'autocommit': True,
    }
  }
}
DATABASES = { # Using MySQL (or MariaDB, PerconaDB, etc).
  'default': {
   'ENGINE': 'peewee_async.MySQLDatabase',
    'NAME': 'pyplanet',
    'OPTIONS': {
      'host': 'localhost',
      'user': 'pyplanet',
      'password': 'pyplanet',
      'charset': 'utf8mb4',
    }
  }
}
```

Listing 10: base.yaml

```
DATABASES:
    default:
        ENGINE: 'peewee_async.MySQLDatabase'
        NAME: 'pyplanet'
        OPTIONS:
        host: 'localhost'
        user: 'pyplanet'
        password: 'pyplanet'
        charset: 'utf8mb4'
```

Listing 11: base.json

```
"DATABASES": {
    "default": {
        "ENGINE": "peewee_async.MySQLDatabase",
        "NAME": "pyplanet",
        "OPTIONS": {
```

```
"host": "localhost",
"user": "pyplanet",
"password": "pyplanet",
"charset": "utf8mb4"
}
}
```

}

2.5 Dedicated Server (base)

This one is pretty important, and pretty simple too. Look at the examples bellow, and you know how to set this up!

Listing 12: base.py

```
DEDICATED = {
    'default': {
        'HOST': '127.0.0.1',
        'PORT': '5000',
        'USER': 'SuperAdmin',
        'PASSWORD': 'SuperAdmin',
    }
}
```

Listing 13: base.yaml

```
DEDICATED:

default:

HOST: '127.0.0.1'

PORT: '5000'

USER: 'SuperAdmin'

PASSWORD: 'SuperAdmin'
```

Listing 14: base.json

```
'dedicated": {
    "default": {
        "HOST": "127.0.0.1",
        "PORT": "5000",
        "USER": "SuperAdmin",
        "PASSWORD": "SuperAdmin"
     }
}
```

2.6 Server files settings (base)

Some of these settings are required to be able to save match settings and to save the blacklisted players for example.

Listing 15: base.py

```
# Map configuration is a set of configuration options related to match settings etc.
# Matchsettings filename.
MAP_MATCHSETTINGS = {
  'default': 'autosave.txt',
}
# You can set this to a automatically generated name:
MAP_MATCHSETTINGS = {
  'default': '{server_login}.txt',
}
# Blacklist file is managed by the dedicated server and will be loaded and writen to_
→by PyPlanet once a
# player gets blacklisted. The default will be the filename Maniaplanet always uses
\rightarrow and is generic.
BLACKLIST_FILE = {
  'default': 'blacklist.txt'
}
\# Guestlist file is managed by the dedicated server and will be loaded and written to.
→by PyPlanet once a
\# player gets blacklisted. The default will be the filename Maniaplanet always uses.
\rightarrow and is generic.
GUESTLIST\_FILE = {
  'default': 'guestlist.txt',
}
```

Listing 16: base.yaml

```
MAP_MATCHSETTINGS:
  default: 'maplist.txt'
BLACKLIST_FILE:
  default: 'blacklist.txt'
```

```
GUESTLIST_FILE:
default: 'guestlist.txt'
```

Listing 17: base.json

```
{
   "MAP_MATCHSETTINGS": {
      "default": "maplist.txt"
   },
   "BLACKLIST_FILE": {
      "default": "blacklist.txt"
   },
   "GUESTLIST_FILE": {
      "default": "guestlist.txt"
   }
}
```

2.7 Storage (base)

This may need some explanation, why is this here? We wanted to be able to run PyPlanet on a separate machine as the dedicated is. But also access files from the dedicated for investigating maps, loading and writing maps and settings.

To be able to make this simple, and robust, we will implement several so called *storage drivers* that will work local or remote (currently only local).

Local Dedicated

If you run your dedicated server locally, you should use the following setting:

Listing 18: base.py

```
STORAGE = {
    'default': {
        'DRIVER': 'pyplanet.core.storage.drivers.local.LocalDriver',
        'OPTIONS': {},
    }
}
```

Listing 19: base.yaml

```
STORAGE:
    default:
    DRIVER: 'pyplanet.core.storage.drivers.local.LocalDriver'
```

Listing 20: base.json

```
"STORAGE": {
    "default": {
        "DRIVER": "pyplanet.core.storage.drivers.local.LocalDriver",
        "OPTIONS": {
        }
    }
}
```

2.8 Cache (base)

}

Note: This functionality is not (yet) implemented. Please don't define CACHE setting.

2.9 Self Upgrade (base)

New since 0.6.0 is the self-upgrader where the master admins can self upgrade the PyPlanet installation from within the game. You don't want this to be enabled on shared servers (hosting environments) as it may break your installation.

Listing 21: base.py

SELF_UPGRADE = True

Listing 22: base.yaml

SELF_UPGRADE: true

Listing 23: base.json

```
{
   "SELF_UPGRADE": true
}
```

Warning: Using the self-upgrade (//upgrade and `pyplanet upgrade`) is very experimental. The method can break your installation. We don't guarantee the working of the method.

We advice to use the manual PIP method of upgrading over the in-game upgrading process!

2.10 Songs (base)

Note: This setting only works in combination with the music_server app. Enable the app by adding the app in your apps.py (or apps.json/apps.yaml).

You can add URL's of the music to the SONGS list.

Listing 24: base.py

```
SONGS = {
  'default': [
    'http://urltoogg'
```

}

Listing 25: base.yaml

```
SONGS:
    default:
        - 'http://urltoogg'
```

Listing 26: base.json

```
{
    "SONGS": {
        "default": [
            "http://urltoogg"
        }
    }
}
```

2.11 Logging (base)

By default (from version 0.5.0) rotating logging is enabled by default but writing is disabled by default. The settings below can be adjusted to meet your requirements.

```
Listing 27: base.py
```

LOGGING_WRITE_LOGS = **True** LOGGING_ROTATE_LOGS = **True** LOGGING_DIRECTORY = 'logs'

Listing 28: base.yaml

LOGGING_WRITE_LOGS: true
LOGGING_ROTATE_LOGS: true
LOGGING_DIRECTORY: 'logs'

Listing 29: base.json

```
"LOGGING_WRITE_LOGS": true,
"LOGGING_ROTATE_LOGS": true,
"LOGGING_DIRECTORY": "logs"
```

2.12 Enabling apps (apps)

You can enable apps in the APPS setting. This is pretty simple and straight forward. The order doesn't make a difference when starting/loading PyPlanet.

Listing 30: apps.py

```
APPS = \{
  'default': [
    'pyplanet.apps.contrib.admin',
    'pyplanet.apps.contrib.jukebox',
    'pyplanet.apps.contrib.karma',
    'pyplanet.apps.contrib.local_records',
    'pyplanet.apps.contrib.dedimania',
    'pyplanet.apps.contrib.players',
    'pyplanet.apps.contrib.info',
    'pyplanet.apps.contrib.mx',
    'pyplanet.apps.contrib.transactions',
    # New since 0.4.0:
    'pyplanet.apps.contrib.sector_times',
    'pyplanet.apps.contrib.dynamic_points',
    # New since 0.5.0:
    'pyplanet.apps.contrib.clock',
    'pyplanet.apps.contrib.best_cps',
    'pyplanet.apps.contrib.voting',
    # New since 0.6.0:
    'pyplanet.apps.contrib.queue',
    'pyplanet.apps.contrib.ads',
    'pyplanet.apps.contrib.music_server',
    # New since 0.8.0:
    'pyplanet.apps.contrib.funcmd',
  ],
```

Listing 31: apps.yaml

apps:

- default:
 'pyplanet.apps.contrib.admin'
 - 'pyplanet.apps.contrib.jukebox'
 - 'pyplanet.apps.contrib.karma'
 - 'pyplanet.apps.contrib.local_records'

```
- 'pyplanet.apps.contrib.dedimania'
- 'pyplanet.apps.contrib.players'
- 'pyplanet.apps.contrib.info'
- 'pyplanet.apps.contrib.mx'
- 'pyplanet.apps.contrib.transactions'
# New since 0.4.0:
- 'pyplanet.apps.contrib.sector_times'
- 'pyplanet.apps.contrib.dynamic_points'
# New since 0.5.0:
- 'pyplanet.apps.contrib.clock'
- 'pyplanet.apps.contrib.best_cps'
- 'pyplanet.apps.contrib.voting'
# New since 0.6.0:
- 'pyplanet.apps.contrib.queue'
- 'pyplanet.apps.contrib.ads'
- 'pyplanet.apps.contrib.music_server'
# New since 0.8.0:
- 'pyplanet.apps.contrib.funcmd
```

Listing 32: apps.json

```
"APPS": {
   "default": [
      "pyplanet.apps.contrib.admin",
      "pyplanet.apps.contrib.jukebox",
      "pyplanet.apps.contrib.karma",
      "pyplanet.apps.contrib.local_records",
      "pyplanet.apps.contrib.dedimania",
      "pyplanet.apps.contrib.players",
      "pyplanet.apps.contrib.info",
      "pyplanet.apps.contrib.mx",
      "pyplanet.apps.contrib.transactions",
      "pyplanet.apps.contrib.live_rankings",
      "pyplanet.apps.contrib.sector_times",
      "pyplanet.apps.contrib.clock",
      "pyplanet.apps.contrib.best_cps",
      "pyplanet.apps.contrib.voting",
      "pyplanet.apps.contrib.queue",
      "pyplanet.apps.contrib.ads",
      "pyplanet.apps.contrib.music_server",
      "pyplanet.apps.contrib.funcmd"
   ]
  }
}
```

Note: When new contributed apps will come available, you have to manually enable it in your settings. Please take a

look at our Change Log for details on changes.

CHAPTER

THREE

STARTING PYPLANET

Contents

- Starting PyPlanet
 - Start and fork to PID file (Linux)
 - *Start/stop with Screen (Linux)*
 - Install SystemD Service (Linux)
 - Start standalone and in foreground (Linux and Windows)

After following the instructions on how to install and configure PyPlanet you are ready to start up the controller itself.

By default, PyPlanet will always run in the foreground. That's why we have several steps to make PyPlanet run in the background and as a service on your server. As a side-note we also have the screen method described. It's a matter of preference and support.

Hint: If you use an virtual environment, make sure it's activated. We will not show this in some instructions, but always activate before starting PyPlanet.

3.1 Start and fork to PID file (Linux)

This is available from PyPlanet 0.5.0. With this feature you can start PyPlanet and let it detach itself and write a so called PID file which contain the process ID of the detached process. This is only available on Linux systems.

3.1.1 1. Starting detached

Starting detached is as simple as it seems to be. Look at the starting command bellow and you will understand how to start PyPlanet detached.

./manage.py start --detach --pid-file=pyplanet.pid

This way you can create your own startup scripts. You can terminate PyPlanet by using the following command:

```
kill -SIGTERM `cat pyplanet.pid`
```

3.2 Start/stop with Screen (Linux)

Screen is a feature on Linux distributions that makes it possible to start a virtual terminal window, and keep the terminal open in the background for as long as required. You can watch or control the screen from multiple SSH sessions, making it ideal for platforms that require multiuser access to the servers while not require the root privileges required for the services.

3.2.1 1. Installation of screen

To use Screen for PyPlanet you have to install it for your OS.

Debian / Ubuntu::

sudo apt-get install screen

Fedora / RHEL:

sudo yum install screen

3.2.2 2. Start a new screen

You can start a new screen session with this command. Remember that you only have to do this once for starting a new session. After executing this command you will create and directly attach to this screen instance.

screen -S name-of-screen

3.2.3 3. Open a screen

If you have followed step 2, please skip this step, this step is meant for so called 'reattaching' to the screen.

To list the screens on this user account use: screen -ls.

To reattach to a deattached screen, use: screen -r name-of-screen. If you can't attach, you might have another session attached or need to use the numeric screen id's from the list command.

To reattach to an already attached screen, use: screen -x name-of-screen. Again, if this fails, try the numeric id from the list command.

From now you are in the virtual terminal session, when you accidentally disconnect your SSH tunnel, the process inside the screen will still be active!

3.2.4 4. Start PyPlanet

Make sure you activated your virtual environment first.

Head to your projects folder where the file manage.py is located in your terminal and execute the following command:

./manage.py start

This will start your PyPlanet project environment(s).

3.2.5 5. Leaving the screen

To leave the screen the right way (deattach) you have to do the following keyboard combination:

 $\tt CTRL+A$ then release, and press $\tt D.$

If you want to exit and destroy the screen, just cancel all programs inside, and type logout or use CTRL+D.

3.3 Install SystemD Service (Linux)

SystemD is a pretty new init system that is included in the newest distributions. For example, Ubuntu 16.04 and higher, Debian 8 and higher make use of SystemD. SystemD will replace the old sysvinit system and make it easy to start/stop and automatically restart services (including during the OS boot)

Warning: This method is slightly harder, and require you to have root rights al the time (even to (re)start).

This also requires you to use PyEnv.

3.3.1 1. Installing the service

Head towards your systemd configuration folder by executing the following command(s):

Debian / Ubuntu / Fedora / RHEL / Most other Linux distros::

cd /etc/systemd/system

3.3.2 2. Determinate paths

First of all, we have to know the following paths:

- 1. Full path to the PyPlanet executable.
- 2. Full path to the project root.
- 3. The user and group you want to run PyPlanet under.
- 4. Your service name. (in our examples pyplanet.service and pyplanet)

2.1. Full PyPlanet path

You can check the full path to the pyplanet cli interface by executing this: whereis pyplanet. The outcome is the path, in our example it's /home/toffe/.pyenv/shims/pyplanet.

2.2. Full project path

Where is the root of the PyPlanet project located, this is the folder where the settings folder and the manage.py file exist. In our example it's /path/to/your/pyplanet/project.

2.3. Running user and group

It's important to not run as root! That's why you want to use a secondary user on your system.

Find out the current user and group name with the following command: echo id (don't execute with sudo!).

This will output something like this:

```
uid=1000(toffe) gid=1000(toffe) groups=1000(toffe),4(adm),24(cdrom),27(sudo),30(dip),

↔46(plugdev),113(lpadmin),128(sambashare),133(wireshark),140(kvm),141(libvirtd),

↔998(bumblebee),999(docker)
```

We only need two items in there, and its the value inside of the brackets of the first item (uid=x), in our case toffe which is the user.

And the second value is the group, just after the gid=x, and inside the brackets, in our case also toffe.

3.3.3 3. Create the service definition file

After going to the right location you have to create a new file called pyplanet.service. You can rename it as you want!

```
sudo nano pyplanet.service
# Or use your os editor, like vim or pico. Make sure you are still in the folder from_
→ step 1!
```

After opening the editor, paste the contents bellow and change the contents according the steps above.

```
[Unit]
After=syslog.target network.target
[Service]
WorkingDirectory=/path/to/your/pyplanet/project
Environment="PYTHONPATH=/path/to/your/pyplanet/project"
ExecStart=/home/toffe/.pyenv/shims/pyplanet start --settings=settings
SyslogIdentifier=pyplanet
Restart=always
StandardOutput=syslog
StandardError=syslog
User=toffe
Group=toffe
[Install]
WantedBy=multi-user.target
```

After changing the contents, save the file and continue to the next step.

3.3.4 4. Reload systemd

After installing the new service file you have to let systemd know that you changed something. Do this with the following command:

sudo systemctl daemon-reload

3.3.5 5. Starting/stopping PyPlanet

From now you can start, stop and restart your controller with the following commands: (the pyplanet name is your service file name).

```
systemctl start pyplanet
systemctl stop pyplanet
systemctl restart pyplanet
```

To view the logs of the PyPlanet instance, type one of this commands:

```
journalctl --unit pyplanet.service -xe
journalctl --unit pyplanet.service -f
```

3.3.6 6. Starting at boot

Activate the service to have it started when your machine starts.

```
systemctl enable pyplanet
```

3.4 Start standalone and in foreground (Linux and Windows)

Warning: When you are using SSH to remotely access the server running PyPlanet, this starting option should only be used while testing your server. The moment you close the SSH terminal window, your PyPlanet instance will shutdown (crash). Use one of the methods above, if you want to run PyPlanet without having the terminal window open at all times.

3.4.1 1. Go to your project folder

Make sure you change directory to your project root (contains the manage.py file).

```
cd /my/project/location
```

3.4.2 2. Activate virtual environment

Make sure you activated your virtual environment.

```
# Linux / Mac OS
pyenv activate pyplanet
# Windows
env\Scripts\activate.bat
```

Tip: Don't know how to setup the environment exactly? Head to Windows or Linux guides.

3.4.3 3. Start PyPlanet

```
# Linux:
./manage.py start
# Windows
python manage.py start
```

This will start your PyPlanet setup.

UPGRADING PYPLANET

Upgrading an existing installation isn't difficult at all. The only thing you really need to be careful about is the breaking changes.

Before upgrading, please check your existing version, and check the Change Log Document.

Since 0.6.0 you have two methods of upgrading. The in-game method and the manual PIP method. We strongly advice you to use the manual PIP method because the in-game upgrade can be unstable with big releases!

Note: We assume you installed PyPlanet with PyPi and initiated your project folder with init_project. If you installed directly from Git, this document may not be suited for you.

Warning: When using the executable method (downloaded from the GitHub releases page) you will have to redownload and replace the binary file instead of these steps! (Executable currently not released anymore).

4.1 In-game upgrade method

To use this method your current version needs to be 0.6.0 or higher. You can use the following command to execute the upgrade. You can also select a specific version (for example beta or rc) with the command.

```
//upgrade
-- or --
//upgrade 0.6.0-rc1
```

PyPlanet will reboot when the installation is complete. You might want to edit the apps.py to activate the new apps. On the *configuration page* you can always find the latest apps entries.

Warning: This method can be unstable. It's hard to fully adjust to your installation method and environment. We recommend making a backup of your installation, or have the knowledge of restoring or recreating the virtualenv or installation!

4.2 Manual PIP method

4.2.1 1. Check requirements.txt

In your project root you will find a file called requirements.txt. This file is the input of the pip manager in the next commands. So it needs to be well maintained.

By default you will see something like this:

```
pyplanet>=0.0.1,<1.0.0
```

This will tell pip to install a PyPlanet version above 0.0.1, but under 1.0.0. This way you will prevent sudden breaking changes that may occur in big new releases, or breaking changes that were introduced to a major Maniaplanet update.

If you want to upgrade to a newer major version, for example 1.2.0 to 2.0.0. you have to change these numbers here. If not, continue to the next step

4.2.2 2. Activate env

If you use virtualenv or pyenv it's now time to activate your virtual environment. Do so with the commands.

```
# Linux
source env/bin/activate
# PyEnv
pyenv activate pyplanet
# Windows
env\Scripts\Activate.bat
```

4.2.3 3. Upgrade PyPlanet core

Now you can run the pip command that will upgrade your installation.

```
pip install -r requirements.txt --upgrade
```

Warning: You may find errors during installation, make sure you have openssl, gcc, python development installed on your os! See the installation manual on how to install this.

4.2.4 4. Upgrade settings

See the changelog for new or updated settings and apply the changes now.

4.2.5 5. Upgrade apps setting

It can be possible that we introduced new apps in the update. You will find this in the changelog, and all newest apps will always be provided in the documentation.

On the configuration page you will always find the latest apps settings entries.

4.2.6 6. Start PyPlanet

At the next start it will apply any database migrations automatically.

MIGRATING FROM OLD CONTROLLER

5.1 Migrating from Xaseco2

We provide a basic convert procedure to convert your database from XAseco2 to PyPlanet. You will keep these data:

- Player basic information.
- Driven times by players.
- Map basic information.
- Local records. (records table).
- Karma.

As we don't have anything yet that can hold statistics except the times table (rs_times), we cannot convert these unfortunately. We will soon have a store for player stats, like donations, total played time, etc.

Command to convert, change the parameters to meet your needs:

```
python manage.py db_convert --pool default --source-format xaseco2 --source-db-

→username root --source-db-name xaseco2
```

5.2 Migrating from UAseco

We provide a basic convert procedure to convert your database from UAseco to PyPlanet. You will keep these data:

- Player basic information.
- Driven times by players.
- Map basic information.
- Local records. (uaseco_records table).
- Karma.

As we don't have anything yet that can hold statistics except the times table (uaseco_times), we cannot convert these unfortunately. We will soon have a store for player stats, like donations, total played time, etc.

Command to convert, change the parameters to meet your needs:

```
python manage.py db_convert --pool default --source-format uaseco --source-db-

--source-db-name uaseco
```

Warning: The UAseco converter is new since version 0.4.4.

Note: For additional arguments, see python manage.py db_convert -help

5.3 Migrating from eXpansion

We provide a basic convert procedure to convert your database from eXpansion to PyPlanet. You will keep these data:

- Player basic information.
- Map basic information.
- · Local records.
- Karma.

As we don't have anything yet that can hold statistics and the architecture of those statistics is very different in eXpansion, we cannot convert these unfortunately. We will soon have a store for player stats, like donations, total played time, etc.

Command to convert, change the parameters to meet your needs:

```
python manage.py db_convert --pool default --source-format expansion --source-db-

→username root --source-db-name expansion
```

Warning: The eXpansion converter is new since version 0.5.0. This has not yet been fully tested with several installations. **Make sure your source is using utf8 or utf8mb4_unicode collate**.

Note: For additional arguments, see python manage.py db_convert -help

5.4 Migrating from ManiaControl

We provide a basic convert procedure to convert your database from ManiaControl to PyPlanet. You will keep these data:

- Player basic information.
- Map basic information.
- Local records. (uaseco_records table).
- Karma.

As we don't have anything yet that can hold statistics, we cannot convert these unfortunately. We will soon have a store for player stats, like donations, total played time, etc.

Command to convert, change the parameters to meet your needs:

```
python manage.py db_convert --pool default --source-format maniacontrol --source-db-

--source-db-name maniacontrol
```

Warning: The ManiaControl converter is new since version 0.4.5

Note: For additional arguments, see python manage.py db_convert -help

HOW TO'S AND TROUBLESHOOTING

6.1 Correct Database Collation (MySQL)

Because of the Emoji and other symbols used in MP4 and later you are required to have the utf8mb4_unicode_ci collation for databases, tables and columns in MySQL.

If you didn't set it right at the first start you will get a message when starting the controller. To correct this you can execute the following query. You have to change one part with the database name:

In this code-snippet, *pyplanet* is the database name. Make sure you change it to your database name.

The results you will get are queries that you need to execute one by one. Please make sure you create a backup before executing the queries.

6.2 MySQL Complaining about large indexes (1000 bytes)

Because we use utf8mb4_unicode_ci characters can take more bytes and will reach the limits of the MySQL database engine.

For PyPlanet it's required to have your database storage engine set to InnoDB! It's currently an issue that we can't provide the storage engine when creating tables. This makes it kinda frustrating and the workaround for now is to set your MySQL Servers default storage engine to InnoDB. To do this, find your my.ini in your MySQL installation, in most cases this is located in the installation directory on Windows, or somewhere in /etc/mysql or the file /etc/my.ini on Linux systems.

Please find the following text in the my.ini file default-storage-engine. When you can find the line, change it so it looks like the snippet given bellow. If you can't find the entry in the file, add it to the [mysqld] section, and make sure it looks like the snippet bellow.

default-storage-engine=InnoDB

Warning: We are looking for a better way to solve this issue, but we are limited to the Peewee library for creating the tables.

SEVEN

ADMIN

7.1 Information

Name: pyplanet.apps.contrib.admin Depends on: core.maniaplanet Game: Trackmania, Trackmania Next, ShootMania

7.2 Features

This app includes the main admin features PyPlanet has to offer. It's features can be seperated in to these three areas:

- Maps: skip, restart
- Players: mute, kick, ban
- Server: set server/spectator password

7.3 Commands

7.3.1 PyPlanet

Reboot PyPlanet Pool Process

Command: //reboot

Parameters: None.

Functionality: Reboot pyplanet pool process.

Required permission: admin:reboot, requires admin level 3.

Toggle the admin toolbar personally

Command: //toolbar Parameters: None. Functionality: Toggle the visibility of the admin toolbar personally. Required permission: at least admin level 1.

7.3.2 Maps

Skip map

Command: //next///skip Parameters: None. Functionality: Skips to the next map. Required permission: admin:next, requires admin level 1.

Restart map

Command: //restart///res///rs Parameters: None. Functionality: Restarts the current map. Required permission: admin:restart, requires admin level 1.

Replay map

Command: //replay Parameters: None. Functionality: Queue the current map to be replayed Required permission: admin:replay, requires admin level 1.

Add Local map

Command: //add local Parameters: • Local file name or path. Functionality: Add map from local server disk.

Required permission: admin:add_local, requires admin level 2.

Open Map browser

Command: //localmaps Parameters: None. Functionality: Opens a browser which can be used to add local maps to the server. Required permission: admin:localmaps, requires admin level 3.

Write Map list

Command: //writemaplist///wml

Parameters:

• Optional match settings file. Will use the file from your settings if not provided! **Functionality:** Write maplist to match settings file.

Required permission: admin:write_map_list, requires admin level 2.

Read Map list

Command: //readmaplist///rml

Parameters:

• Match settings file.

Functionality: Read maplist from the match settings file.

Required permission: admin:read_map_list, requires admin level 2.

Shuffle Map list

Command: //shuffle

Parameters:

Functionality: Shuffle and reload map list from disk!
Required permission: admin:shuffle, requires admin level 2.

Remove Map

Command: //remove

Parameters:

- Map number given, the ID column from database. If not given, the current map will be removed!
- **Functionality:** Remove map from loadedd map list. (Doesn't write the maplist to disk!). This command doesn't remove the actual map file!

Required permission: admin:remove_map, requires admin level 2.

Erase Map

Command: //erase

Parameters:

- Map number given, the ID column from database. If not given, the current map will be removed!
- **Functionality:** Remove map from loadedd map list. (Doesn't write the maplist to disk!). Also removes the map file from the disk!

Required permission: admin:remove_map, requires admin level 2.

Extend TA limit

Command: //extend

Parameters:

• Time in seconds to extend the timer with, ignore this parameter to double the time. **Functionality:** Extend the TA limit temporary with given seconds or double the current TA limit. **Required permission:** admin:extend, requires admin level 1.

7.3.3 Players

Force player to spec

Command: //forcespec

Parameters:

• Player login.

Functionality: Force player into spectator.

Required permission: admin:force_spec, requires admin level 1.

Force player to player

Command: //forceplayer

Parameters:

• Player login.

Functionality: Force player into player slot.

Required permission: admin:force_player, requires admin level 1.

Force player to team

Command: //forceteam

Parameters:

- Player login.
- Team identifier (0/blue or 1/red)

Functionality: Force player into a specific team.

Required permission: admin:force_team, requires admin level 1.

Switch player to team

Command: //switchteam

Parameters:

• Player login.

Functionality: Switches the player into the other team.

Required permission: admin:switch_team, requires admin level 1.

Command: //warn///warning

Parameters:

• Player login.

Functionality: Displays a warning message in chat for the player

Required permission: admin:warn, requires admin level 1.

Mute player

Command: //mute///ignore

Parameters:

• Player login.

Functionality: Mutes the player, messages won't appear in server chat.

Required permission: admin:ignore, requires admin level 1.

Unmute player

Command: //unmute///unignore

Parameters:

• Player login.

Functionality: Unmutes the player, messages will appear in server chat again.

Required permission: admin: unignore, requires admin level 1.

Kick player

Command: //kick

Parameters:

• Player login.

Functionality: Kicks the player from the server.

Required permission: admin:kick, requires admin level 1.

Ban player

Command: //ban

Parameters:

• Player login.

Functionality: Bans the player from the server.

Required permission: admin:ban, requires admin level 2.

Unban player

Command: //unban

Parameters:

• Player login.

Functionality: Unbans the player from the server.

Required permission: admin: unban, requires admin level 2.

Change user admin level

Command: //level

Parameters:

- Player login.
- (Optional) Level: 0 = player, 1 = operator, 2 = admin, 3 = master admin. Leave empty to remove level (0).

Functionality: Changes the admin permission level of the player.

Required permission: admin:manage_admins, requires admin level 2.

7.3.4 Game Flow

Force round to end

Command: //endround Parameters: None Functionality: Force the trackmania round to an end. Required permission: admin:end_round, requires admin level 2.

Force WarmUp round to end

Command: //endwuround Parameters: None Functionality: Force the trackmania WarmUp round to an end. Required permission: admin:end_round, requires admin level 2.

Force WarmUp to an end

Command: //endwu Parameters: None Functionality: Force the whole WarmUp to an end. Required permission: admin:end_round, requires admin level 2.

Set rounds points (Points repartition)

Command: //pointsrepartition///pointsrep

Parameters:

• Points per place, top to bottom, separated with either spaces or commas. **Functionality:** Set the rounds points (points per player and place it ends in an round). **Required permission:** admin:points_repartition, requires admin level 2.

Write Blacklist

Command: //writeblacklist///wbl

Parameters:

• Optional blacklist file. Will use the file from your settings if not provided! **Functionality:** Write blacklist to file.

Required permission: admin:write_blacklist, requires admin level 3.

Read Blacklist

Command: //readblacklist///rbl

Parameters:

• Blacklist file (optional).

Functionality: Read blacklist from the file given or the one in the settings file. **Required permission:** admin:read_blacklist, requires admin level 3.

Add Guest

Command: //addguest

Parameters:

• Player login.

Functionality: Add guest to guestlist

Required permission: admin:addguest, requires admin level 3.

Remove Guest

Command: //removeguest

Parameters:

• Player login.

Functionality: Remove guest from guestlist

Required permission: admin:removeguest, requires admin level 3.

Write Guestlist

Command: //writeguestlist///wgl

Parameters:

• Optional guestlist file. Will use the file from your settings if not provided! **Functionality:** Write guestlist to file.

Required permission: admin:write_guestlist, requires admin level 3.

Read Guestlist

Command: //readguestlist///rgl

Parameters:

• Guestlist file (optional).

Functionality: Read guestlist from the file given or the one in the settings file.

Required permission: admin:read_guestlist, requires admin level 3.

7.3.5 Server

Set server name

Command: //servername

Parameters:

• Server name.

Functionality: Changes the server name.

Required permission: admin:servername, requires admin level 2.

Set game mode

Command: //mode

Parameters:

• Game mode 'ta', 'laps', 'rounds', 'cup' or any script name (e.g. 'Rounds.Script.txt')

Functionality: Changes the server game mode script.

Required permission: admin:mode, requires admin level 2.

Get/set game mode settings

Command: //modesettings

Parameters: None, or: * Setting name * New setting value

Functionality: Displays a list of current mode settings (no parameters) or changes a setting according with the given parameters.

Required permission: admin:mode, requires admin level 2.

Set server password

Command: //setpassword///srvpass

Parameters:

• Server password (none or empty for no password).

Functionality: Changes the server password.

Required permission: admin:password, requires admin level 2.

Set server password

Command: //setspecpassword///spectpass

Parameters:

• Spectator password (none or empty for no password).

Functionality: Changes the spectator password.

Required permission: admin:password, requires admin level 2.

Cancel CallVote

Command: //cancelcallvote///cancelcall

Parameters: None

Functionality: Cancel a current started call vote.

Required permission: admin:callvoting, requires admin level 1.

7.4 Signal handlers

None.

EIGHT

ADVERTISEMENTS

8.1 Information

Name: pyplanet.apps.contrib.ads

Depends on:

Game: All

8.2 Features

•

This app provides buttons, banners and other advertisements assets. For example it shows a Discord logo or a PayPal button. The app has the following features: - Show Discord join button. - Show how many users online in Discord. - Show PayPal donate button. - Random messages at specific times.

Setup Discord:

- 1. Get your discord join link and make sure it does not expire.
- 2. Get your discord server ID. (you might need to enable developer settings)
- 3. Enable the widget of your discord server in the server settings.
- 4. Start PyPlanet with this app enabled.
- 5. Type //settings and edit two discord related fields (join URL and ID)

Setup PayPal:

- 1. Create the PayPal donation link for you server account
- 2. Start PyPlanet with this app enabled.
- 3. Type //settings and fill the PayPal related field (Donation URL)

Random Message:

- 1. Enter the random messages by editing //settings (find the random messages entry). Every line represents one message, you can use any formatting in the messages!
- 2. Optionally edit the random messages interval

8.3 Commands

8.3.1 Display Discord Server Info

Command: /discord Parameters: None. Functionality: Displays the number of users and bots on the server. Required permission: None.

8.3.2 Display PayPal Link

Command: /paypal Parameters: None. Functionality: Display the PayPal link in chat. Required permission: None.

8.4 Signal handlers

8.4.1 Player connect

Signal pyplanet.apps.core.maniaplanet.callbacks.player.player_connect Functionality:

Displaying widgets

NINE

BEST CPS

9.1 Information

Name: pyplanet.apps.contrib.best_cps

Depends on: core.maniaplanet

Game: Trackmania

Mode: TimeAttack

9.2 Features

This app shows the best driven time at each CP.

- Quick display on the top of the UI for the first 18 CPs (3 rows)
- Click on header to open up list view for all CPs

9.3 Installation

Just add this line to your apps.py file:

```
APPS = {
  'default': [
    '...',
    'pyplanet.apps.contrib.best_cps', # Add this line.
    '...',
]
}
```

9.4 Commands

9.5 Signal handlers

9.5.1 Map begin

Signal: pyplanet.apps.core.maniaplanet.callbacks.map.map_begin Functionality: Removes CP times from last round.

9.5.2 Player waypoint

Signal: pyplanet.apps.core.trackmania.callbacks.waypoint Functionality: Process and update widget.

9.5.3 Player connect

Signal: pyplanet.apps.core.maniaplanet.callbacks.player.player_connect Functionality: Display widget.

9.5.4 Map End

Signal: pyplanet.apps.core.maniaplanet.callbacks.map.map_start__end
Functionality: Update the widget (for map restarts)

TEN

CLOCK

10.1 Information

Name: pyplanet.apps.contrib.clock Depends on: core.maniaplanet Game: Trackmania, Trackmania Next, Shootmania

10.2 Features

This app shows a digital clock displaying the current time on the UI. This widget is using ManiaScript.

10.3 Signal handlers

10.3.1 Map begin

Signal: pyplanet.apps.core.maniaplanet.callbacks.map.map_begin Functionality: Displays the clock.

10.3.2 Player connect

Signal: pyplanet.apps.core.maniaplanet.callbacks.player.player_connect
Functionality: Displays the clock widget for the connecting player.

ELEVEN

DEDIMANIA RECORDS

11.1 Information

Name: pyplanet.apps.contrib.dedimania

Depends on: core.maniaplanet

Game: Trackmania

Mode: TimeAttack + Rounds

11.2 Features

This app enables players to have their map records stored at Dedimania.net. Displays widget + list for records. **Setup:**

- 1. Make sure you generate a Dedimania Code for your server.
- 2. Start PyPlanet with this app enabled.
- 3. Type //settings and edit the two settings for dedimania, paste the code in the code entry.
- 4. Save and restart PyPlanet.

11.3 Commands

11.3.1 Compare checkpoints

Command: /dedicps [record nr to compare with]

Parameters:

- Optional record number to compare with, will compare with record nr 1 if none is given.
- **Functionality:** Displays a list with checkpoint times of the record and your dedimania record showing the exact differences per checkpoint.

Required permission: None.

11.4 Signal handlers

11.4.1 Map begin

Signal: pyplanet.apps.core.maniaplanet.callbacks.map.map_begin Functionality: Retrieves records for the new map and updates the widget.

11.4.2 Map start

Signal: pyplanet.apps.core.maniaplanet.callbacks.map.map_start **Functionality:** Used to handle map restarts with saving of dedimania records.

11.4.3 Map end

Signal: pyplanet.apps.core.maniaplanet.callbacks.map.map_end Functionality: Used to save dedimania records.

11.4.4 Player connect

Signal: pyplanet.apps.core.maniaplanet.callbacks.player.player_connect
Functionality: Displaying widget + sending dedimania request.

11.4.5 Player disconnect

Signal: pyplanet.apps.core.maniaplanet.callbacks.player.player_connect
Functionality: Sending dedimania request.

11.4.6 Player finish

Signal: pyplanet.apps.core.trackmania.finish Functionality: Registers new records.

TWELVE

DYNAMIC POINTS

12.1 Information

Name: pyplanet.apps.contrib.dynamic_points
Depends on: core.maniaplanet
Game: Shootmania

12.2 Features

This app enables the dynamic points limit in Shootmania Royal. Setup with the //settings command!

12.3 Signal handlers

12.3.1 Map begin

Signal: pyplanet.apps.core.maniaplanet.callbacks.map.map_begin
Functionality: Apply the new limit if settings allow us to do.

12.3.2 Player connect

Signal: pyplanet.apps.core.maniaplanet.callbacks.player.player_connect
Functionality: Adjust the limit

12.3.3 Player disconnect

Signal: pyplanet.apps.core.maniaplanet.callbacks.player.player_disconnect
Functionality: Adjust the limit

12.3.4 Player info change

Signal: pyplanet.apps.core.maniaplanet.callbacks.player.player_info_changed
Functionality: Adjust the limit

THIRTEEN

DYNATIME

13.1 Information

Name: pyplanet.apps.contrib.dynatime Depends on: core.maniaplanet Game: TrackMania

13.2 Features

Dynamically set time limit for each map based on the map's bronze time.

13.3 Commands

None.

13.4 Signal handlers

13.4.1 Map begin

Signal: pyplanet.apps.core.maniaplanet.callbacks.map.map_begin
Functionality: Updates time limit and announces change to the players.

FOURTEEN

JUKEBOX

14.1 Information

Name: pyplanet.apps.contrib.jukebox Depends on: core.maniaplanet Game: Trackmania, Trackmania Next, Shootmania

14.2 Features

This app enables players to schedule maps from the maplist to be played next.

14.3 Commands

14.3.1 Display maplist

Command: /list

Parameters: None or search string.

Functionality: Displays a list of maps currently on the server. First parameter added to command will search the list accordingly.

Required permission: None.

14.3.2 Display jukebox list

Command: /jukebox list//jukebox display Parameters: None. Functionality: Displays a list of maps currently in the jukebox. Required permission: None.

14.3.3 Drop jukeboxed map

Command: /jukebox drop Parameters: None. Functionality: Drops the last (if any) map juked by the player from the jukebox. Required permission: None.

14.3.4 Clear jukebox

Command: /admin clearjukebox//admin cjb//jukebox clear Parameters: None. Functionality: Clears the current jukebox list. Required permission: jukebox:clear, requires admin level 1.

14.4 Signal handlers

14.4.1 Podium start

Signal: pyplanet.apps.core.maniaplanet.callbacks.flow.podium_start Functionality: Sets the next map to be the first one in the jukebox.

FIFTEEN

KARMA

15.1 Information

Name: pyplanet.apps.contrib.karma Depends on: core.maniaplanet Game: Trackmania, Trackmania Next, Shootmania

15.2 Features

This app enables players to vote on maps and provides a karma widget.

15.3 Commands

15.3.1 Display votes

Command: /whokarma Parameters: None. Functionality: Displays a list of votes cast on the current map. Required permission: None.

15.4 Signal handlers

15.4.1 Map begin

Signal: pyplanet.apps.core.maniaplanet.callbacks.map.map_begin **Functionality:** Retrieves votes for the new map and updates the karma widget.

15.4.2 Player chat

Signal: pyplanet.apps.core.maniaplanet.callbacks.player.player_chat
Functionality: Handles chat-based voting (++ or --).

15.4.3 Player connect

Signal: pyplanet.apps.core.maniaplanet.callbacks.player.player_connect
Functionality: Displays the karma widget for the connecting player.

SIXTEEN

LIVE RANKINGS

16.1 Information

Name: pyplanet.apps.contrib.live_rankings

Depends on: core.maniaplanet

Game: Trackmania

16.2 Features

This app enables the live rankings widget for the game modes:

- Laps (Live cp statistics).
- Rounds (Match sum of points).
- TimeAttack (Top times of players).
- Cup & Team (Points gathered).

16.3 Installation

Just add this line to your apps.py file:

```
APPS = {
    'default': [
        '...',
        'pyplanet.apps.contrib.live_rankings', # Add this line.
        '...',
    ]
}
```

16.4 Commands

16.5 Signal handlers

16.5.1 Map begin

Signal: pyplanet.apps.core.maniaplanet.callbacks.map.map_start Functionality: Clears rankings and widget

16.5.2 Player finish

Signal: pyplanet.apps.core.trackmania.callbacks.finish Functionality: Process and update widget.

16.5.3 Player waypoint

Signal: pyplanet.apps.core.trackmania.callbacks.waypoint Functionality: Process and update widget.

16.5.4 Player give up

Signal: pyplanet.apps.core.trackmania.callbacks.give_up Functionality: Set the time to DNF in specific modes.

16.5.5 Player connect

Signal: pyplanet.apps.core.maniaplanet.callbacks.player.player_connect
Functionality: Display widget.

16.5.6 Scores

Signal: pyplanet.apps.core.trackmania.callbacks.scores Functionality: Update the widget with the driven scores.

SEVENTEEN

LOCAL RECORDS

17.1 Information

Name: pyplanet.apps.contrib.local_records Depends on: core.maniaplanet Game: Trackmania, Trackmania Next

17.2 Features

This app enables players to have their map records stored and displays the records in a widget.

17.3 Commands

17.3.1 Display local records

Command: /records Parameters: None. Functionality: Displays a list of local records on the current map. Required permission: None.

17.3.2 Compare checkpoints

Command: /localcps [record nr to compare with]

Parameters:

- Optional record number to compare with, will compare with record nr 1 if none is given.
- **Functionality:** Displays a list with checkpoint times of the record and your local record showing the exact differences per checkpoint.

Required permission: None.

17.4 Signal handlers

17.4.1 Map begin

Signal: pyplanet.apps.core.maniaplanet.callbacks.map.map_begin Functionality: Retrieves records for the new map and updates the widget.

17.4.2 Player connect

Signal: pyplanet.apps.core.maniaplanet.callbacks.player.player_connect
Functionality: Displays the records widget for the connecting player.

17.4.3 Player finish

Signal: pyplanet.apps.core.trackmania.finish Functionality: Registers new records.

EIGHTEEN

MAP INFO

18.1 Information

Name: pyplanet.apps.contrib.mapinfo Depends on: core.maniaplanet Game: Trackmania, Trackmania Next, Shootmania

18.2 Features

Displays basic map information in widget.

18.3 Commands

None.

18.4 Signal handlers

18.4.1 Map begin

Signal: pyplanet.apps.core.maniaplanet.callbacks.map.map_begin Functionality: Updates widget with new map information.

18.4.2 Player connect

Signal: pyplanet.apps.core.maniaplanet.callbacks.player.player_connect
Functionality: Displays the map info widget for the connecting player.

NINETEEN

MUSIC SERVER

19.1 Information

Name: pyplanet.apps.contrib.music_server

Depends on:

٠

Game: All

19.2 Features

This app provides the ability to play your own music for all the players in the server.

Setup:

Add URLs to the music files you want to play your settings module (base.py) or directory (base.json / base.yaml) in the SONGS = [] section. The files must be in the .ogg format for maniaplanet to be able to play them.

19.3 Commands

19.3.1 Display music list

Command: /songlist or /musiclist

Parameters: None.

Functionality: Displays the list of all available songs. Click songs to put them into the playlist.

Required permission: None.

19.3.2 Display Playlist

Command: /playlist

Parameters: None.

Functionality: Display the playlist. Click songs to drop them from the playlist. Users can only drop the songs the juked themselves.

Required permission: None.

19.3.3 Current Song

Command: /song Parameters: None. Functionality: Prints the Title and Artist of the song currently playing to the chat. Required permission: None.

19.3.4 Play Song

Command: //play Parameters: songname URL to music file to be played next. Functionality: Puts the song into the songlist. It will be gone from it on next restart of PyPlanet. Required permission: requires admin level 1

19.4 Signal handlers

19.4.1 Map End

Signal pyplanet.apps.core.maniaplanet.callbacks.map.map_end Functionality:

Queue the next song.

TWENTY

MANIAEXCHANGE / TRACKMANIAEXCHANGE

20.1 Information

Name: pyplanet.apps.contrib.mx Depends on: core.maniaplanet Game: Trackmania / Trackmania Next / Shootmania

20.2 Features

Adding maps from ManiaExchange or TrackmaniaExchange (depending on the game). The prefix of the commands can be either mx or tmx depending on your game. For Maniaplanet games it will be mx.

20.3 Commands

20.3.1 Add map(s) from MX/TMX

Command: //add mx or //mx add or //tmx add

Parameters:

•

• ManiaExchange/TrackmaniaExchange ID(s). One or more with space between it.

Functionality: Adding maps from ManiaExchange/TrackmaniaExchange to the server.

Required permission: mx:add_remote, requires admin level 3.

20.3.2 Search maps on MX/TMX

Command: //mx search or //tmx search **Parameters:**

Functionality: Search/browse for maps on MX/TMX.
Required permission: mx:add_remote, requires admin level 3.

20.3.3 Add mappack from MX/TMX

Command: //mxpack add or //tmxpack add

Parameters:

• ManiaExchange/TrackmaniaExchange Pack ID.

Functionality: Adding maps form a specific mappack on ManiaExchange/TrackmaniaExchange to the server. **Required permission:** mx:add_remote, requires admin level 3.

20.3.4 Search mappacks on MX/TMX

Command: //mxpack search or //tmxpack search
Parameters:

Functionality: Search/browse for mappacks on MX/TMX. Required permission: mx:add_remote, requires admin level 3.

20.3.5 Check maplist for updates

Command: //mx status or //tmx status Parameters:

Functionality: Check for updated maps on MX/TMX.
Required permission: mx:add_remote, requires admin level 3.

20.3.6 Get current map info

Command: /mx info or /tmx info **Parameters:**

•

•

Functionality: Get information about the current map from the MX/TMX database. **Required permission:**

TWENTYONE

PLAYERS

21.1 Information

Name: pyplanet.apps.contrib.players Depends on: core.maniaplanet Game: Trackmania, Trackmania Next, Shootmania

21.2 Features

This app provides the playerlist UI.

21.3 Commands

21.3.1 Display playerlist

Command: /players Parameters: None. Functionality: Displays a list of players currently on the server. Required permission: None.

21.3.2 Show last online date of player

Command: /laston//lastseen

Parameters:

• Login of the player.

Functionality: Display the last date and time the user has been seen on the server.

Required permission: None.

21.4 Signal handlers

None.

TWENTYTWO

WAITING QUEUE

22.1 Information

Name: pyplanet.apps.contrib.queue

Depends on: core.maniaplanet

Game: Trackmania or Shootmania

Mode: Any

22.2 Features

This app enables the waiting queue for crowded servers. Players should use the waiting queue on full servers and will be in a queue where the waiting is fair for all players.

Warning: This app is new in 0.6.0 and is still in BETA. Unexpected behaviour can be expected, please post any issues to our GitHub project.

22.3 Commands

22.3.1 Show queue list

Command: /queue

•

Parameters:

Functionality: Get the list of the current queue. **Required permission:**

22.3.2 Clear queue

Command: //queue clear

Parameters:

Functionality: Clear the queue (unqueue all spectators).

Required permission:

• queue:manage_queue (level 2 by default)

22.3.3 Shuffle queue

Command: //queue shuffle

Parameters:

Functionality: Shuffle the queue (randomly) Required permission:

• queue:manage_queue (level 2 by default)

22.4 Signal handlers

22.4.1 Player Info Change

Signal: pyplanet.apps.core.maniaplanet.callbacks.player.player_info_changed
Functionality: Used to force the release of the player slot when going to spectator

22.4.2 Player enters player slot

Signal: pyplanet.apps.core.maniaplanet.callbacks.player.player_enter_player_slot
Functionality: Update all views

22.4.3 Player enters spectator slot

Signal: pyplanet.apps.core.maniaplanet.callbacks.player.player_enter_spectator_slot
Functionality: Update all views

22.4.4 Player connect

Signal: pyplanet.apps.core.maniaplanet.callbacks.player.player_connect
Functionality: When server is full or queue is filled, force to spectator and show message in the chat.

22.4.5 Player disconnect

Signal: pyplanet.apps.core.maniaplanet.callbacks.player.player_connect Functionality: Remove player from queue if in, clear the data.

TWENTYTHREE

SECTOR TIMES

23.1 Information

Name: pyplanet.apps.contrib.sector_times

Depends on: core.maniaplanet

Game: Trackmania

23.2 Features

This app enables comparing the sector times against your best time driven ever (local or dedi record, or the current session best record). This widget is instant updating and using ManiaScript.

This app also provides a gear indicator for Stadium based titles. This is enabled by default, you can disable this with //settings.

23.3 Signal handlers

23.3.1 Map begin

Signal: pyplanet.apps.core.maniaplanet.callbacks.map.map_begin

Functionality: Retrieves records for the new map and updates the widget.

23.3.2 Player connect

Signal: pyplanet.apps.core.maniaplanet.callbacks.player.player_connect Functionality: Displays the records widget for the connecting player.

CHAPTER TWENTYFOUR

TRANSACTIONS

Activate with adding 'pyplanet.apps.contrib.transactions.app.Transactions' to your apps.py

24.1 Information

Name: pyplanet.apps.contrib.transactions

 $Depends \ on: \ {\tt core.maniaplanet}$

Game: Trackmania, Shootmania

24.2 Features

Donate, show planets on server and payout players. Also shows a widget, change when and if you want to display this with settings in //settings.

24.3 Commands

24.3.1 Donate

Command: /donate

Parameters:

• Amount of planets.

Functionality: Donate planets to the server.

Required permission:

•

24.3.2 Get amount of planets on server

Command: //planets Parameters: None Functionality: Get planet Required permission: admin:planets, requires admin level 3.

24.3.3 Pay planets to player

Command: //pay

Parameters:

- Player login
- Amount of planets

Functionality: Pay planets to player.

Required permission: admin:pay, requires admin level 3.

24.4 Signal handlers

24.4.1 Map begin

Signal: pyplanet.apps.core.maniaplanet.callbacks.other.bill_updated
Functionality: Update bill signal

TWENTYFIVE

VOTING

25.1 Information

Name: pyplanet.apps.contrib.voting Depends on: core.maniaplanet Game: Trackmania, Trackmania Next, Shootmania

25.2 Features

This app provides chat-based voting for your players.

25.3 Commands

25.3.1 Replay Vote

Command: /replay Parameters: None. Functionality: Initiate replay vote. Required permission: None.

25.3.2 Skip Vote

Command: /skip Parameters: None. Functionality: Initiate skip vote. Required permission: None.

25.3.3 Restart Vote

Command: /restart Parameters: None. Functionality: Initiate instant-restart vote. Required permission: None.

25.3.4 Extend TimeAttack Time

Command: /extend Parameters: None. Functionality: Initiate time extend vote. Required permission: None.

25.3.5 Vote Yes

Command: /y Parameters: None. Functionality: Vote yes, you can also use F5 to vote yes. Required permission: None.

25.3.6 Vote No

Command: /n Parameters: None. Functionality: Vote no, you can also use F6 to vote no. Required permission: None.

25.3.7 Cancel Vote

Command: //cancel Parameters: None. Functionality: Cancel current chat-based vote. Required permission: voting:cancel, requires admin level 1.

25.4 Signal handlers

None.

TWENTYSIX

FUN COMMANDS

26.1 Information

Name: pyplanet.apps.contrib.funcmd

Depends on: core.maniaplanet

Game:

26.2 Features

٠

This app enables some commands for fun interactive chatting with the players. By default, also the Emoji Toolbar is enabled, you can disable this in //settings.

26.3 Commands

26.3.1 Boot Me

Command: /bootme Parameters: None Functionality: Send message and boot yourself from the server (kick). Required permission: None.

26.3.2 Rage Quit

Command: /rq or /ragequit Parameters: None Functionality: Ragequit from the server (kick). Required permission: None.

26.3.3 AFK

Command: /afk Parameters: None Functionality: Set yourself as AFK (spectator). Required permission: None.

26.3.4 Good Game

Command: /gg Parameters: None Functionality: Send Good Game to all players Required permission: None.

26.3.5 Nice One

Command: /n1 Parameters: None Functionality: Send Nice One to all players Required permission: None.

26.3.6 Nice Try/Nice Time

Command: /nt Parameters: None Functionality: Send Nice Try or Nice Time to all players Required permission: None.

26.3.7 Nice Shot

Command: /ns Parameters: None Functionality: Send Nice Shot to all players Required permission: None.

TWENTYSEVEN

STATISTICS

27.1 Information

Name: pyplanet.apps.core.statistics Depends on: core.maniaplanet Game: TrackMania & ShootMania

27.2 Features

This app keeps track of the general statistics across the games.

27.3 Commands

27.3.1 Display Ideal Checkpoints

Command: /cpcomparison

Parameters: None.

Functionality: Find out the best route by comparing checkpoint times with all local records (to potentially find the ideal route/lines)

Required permission: None.

27.3.2 Display Top Donators

Command: /topdons Parameters: None. Functionality: Display a list of the top donating players on the server. Required permission: None.

27.3.3 Display Top Active

Command: /topactive Parameters: None. Functionality: Display a list of the top active players on the server. Required permission: None.

27.3.4 Display Top Players (based on records) (TM only)

Command: /topsums Parameters: None. Functionality: Display a list of best players according to the top 3 records on maps. Required permission: None.

27.3.5 Display personal score progression on map (TM only)

Command: /scoreprogression Parameters: None. Functionality: Display a list with past scores on the current map. Required permission: None.

TWENTYEIGHT

PYPLANET CORE/TOOLBOX

28.1 Information

Name: pyplanet.apps.core.pyplanet

Depends on:

•

•

Game:

28.2 Features

This app does some of the core things of the controller. It also provides the toolbox and several build-in views. To disable the player toolbar, edit //settings.

TWENTYNINE

ARCHITECTURE & DESIGN

Contents

- Architecture & Design
 - Core Architecture
 - Apps Architecture

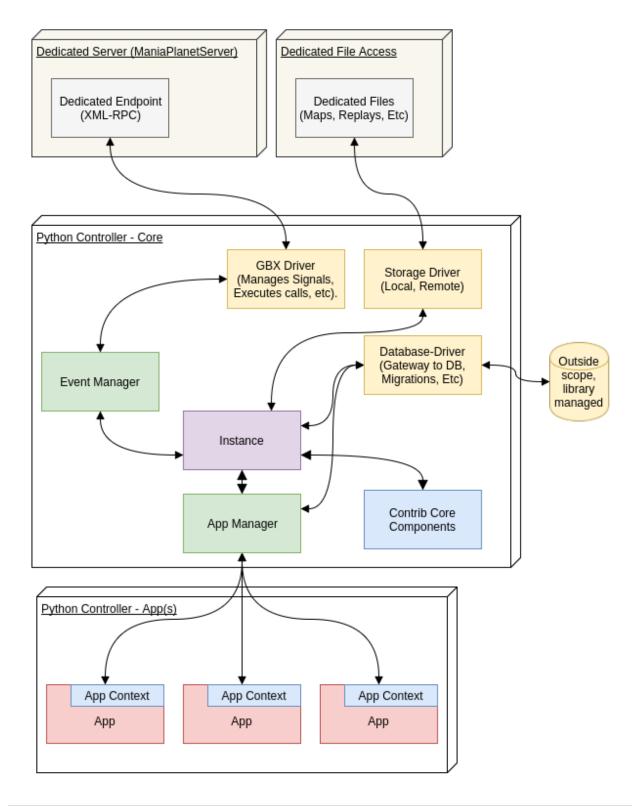
29.1 Core Architecture

The architecture of the core and plugins is described in the sections bellow.

Inspiration.

While developing the Core we did look at how Django is managing their so called Apps. Because these apps are self contained applications on it's own, we also call it Apps.

Global Overview

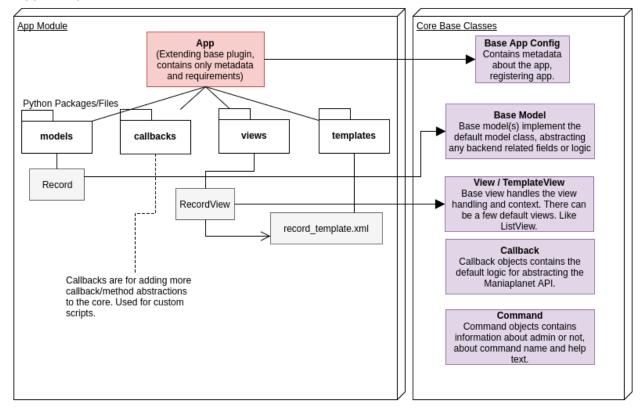


Note: This image is only describing the most important core components, some components are not shown here.

29.2 Apps Architecture

More information about the apps itself, please go to Apps Dev Documentation

App Perspective



sample_app		
2	app.py - contains the App Config class.	
2	models.py - contain the models. Can also be module withinitpy that loads all models	
2	views.py - contain view logic.	
2	commands.py - contains commands objects.	
2	callbacks.py - contains custom callbacks.	
	templates	
	sample_window.xml - Jinja2 template, used in one of the views.py classes.	

THIRTY

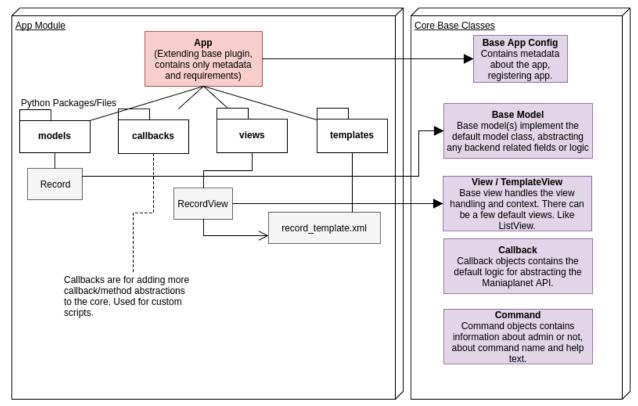
APP DEVELOPMENT

Contents

- App Development
 - Useful references

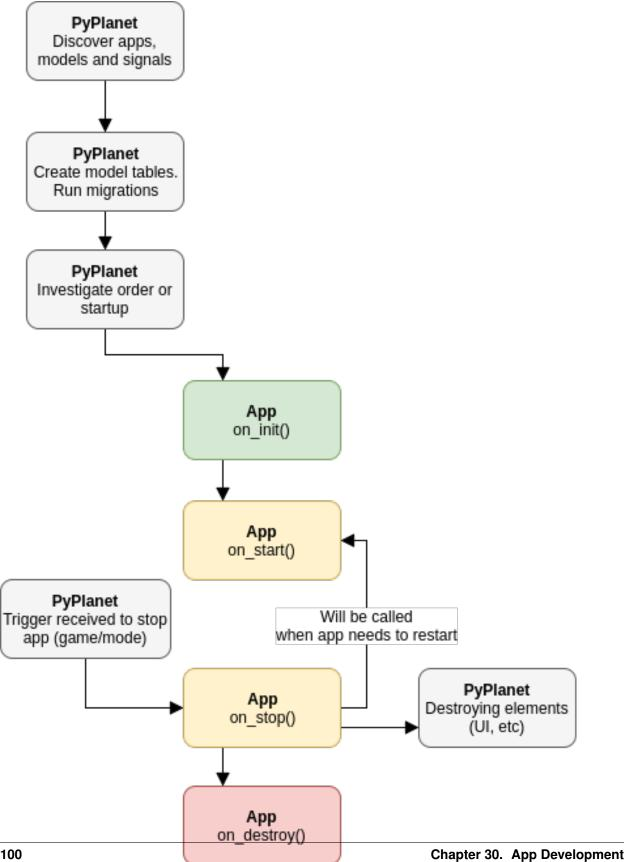
30.1 Apps Architecture

App Perspective



sample_app		
2	app.py - contains the App Config class.	
2	models.py - contain the models. Can also be module withinitpy that loads all models	
2	views.py - contain view logic.	
2	commands.py - contains commands objects.	
2	callbacks.py - contains custom callbacks.	
	templates	
	sample_window.xml - Jinja2 template, used in one of the views.py classes.	

30.2 Life Cycle



Warning: Currently the life cycle isn't fully implemented. Only the on_init and on_start will be called, but please prepare your app to support the following life cycle methods.

To support the life cycle in the future, use the self.context.signals instead of the self.instance. signal_manager

30.2.1 on_init

The on_init() is called the moment after the apps have been ordered at the dependency trees. This means, there is not yet a stable point to communicate to apps, so it should only initiate local actions, such as clearing variables, initing related services (like startup of http server).

The on_init() method is a *coroutine* and will be waited on before starting the other apps init action.

30.2.2 on_start

The on_start () is called at the moment all apps, models and other components are ready and the apps should be started. In the method you should init the receivers inside of your app, make an active operation that would init remote connections. For example, you would really like to start showing UI for all players, or initiate local variables based on other apps or the player manager.

The on_start () method is a *coroutine* and will be waited on.

30.2.3 on_stop

The on_stop() is called when stopping the app internally (so not when exitting PyPlanet!). Some situations like game mode switching will make sure that no apps are being active at the moment of playing an incapable game-mode, game or another app is unloaded that was depending on your app.

PyPlanet will make sure your UI elements are hide from your players, so you don't have to do this. But remember that the app could start at any time, meaning that some context would not be valid anymore, and you should take care of this in the on_start() again.

The on_stop() method is a *coroutine* and will be waited on.

30.2.4 on_destroy

This method is only called when the app is going to be removed from memory, just before. Mostly only used to save some data.

The on_destroy() method is a *coroutine* and will be waited on.

30.3 Create app

You can create an app in different places. For private apps we recommend using the apps folder in your root project directory.

If you are planning to develop an app for other servers and you want to publish it on PyPi for example, we advise to create your own module folder in your development project root.

Tip: You can use the CLI tool to generate an API module for you.

```
pyplanet init_app app_module
```

30.3.1 1. Create Config

The main entry is the applications config class itself. It is an extended class of the base pyplanet.apps. AppConfig.

You have to create a file named ___init___.py in your app module containing the implementation of the config class. Example is bellow.

```
class Admin(AppConfig):
  game_dependencies = ['trackmania', 'shootmania']
  # Game dependencies. We will check if the current game is in the list (or).
  # Leave undeclared for everything
mode_dependencies = ['TimeAttack']
  # All the scripted mode file names that are supported by this app.
  # Leave undeclared for everything
app_dependencies = ['core.maniaplanet']
  # Dependencies to other apps.
  # We will make sure that the dependent apps are started first!
def __init__(self, *args, **kwargs):
    super().__init__(*args, **kwargs)
    self.property = 'anything here'
  # Implement the life cycle method if you need them. Make sure you call the super in_
  - the methods!
```

30.3.2 2. Create models

In the same App module you can either create a single models file calling models.py or a module models. When you are using the module method, you need to import all the model files in the models/__init__.py.

Please take a look at the page *Define models* on how to create model declarations.

30.3.3 3. Add to configuration

Make sure you add your new App to your configuration.

```
APPS = {
    'default': [
        '...',
        'my_app',
        '...',
}
```

30.3.4 4. Enable debug

Make sure you enable the *DEBUG* mode during development, this prevents the PyPlanet team from thinking that your App is giving issues in production environments.

You can enable debug either with using the environment variable PYPLANET_DEBUG or by editing the configuration:

DEBUG = True

30.3.5 5. Start PyPlanet

Your ready to get started. Start PyPlanet!

30.4 Context (UI + Settings)

Every app has some special access to components such as settings and UI. This is needed to be able to *unregister* the apps things when it's unloaded/stopped, such as hiding all manialinks.

You can access this from your app instance like this:

self.context.ui

The way this is implemented will make sure that future updates won't break your local properties in the app class itself. For the full contents of this context, take a look at *App Context Class*.

30.5 Contrib + Core access

Inside of your app you can access the instance and it's contribution- and core components. To access the instance you can simply use this code statement:

self.instance

From there you can access most of the controllers components. For the full list of the properties of the instance class. Look at *Instance Class*

30.6 Models

Models are defined in either the app/models.py file or the app/models/ folder (with loading from the app/models/__init__.py)

Models tables are created at the moment PyPlanet starts for the first time as it sees your model, and not yet have a table. To adjust models you should create migrations.

30.6.1 Define models

You have two base classes where your model class could inherit from, we recommend to use the TimedModel most of the times. There are a few exceptions where we recommend the base Model, for example glue models. Or very data-intensive or data where you don't need to know when it's created or updated.

The TimedModel includes these two fields for every model: created_at and updated_at. Those two fields will be filled and adjusted automatically when saving/updating.

The Model includes no fields and is the very base of the model declaration inherit tree.

For defining fields you can use the asterisk import from peewee to have all Fields available in your file:

```
from peewee import *
```

Examples of model declaration:

```
class Permission (Model) :
   namespace = CharField(
       max_length=255,
       null=False,
       help_text='Namespace of the permission. Mostly the app.label.'
    )
   name = CharField(
       max_length=255,
       null=False,
       help_text='Name of permission, in format {app_name|core}: {name}'
   )
   description = TextField(
       null=True, default=None, help_text='Description of permission.'
    )
   min_level = IntegerField(
        default=1, help_text='Minimum required player level to be able to use this.
⇔permission.'
   )
    class Meta:
       indexes = (
            (('namespace', 'name'), True),
        )
```

For more examples take a look at: pyplanet/apps/core/maniaplanet/models/*.py. You will find the player and map model here with lots of examples.

For more information about fields please refer to the Peewee documentation: http://peewee.readthedocs.io/en/latest/.

For more information about operations on models, **don't look at the Peewee documentation at first**, but look further in this document.

Fields

Please take a look at: http://peewee.readthedocs.io/en/latest/peewee/models.html#fields

30.6.2 Operations on models

Create new object instance in the database

```
instance = Model(column='value', second_col=True)
await instance.save()
```

Delete instance from database

await instance.destroy()

Find instance by id or other unique value (search for one instance)

```
instance = await Model.get(id=1)
instance = await Model.get(login='toffe')
```

Find instances (query) by executing query with where condition

instances = await Model.execute(Model.select().where(Model.column == 1))

More examples will follow, feel free to ask for help on this topic in the meantime.

Warning: We use a customized version of the *Peewee* library to have support for async access to database. Because this reason we had to override some methods or create our own. Please don't take not that if you get a sync code exception that it's not *yet* supported by PyPlanet async wrapper.

Please contact us on Github if you think you have an issue with the Database Layer. It's one of the most important parts of PyPlanet!

30.7 Migrations

Migrations of models are handled with the .migrations module contents. It works quite like *Django* migrations work, except it automatically executes the migrations at first boot.

30.7.1 Create migrations

- 1. To create a migration, go to your app base folder and create a folder (if not yet exist), name the folder 'migrations'.
- 2. You should create a new python file with the following name pattern:

001_name.py Where 001 is the migration number, this should be unique and the *name* is a name to represent to the developer.

3. Past the following snippet and change it like you want.

```
sample_field = CharField(default='unknown')

def upgrade(migrator: SchemaMigrator):
    migrate(
        migrator.add_column(TestModel._meta.db_table, 'sample', sample_field)
    )

def downgrade(migrator: SchemaMigrator):
    pass
```

- 4. Change code as you need, but make sure you define defaults or nullable fields, and make sure you use the db_table from the meta class of the model.
- 5. Make sure you can upgrade at least. Downgrading is not yet included in the scope, but it's better to implement the downgrade as well.
- 6. Test, make sure it's able to migrate on at least these engines: MySQL or PostgreSQL.

30.8 Chat Messages

We implemented an abstraction that will provide auto multicall and auto prefixing for you. You can use the following statements for example:

(continues on next page)

(continued from previous page)

```
# You can combine this with other calls in a GBX multicall:
await self.instance.gbx.multicall(
   self.instance.gbx.prepare('SetServerName', 'Test'),
   self.instance.chat('Test2', 'player_login2'),
```

30.9 Dedicated/Script methods

From your app you can execute dedicated GBX methods (or scripted methods) with the following methods:

```
# Force player_login into spectator.
await self.instance.gbx('ForceSpectator', 'player_login', 1)
# Execute multiple gbx actions in a multicall (Is way faster).
await self.instance.gbx.multicall(
    self.instance.gbx('Method', 'arg1', 'arg2'),
    self.instance.gbx('Method', 'arg1', 'arg2'),
    self.instance.gbx('Method', 'arg1', 'arg2'),
)
```

30.10 User Interface

You are free to implement any User Interface features in your app yourself. You can use the template engine Jinja2 for getting values from the Python code inside of your XML that will be displayed to the client.

On this page you will find out how to implement a simple template and maniascript integration. As well as the useful manialink classes for hiding or showing for specific view styles.

30.10.1 Using templates

To use templates, use the *pyplanet.views.template.TemplateView* class (click on the class for the API docs). You can provide the class property *template_name* which should contain the exact template filename and path.

Example for the example_app:

```
class SampleView(TemplateView):
    template_name = 'example_app/test.xml' # template should be in: ./example_
    app/templates/test.xml
    # Some prefixes that can be used in the template_name:
    #
    # - core.views: ``pyplanet.views.templates``.
    # - core.pyplanet: ``pyplanet.apps.core.pyplanet.templates``.
    # - core.trackmania: ``pyplanet.apps.core.trackmania.templates``.
    # - core.shootmania: ``pyplanet.apps.core.shootmania.templates``.
    # - [app_label]: ``[app path]/templates``.
```

Providing data to the template can be done with several overriden methods in the class itself.

Async Method get_context_data(): Return the global context data here. Make sure you use the super() to retrieve the current context.

- Async Method get_all_player_data(logins): Retrieve the player specific dictionary. Return dict with player as key and value should contain the data dict.
- Async Method get_per_player_data(login): Retrieve the player specific dictionary per player. Return dict with the data dict for the specific login (player).

Make sure you visit the class documentation for all the methods on the TemplateView: pyplanet.views. template.TemplateView

Global Resources and Variables

New since 0.9.0 are some of the global resources and variables available in the templates at any time. The following list is available:

- *_instance*: The PyPlanet instance is available with this variable. See *pyplanet.core.instance*. *Instance* for more information.
- _game: The game object is available with some game information. See pyplanet.core.game._Game for more information.
- _app: The App instance if in any App. Not always available, only inside apps.

With these three global variables/objects you are able to retrieve a lot of information about the current situation on the server and the versions of the server, title, and such.

Template Content

The actual XML you include with the *template_name* property is the file that get's loaded on rendering. The file can contain anything and can be enriched with the Jinja2 Template Language.

For the Jinja2 documentation we refer to the following page: http://jinja.pocoo.org/docs/2.10/

Example of a XML template with Jinja2 statements:

30.10.2 ManiaScript

Including ManiaScript to your ManiaLink template is pretty simple actually. Even including global libraries provided by the PyPlanet team is pretty easy. We will explain how you include ManiaScript in your ManiaLink template.

To include ManiaScript in your ManiaLink template, make sure you create a new file besides your ManiaLink template ending with *.Script.Txt* and add the following line to your ManiaLink (XML) template:

<script><!-- {% include 'my_app/sample.Script.Txt' %} --></script>

That's it! Now you can start with writing ManiaScript in the *sample.Script.Txt*. You can use Jinja2 inside your ManiaScript to add dynamic content as well.

To include libraries from PyPlanet inside of your ManiaScript, use the following in your .Script.Txt file:

```
// Includes
{% include 'core.views/libs/TimeUtils.Script.Txt' %}
```

Warning: Remember, the core script utils can change behaviour at any time!

TimeUtils Lib

The TimeUtils contains several useful utils for working with times. The full path: core.views/libs/ TimeUtils.Script.Txt.

Text LeftPad(Integer number, Integer pad)

This method will make sure the number is left-padded with the number of pads given.

`Text TimeToText(Integer inTime)`

This method will format time to text to show local or dedi records for example.

30.10.3 ManiaLink

Useful information about ManiaLink changes or additions made by PyPlanet. ManiaLink docs can be found here: https://doc.maniaplanet.com/manialink

30.11 Useful references

You might want to look at the following pages as well to get more information:

- Signal Documentation is useful when you are going to hook into Maniaplanet.
- Architecture Overview is useful when you want to know how the core is acting on some points.

Have any questions or bugs to report? Head towards our Support page.

CHAPTER

THIRTYONE

SIGNALS (CALLBACKS)

Contents

• Signals (callbacks)

31.1 Maniaplanet

31.1.1 Flow

pyplanet.apps.core.maniaplanet.callbacks.flow.loading_map_end = <pyplanet.core.events.callbacks.flow.loading_map_end = <pre>

Signal Loading Map end.

Code maniaplanet:loading_map_end

Description Callback sent when the server finishes to load the map.

Original Callback Script Maniaplanet.LoadingMap_End

Parameters map (*pyplanet.core.maniaplanet.models.map.Map*) – Map instance from database. Updated with the provided data.

pyplanet.apps.core.maniaplanet.callbacks.flow.loading_map_start = <pyplanet.core.events.callbacks.flow.loading_map_start = <pyplanet.core.events.callbacks.flow.loading_map_start = <p>pyplanet.core.events.callbacks.flow.loading_map_start = pyplanet.core.events.callbacks.flow.loading_map_start = pyplanet.core.events.callback

Signal Loading Map start.

Code maniaplanet:loading_map_start

Description Callback sent when the server starts loading the map.

Original Callback Script Maniaplanet.LoadingMap_Start

Parameters time – Server time when callback has been sent.

pyplanet.apps.core.maniaplanet.callbacks.flow.match_end = <pyplanet.core.events.callback.Callback.callback

Signal Match End.

Code maniaplanet:match_end

Description Callback sent when the "EndMatch" section start.

Original Callback Script Maniaplanet.EndMatch_Start

Parameters

• **count** – Each time this section is played, this number is incremented by one.

• time – Server time when callback has been sent.

pyplanet.apps.core.maniaplanet.callbacks.flow.match_end = <pyplanet.core.events.callbacks.flow.match_end</pre>

Signal Match End. (End event)

Code maniaplanet:match_end_end

Description Callback sent when the "EndMatch" section ends.

Original Callback Script Maniaplanet.EndMatch_End

Parameters

- **count** Each time this section is played, this number is incremented by one.
- time Server time when callback has been sent.

pyplanet.apps.core.maniaplanet.callbacks.flow.match_start = <ppplanet.core.events.callback</pre>

Signal Match Start.

Code maniaplanet:match_start

Description Callback sent when the "StartMatch" section start.

Original Callback Script Maniaplanet.StartMatch_Start

Parameters

- **count** Each time this section is played, this number is incremented by one.
- time Server time when callback has been sent.

pyplanet.apps.core.maniaplanet.callbacks.flow.match_start__end = <pyplanet.core.events.call</pre>

Signal Match Start. (End event)

Code maniaplanet:match_start__end

Description Callback sent when the "StartMatch" section end.

Original Callback Script Maniaplanet.StartMatch_End

Parameters

- count Each time this section is played, this number is incremented by one.
- time Server time when callback has been sent.

pyplanet.apps.core.maniaplanet.callbacks.flow.play_loop_end = <pyplanet.core.events.callbacks</pre>

Signal Play Loop End.

Code maniaplanet:play_loop_end

Description Callback sent when the "PlayLoop" section ends.

Original Callback Script Maniaplanet.EndPlayLoop

Parameters

- **count** Each time this section is played, this number is incremented by one.
- time Server time when callback has been sent.

pyplanet.apps.core.maniaplanet.callbacks.flow.play_loop_start = <pyplanet.core.events.callbacks.flow.play_loop_start = <pyplanet.core.events.callbacks.flow.play_loop_start = <p>pyplanet.core.events.callbacks.flow.play_loop_start = pyplanet.core.events.callbacks.flow.play_loop_start = pyplanet.core.events.core.events.callbacks.flow.play_loop_start = pyplanet.core.events.core.ev

Signal Play Loop Start.

Code maniaplanet:play_loop_start

Description Callback sent when the "PlayLoop" section starts.

Original Callback Script Maniaplanet.StartPlayLoop

Parameters

• count – Each time this section is played, this number is incremented by one.

• time – Server time when callback has been sent.

pyplanet.apps.core.maniaplanet.callbacks.flow.podium_end = <pyplanet.core.events.callback.d</pre>

Signal Podium end.

Code maniaplanet:podium_end

Description Callback sent when the podium sequence ends.

Original Callback Script Maniaplanet.Podium_End

Parameters time – Server time when callback has been sent.

pyplanet.apps.core.maniaplanet.callbacks.flow.podium_start = <pyplanet.core.events.callback</pre>

Signal Podium start.

Code maniaplanet:podium_start

Description Callback sent when the podium sequence starts.

Original Callback Script Maniaplanet.Podium_Start

Parameters time – Server time when callback has been sent.

pyplanet.apps.core.maniaplanet.callbacks.flow.round_end = <ppplanet.core.events.callback.Ca

Signal Round Start.

Code maniaplanet:round_end

Description Callback sent when the "EndRound" section starts.

Original Callback Script Maniaplanet.EndRound_Start

Parameters

- count Each time this section is played, this number is incremented by one.
- time Server time when callback has been sent.

Signal Round Start. (End event)

Code maniaplanet:round_end_end

Description Callback sent when the "EndRound" section ends.

Original Callback Script Maniaplanet.EndRound_End

Parameters

- count Each time this section is played, this number is incremented by one.
- time Server time when callback has been sent.

pyplanet.apps.core.maniaplanet.callbacks.flow.round_start = <pyplanet.core.events.callback</pre>

Signal Round Start.

Code maniaplanet:round_start

Description Callback sent when the "StartRound" section starts.

Original Callback Script Maniaplanet.StartRound_Start

Parameters

- count Each time this section is played, this number is incremented by one.
- time Server time when callback has been sent.

pyplanet.apps.core.maniaplanet.callbacks.flow.round_start__end = <ppplanet.core.events.cal

Signal Round Start. (End event)

Code maniaplanet:round_start__end

Description Callback sent when the "StartRound" section ends.

Original Callback Script Maniaplanet.StartRound_End

Parameters

- **count** Each time this section is played, this number is incremented by one.
- time Server time when callback has been sent.

pyplanet.apps.core.maniaplanet.callbacks.flow.server_end = <pyplanet.core.events.callback.(</pre>

Signal Server End signal

Code maniaplanet:server_end

Description This callback is called when the server script is end. The begin of the event.

Original Callback *Script* Maniaplanet.EndServer_Start

Parameters

- **restarted** Boolean giving information if the script has restarted.
- time Server time when callback has been sent.

pyplanet.apps.core.maniaplanet.callbacks.flow.server_end = <pyplanet.core.events.callbacks.flow.server_end</pre>

Signal Server End signal (end event)

Code maniaplanet:server_end_end

Description This callback is called when the server script is end. The end of the event.

Original Callback Script Maniaplanet.EndServer_End

Parameters

- **restarted** Boolean giving information if the script has restarted.
- time Server time when callback has been sent.

pyplanet.apps.core.maniaplanet.callbacks.flow.server_start = <pyplanet.core.events.callback</pre>

Signal Server Start signal

Code maniaplanet:server_start

Description This callback is called when the server script is (re)started. The begin of the event.

Original Callback Script Maniaplanet.StartServer_Start

Parameters

• **restarted** – Boolean giving information if the script has restarted.

- time Server time when callback has been sent.
- pyplanet.apps.core.maniaplanet.callbacks.flow.server_start__end = <pyplanet.core.events.callbacks.flow.server_start__end = <pyplanet.core.events.callbacks.flow.server_start__end = <p>start__end = start__end = start_end = start

Signal Server Start signal (end of event).

Code maniaplanet:server_start__end

Description This callback is called when the server script is (re)started. The end of the event.

Original Callback Script Maniaplanet.StartServer_End

Parameters

- **restarted** Boolean giving information if the script has restarted.
- time Server time when callback has been sent.

Signal Server Status Changed.

Code maniaplanet:status_changed

Description Callback sent when the podium sequence ends.

Original Callback Native Maniaplanet.Podium_End

Parameters

- 1 (int) Status Code.
- 2 (str) Status Name.

pyplanet.apps.core.maniaplanet.callbacks.flow.turn_end = <ppplanet.core.events.callback.Callback.Callback.callback.

Signal Turn End.

Code maniaplanet:turn_end

Description Callback sent when the "EndTurn" section starts.

Original Callback Script Maniaplanet.EndTurn_Start

Parameters

- **count** Each time this section is played, this number is incremented by one.
- time Server time when callback has been sent.

pyplanet.apps.core.maniaplanet.callbacks.flow.turn_end = <pyplanet.core.events.callbacks.flow.turn_end</pre>

Signal Turn End. (End event)

Code maniaplanet:turn_end_end

Description Callback sent when the "EndTurn" section ends.

Original Callback Script Maniaplanet.EndTurn_End

Parameters

- count Each time this section is played, this number is incremented by one.
- time Server time when callback has been sent.

pyplanet.apps.core.maniaplanet.callbacks.flow.turn_start = <pyplanet.core.events.callback.</pre>

Signal Turn Start.

Code maniaplanet:turn_start

Description Callback sent when the "StartTurn" section starts.

Original Callback Script Maniaplanet.StartTurn_Start

Parameters

- count Each time this section is played, this number is incremented by one.
- time Server time when callback has been sent.

pyplanet.apps.core.maniaplanet.callbacks.flow.turn_start__end = <pyplanet.core.events.callbacks.flow.turn_start__end = <pyplanet.core.events.callbacks.flow.turn_start__end = <pre>

Signal Turn Start. (End event).

Code maniaplanet:turn_start__end

Description Callback sent when the "StartTurn" section ends.

Original Callback Script Maniaplanet.StartTurn_End

Parameters

- **count** Each time this section is played, this number is incremented by one.
- time Server time when callback has been sent.

pyplanet.apps.core.maniaplanet.callbacks.flow.unloading_map_end = <pyplanet.core.events.cal</pre>

Signal Unloading of the Map ends.

Code maniaplanet:unloading_map_end

Description Callback sent when the server finishes to unload a map.

Original Callback Script Maniaplanet.UnloadingMap_End

Parameters map (*pyplanet.core.maniaplanet.models.map.Map*) – Map instance from database. Updated with the provided data.

pyplanet.apps.core.maniaplanet.callbacks.flow.unloading_map_start = <pyplanet.core.events.c

Signal Unloading of the Map starts.

Code maniaplanet:unloading_map_start

Description Callback sent when the server starts to unload a map.

Original Callback Script Maniaplanet.UnloadingMap_Start

Parameters map (pyplanet.core.maniaplanet.models.map.Map) - Map instance from database. Updated with the provided data.

31.1.2 Map

pyplanet.apps.core.maniaplanet.callbacks.map.map_begin = <ppplanet.core.events.callback.Callback.

Signal Begin of map.

Code maniaplanet:map_begin

Description Callback sent when map begins.

Original Callback Native Maniaplanet.BeginMap

Parameters map (pyplanet.apps.core.maniaplanet.models.map.Map) - Map instance.

pyplanet.apps.core.maniaplanet.callbacks.map.map_end = <ppplanet.core.events.callback.Callbac

Signal End of map.

Code maniaplanet:map_end

Description Callback sent when map ends.

Original Callback Native Maniaplanet.EndMap

Parameters map (pyplanet.apps.core.maniaplanet.models.map.Map) - Map instance.

pyplanet.apps.core.maniaplanet.callbacks.map.map_start = <pyplanet.core.events.callback.Callback.

Signal Begin of map. (Scripted!)

Code maniaplanet:map_begin

Description Callback sent when map starts (same as begin, but scripted).

Original Callback Script Maniaplanet.StartMap_Start

Parameters

- time Time when callback has been sent.
- **count** Counts of the callback that was sent.
- **restarted** Is the map restarted.
- map(pyplanet.apps.core.maniaplanet.models.map.Map) Map instance.

pyplanet.apps.core.maniaplanet.callbacks.map.map_start__end = <pyplanet.core.events.callbacks.map.map_start__end = <pyplanet.core.events.callbacks.map.map_start__end = <p>pyplanet.core.events.callbacks.map.map_start__end = pyplanet.core.events.callbacks.map.map_start__end = pyplanet.core.events.core.e

Signal Begin of map, end of event. (Scripted!)

Code maniaplanet:map_start__end

Description Callback sent when map starts (same as begin, but scripted). End of the event

Original Callback *Script* Maniaplanet.StartMap_End

Parameters

- time Time when callback has been sent.
- **count** Counts of the callback that was sent.
- **restarted** Is the map restarted.
- map(pyplanet.apps.core.maniaplanet.models.map.Map) Map instance.

pyplanet.apps.core.maniaplanet.callbacks.map.playlist_modified = <pyplanet.core.events.call</pre>

Signal Maplist changes.

Code maniaplanet:playlist_modified

Description Callback sent when map list changes.

Original Callback Native Maniaplanet.MapListModified

- 1 (*int*) Current map index.
- 2 (*int*) Next map index.
- **3** (bool) Is List Modified.

31.1.3 Player

pyplanet.apps.core.maniaplanet.callbacks.player.player_chat = <pyplanet.core.events.callbacks.player.player_chat</pre>

Signal Player has been writing a chat entry. When the server writes something we **wont** inform it in here!

Code maniaplanet:player_chat

Description Callback sent when a player chats.

Original Callback Native Maniaplanet.PlayerChat

Parameters

- **player** (pyplanet.apps.core.maniaplanet.models.player.Player) Player instance
- text Text of chat
- **cmd** Boolean if it's a command. Be aware, you should use the command manager for commands!

pyplanet.apps.core.maniaplanet.callbacks.player.player_connect = <ppplanet.core.events.cal</pre>

Signal Player has been connected.

Code maniaplanet:player_connect

Description Callback sent when a player connects and we fetched our data.

Original Callback Native Maniaplanet.PlayerConnect

Parameters

- **player** (pyplanet.apps.core.maniaplanet.models.player.Player) Player instance
- **is_spectator** Boolean determinating if the player joined as spectator.
- **source** Raw payload, best to not use!

pyplanet.apps.core.maniaplanet.callbacks.player.player_disconnect = <pyplanet.core.events.core.ev

Signal Player has been disconnected.

Code maniaplanet:player_disconnect

Description Callback sent when a player disconnects.

Original Callback Native Maniaplanet.PlayerDisconnect

Parameters

- **player** (pyplanet.apps.core.maniaplanet.models.player.Player) Player instance
- **reason** Reason of leave
- **source** Raw payload, best to not use!

pyplanet.apps.core.maniaplanet.callbacks.player.player_enter_player_slot = <pyplanet.core.def</pre>

Signal Player enters a player slot.

Code maniaplanet:player_enter_player_slot

Description Player change into a player, is using a player slot.

Original Callback None

Parameters player (pyplanet.apps.core.maniaplanet.models.player. Player) – Player instance.

pyplanet.apps.core.maniaplanet.callbacks.player.player_enter_spectator_slot = <pyplanet.co</pre>

Signal Player enters a spectator slot (not temporary).

Code maniaplanet:player_enter_spectator_slot

Description Player change into a spectator, is using a spectator slot.

Original Callback None

Parameters player (pyplanet.apps.core.maniaplanet.models.player. Player) – Player instance.

pyplanet.apps.core.maniaplanet.callbacks.player.player_info_changed = <pyplanet.core.events</pre>

Signal Player has changed status.

Code maniaplanet:player_info_changed

Description Callback sent when a player changes from state or information. The callback has been updated in 0.6.0 to include the information retrieved from extracting the flags parameter.

Original Callback Native Maniaplanet.PlayerInfoChanged

- **player** (pyplanet.apps.core.maniaplanet.models.player.Player) Player instance (COULD BE NONE SOMETIMES!).
- player_login Player login string.
- is_spectator Is player spectator (bool).
- **is_temp_spectator** Is player temporary spectator (bool).
- **is_pure_spectator** Is player pure spectator (bool).
- auto_target Player using auto target.
- target_id The target player id (not login!).
- **target** (pyplanet.apps.core.maniaplanet.models.player.Player) The target player instance or None if not found/none spectating.
- **flags** Raw flags.
- **spectator_status** Raw spectator status.
- team_id Team ID of player.
- player_id Player ID (server id).
- force_spectator (int) 1, 2 or 3. Force spectator state
- **is_referee** Is the player a referee.
- **is_podium_ready** Is the player podium ready.
- **is_using_stereoscopy** Is the player using stereoscopy
- is_managed_by_other_server Is the player managed by another server (relaying).
- is_server Is the player one of the servers.
- **has_player_slot** Has the player a reserved player slot.

- **is_broadcasting** Is the player broadcasting (steaming) via the in-game stream functionality.
- has_joined_game Is the player ready and has it joined the game as player.

31.1.4 User Interface

pyplanet.apps.core.maniaplanet.callbacks.ui.manialink_answer = <ppplanet.core.events.callbacks.ui</pre>

Signal Player has raised an action on the Manialink.

Code maniaplanet:manialink_answer

Description Callback sent when a player clicks on an event of a manialink.

Original Callback Native Maniaplanet.PlayerManialinkPageAnswer

Parameters

- **player** (pyplanet.apps.core.maniaplanet.models.player.Player) Player instance
- action Action name
- **values** Values (in dictionary).

Warning: Don't use this callback directly, use the abstraction of ``View`` and ``StaticManialink`` to handle events of your manialink!

31.1.5 Other

pyplanet.apps.core.maniaplanet.callbacks.other.bill_updated = <ppplanet.core.events.callbacks.other.bill_updated = <ppplanet.core.events.callbacks.other.bill_updated = <ppplanet.core.events.callbacks.other.bill_updated = <pplanet.core.events.callbacks.other.bill_updated = <pplanet.core.events.core.events.callbacks.other.bill_updated = <pplanet.core.events.

Signal Bill has been updated.

Code maniaplanet:bill_updated

Description Callback sent when a bill has been updated.

Original Callback Native Maniaplanet.BillUpdated

Parameters

- 1 (int) Bill id.
- 2 (int) State.
- 3 (str) State name.
- 4 (*int*) Transaction id.

pyplanet.apps.core.maniaplanet.callbacks.other.channel_progression_end = <pyplanet.core.eve</pre>

Signal Signal sent when channel progression sequence ends.

Code maniaplanet:channel_progression_end

Description Callback sent when the channel progression sequence ends.

Original Callback Script Maniaplanet.ChannelProgression_End

Parameters time – Time when callback has been sent.

pyplanet.apps.core.maniaplanet.callbacks.other.channel_progression_start = <ppplanet.core.def</pre>

Signal Signal sent when channel progression sequence starts.

Code maniaplanet:channel_progression_start

Description Callback sent when the channel progression sequence starts.

Original Callback Script Maniaplanet.ChannelProgression_Start

Parameters time – Time when callback has been sent.

pyplanet.apps.core.maniaplanet.callbacks.other.on_echo = <pyplanet.core.events.callback.Callback.

Signal Echo was sent from other Controller/GBXRemote.

Code maniaplanet:on_echo

Description Callback sent when a echo was sent from Controller/GBXRemote.

Original Callback Native Maniaplanet.Echo

Echo('Test1', 'Test2') will be reverted to: ('Test2, Test1')

Parameters

- internal internal
- public public

pyplanet.apps.core.maniaplanet.callbacks.other.server_chat = <pyplanet.core.events.dispatcl</pre>

Signal Server send a chat message.

Code maniaplanet:server_chat

Description Custom signal called when the server outputs a message.

Origin Callback None (via Chat callback).

pyplanet.apps.core.maniaplanet.callbacks.other.server_password = <pyplanet.core.events.disp

Signal Server player or spectator password changed

Code maniaplanet:server_password

Description Custom signal called when the password has been changed with PyPlanet.

Origin Callback None.

Parameters

- **password** (*str*) String with the new password.
- kind (*str*) Kind of password, could be 'player' or 'spectator'.

pyplanet.apps.core.maniaplanet.callbacks.other.vote_updated = <pyplanet.core.events.callbacks</pre>

Signal Vote has been updated.

Code maniaplanet:vote_updated

Description Callback sent when a call vote has been updated.

Original Callback Native Maniaplanet. VoteUpdated

Parameters

• **player** (pyplanet.apps.core.maniaplanet.models.player.Player) - Player instance

- **state** State name
- cmd_name Command name
- **cmd_param** Parameter given with command.

31.2 Shootmania

31.2.1 Base

Weapons [1-Laser, 2-Rocket, 3-Nucleus, 5-Arrow]

pyplanet.apps.core.shootmania.callbacks.base.action_custom_event = <ppplanet.core.events.callbacks.base.action_custom_event = <ppplanet.core.events.callbacks.base.action_custom_event = <ppre>

Signal Handle Action Custom Event.

Code shootmania:action_custom_event

Description Callback sent when an action triggers a custom event.

Original Callback Script Shootmania.Event.OnActionCustomEvent

Parameters

- time Time of server when callback is sent.
- **shooter** (pyplanet.apps.core.maniaplanet.models.player.Player) Shooter player instance if any
- victim (pyplanet.apps.core.maniaplanet.models.player.Player) Victim player instance if any
- actionid Action Identifier.
- ***** Any other params, like param1, param2, etc...

pyplanet.apps.core.shootmania.callbacks.base.action_event = <ppplanet.core.events.callback</pre>

Signal Handle Action Event.

Code shootmania:action_event

Description Callback sent when an action triggers an event.

Original Callback Script Shootmania. Event. On Action Event

Parameters

- time Time of server when callback is sent.
- login Player login
- **player** (pyplanet.apps.core.maniaplanet.models.player.Player) Player instance.
- action_input Action input.

pyplanet.apps.core.shootmania.callbacks.base.on_armor_empty = <ppplanet.core.events.callback</pre>

Signal Armor empty, player eliminated.

Code shootmania:on_armor_empty

Description Callback sent when a player is eliminated.

Original Callback Script Shootmania.Event.OnArmorEmpty

Parameters

- **shooter** (pyplanet.apps.core.maniaplanet.models.player.Player) shooter, Player instance
- time Time of server when callback is sent.
- weapon Weapon number.
- victim (pyplanet.apps.core.maniaplanet.models.player.Player) victim, Player instance
- **distance** Distance between victim and shooter.
- shooter_position Position of shooter.
- **victim_position** Position of victim.

pyplanet.apps.core.shootmania.callbacks.base.on_capture = <pyplanet.core.events.callback.Ca</pre>

Signal Landmark has been captured

Code shootmania:on_capture

Description Callback sent when a landmark is captured.

Original Callback Script Shootmania.Event.OnCapture

time=source['time'], players=players, landmark=source['landmark']

Parameters

- time Time of server when callback is sent.
- **players** (pyplanet.apps.core.maniaplanet.models.player. Player[]) - Player list (instances).
- landmark Landmark information, raw!

pyplanet.apps.core.shootmania.callbacks.base.on_command = <pyplanet.core.events.callback.Ca</pre>

Signal On Command

 $Code \verb"shootmania:on_command"$

Description Callback sent when a command is executed on the server.

Original Callback Script Shootmania. Event. On Command

Parameters

- time Time of server when callback is sent.
- **name** Name of the command
- **value** (*dict*) Value in dictionary of the command.

pyplanet.apps.core.shootmania.callbacks.base.on_default = <pyplanet.core.events.callback.Ca</pre>

Signal On Default Event

Code shootmania:on_default

Description Callback sent when a old event or default event has been fired.

Original Callback Script Shootmania. Event. Default

Parameters

• time – Time of server when callback is sent.

• type – Name of the command

pyplanet.apps.core.shootmania.callbacks.base.on_fall_damage = <ppplanet.core.events.callback</pre>

Signal Fall Damage

Code shootmania:on_fall_damage

Description Callback sent when a player suffers fall damage.

Original Callback Script Shootmania.Event.OnFallDamage

Parameters

- time Time of server when callback is sent.
- **victim** (pyplanet.apps.core.maniaplanet.models.player.Player) victim, Player instance

pyplanet.apps.core.shootmania.callbacks.base.on_hit = <pyplanet.core.events.callback.Callba

Signal Player hit.

Code shootmania:on_hit

Description Callback sent when a player is hit.

Original Callback Script Shootmania. Event. On Hit

Parameters

- **shooter** (*pyplanet.apps.core.maniaplanet.models.player.Player*) shooter, Player instance
- time Time of server when callback is sent.
- weapon Weapon number.
- **victim** (*pyplanet.apps.core.maniaplanet.models.player.Player*) victim, Player instance
- damage Damage done.
- **points** Points scored by hit.
- **distance** Distance between victim and shooter.
- **shooter_position** Position of shooter.
- victim_position Position of victim.

pyplanet.apps.core.shootmania.callbacks.base.on_near_miss = <ppplanet.core.events.callback</pre>

Signal Near Miss.

Code shootmania:on_near_miss

Description Callback sent when a player dodges a projectile.

Original Callback Script Shootmania. Event. On Near Miss

- **shooter** (*pyplanet.apps.core.maniaplanet.models.player.Player*) shooter, Player instance
- time Time of server when callback is sent.
- weapon Weapon number.

- victim (pyplanet.apps.core.maniaplanet.models.player.Player) victim, Player instance
- **distance** Distance between victim and shooter.
- **shooter_position** Position of shooter.
- **victim_position** Position of victim.

pyplanet.apps.core.shootmania.callbacks.base.on_shoot = <pyplanet.core.events.callback.Call

Signal Player shoot.

 $Code \verb"shootmania:on_shoot"$

Description Callback sent when a player shoots.

Original Callback Script Shootmania. Event. On Shoot

Parameters

- **shooter** (pyplanet.apps.core.maniaplanet.models.player.Player) Shooter, Player instance
- time Time of server when callback is sent.
- weapon Weapon number.

pyplanet.apps.core.shootmania.callbacks.base.on_shot_deny = <pyplanet.core.events.callback</pre>

Signal Player denies a projectile.

Code shootmania:on_shot_deny

Description Callback sent when a player denies a projectile.

Original Callback Script Shootmania. Event. On ShotDeny

Parameters

- time Time of server when callback is sent.
- **shooter** (*pyplanet.apps.core.maniaplanet.models.player.Player*) shooter, Player instance
- **victim** (pyplanet.apps.core.maniaplanet.models.player.Player) victim, Player instance
- **shooter_weapon** Weapon number of shooter.
- victim_weapon Weapon number of victim that denied the shot.
- distance Distance between victim and shooter.
- **shooter position** Position of shooter.
- victim_position Position of victim.

pyplanet.apps.core.shootmania.callbacks.base.player_added = <pyplanet.core.events.callback</pre>

Signal On player added.

Code shootmania:player_added

Description Callback sent when a player joins the server.

Original Callback Script Shootmania. Event. On Player Added

- time Time of server when callback is sent.
- **player** (pyplanet.apps.core.maniaplanet.models.player.Player) Player instance
- team Team nr.
- language Language code, like 'en'.
- **ladder_rank** Current ladder rank.
- ladder_points Current ladder points.

pyplanet.apps.core.shootmania.callbacks.base.player_removed = <pyplanet.core.events.callbacks.base</pre>

Signal On player removed.

Code shootmania:player_removed

Description Callback sent when a player leaves the server.

Original Callback Script Shootmania.Event.OnPlayerRemoved

Parameters

- time Time of server when callback is sent.
- login Player login string
- **player** (pyplanet.apps.core.maniaplanet.models.player.Player) Player instance.

pyplanet.apps.core.shootmania.callbacks.base.player_request_action_change = <pyplanet.core</pre>

Signal Player requests action change.

Code shootmania:player_request_action_change

Description Callback sent when a player requests to use another action.

Original Callback Script Shootmania. Event. On Player Request Action Change

Parameters

- time Time of server when callback is sent.
- **player** (pyplanet.apps.core.maniaplanet.models.player.Player) Player instance.
- action_change Can be -1 (request previous action) or 1 (request next action)

pyplanet.apps.core.shootmania.callbacks.base.player_request_respawn = <pyplanet.core.events

Signal On player request respawn.

Code shootmania:player_request_respawn

Description Callback sent when a player presses the respawn button.

Original Callback Script Shootmania. Event. On Player Request Respawn

- **time** Time of server when callback is sent.
- login Player login string
- **player** (pyplanet.apps.core.maniaplanet.models.player.Player) Player instance.

pyplanet.apps.core.shootmania.callbacks.base.player_throws_object = <pyplanet.core.events.core</pre>

Signal Player Throws an object.

Code shootmania:player_touch_object

Description Callback sent when a player throws an object.

Original Callback Script Shootmania. Event. On Player Throws Object

Parameters

- time Time of server when callback is sent.
- **player** (pyplanet.apps.core.maniaplanet.models.player.Player) Player instance.
- **object_id** Object Identifier.
- model_id Model identifier.
- model_name Model name.

pyplanet.apps.core.shootmania.callbacks.base.player_touches_object = <ppplanet.core.events</pre>

Signal Player Touches Object.

Code shootmania:player_touches_object

Description Callback sent when a player touches an object.

Original Callback Script Shootmania. Event. On Player Touches Object

Parameters

- time Time of server when callback is sent.
- **player** (pyplanet.apps.core.maniaplanet.models.player.Player) Player instance.
- **object_id** Object Identifier.
- model_id Model identifier.
- model_name Model name.

pyplanet.apps.core.shootmania.callbacks.base.player_triggers_sector = <pyplanet.core.event

Signal Player Triggers Sector.

Code shootmania:player_triggers_sector

Description Callback sent when a player triggers a sector.

Original Callback Script Shootmania.Event.OnPlayerTriggersSector

Parameters

- time Time of server when callback is sent.
- **player** (pyplanet.apps.core.maniaplanet.models.player.Player) Player instance.
- sector_id Sector Identifier.

pyplanet.apps.core.shootmania.callbacks.base.scores = <pyplanet.core.events.callback.Callback</pre>

Signal Score callback, called after the map. (Around the podium time).

Code shootmania:scores

Description Teams and players scores.

Original Callback Script Shootmania.Scores

Parameters

- **players** (*list*) Player score payload. Including player instance etc.
- **teams** (*list*) Team score payload.
- winner_team The winning team.
- use_teams Use teams.
- winner_player The winning player.
- section Section, current progress of match. Important to check before you save results !!

31.2.2 Elite

Victory Types 1 = time limit reached, 2 = capture, 3 = attacker eliminated, 4 = defenders eliminated.

pyplanet.apps.core.shootmania.callbacks.elite.turn_end = <pyplanet.core.events.callback.Callback.Callback.callback.

Signal Elite turn start.

Code shootmania:elite_turn_end

Description Information about the ending turn.

Original Callback Script Shootmania.Elite.EndTurn

Parameters victory_type – Describe how the turn was won. 1 = time limit, 2 = capture, 3 = attacker eliminated, 4 = defenders eliminated

pyplanet.apps.core.shootmania.callbacks.elite.turn_start = <pyplanet.core.events.callback.(

Signal Elite turn start.

Code shootmania:elite_turn_start

Description Information about the starting turn.

Original Callback Script Shootmania.Elite.StartTurn

Parameters

- **attacker** (*pyplanet.apps.core.maniaplanet.models.player.Player*) Player instance of attacker.
- **defenders** (pyplanet.apps.core.maniaplanet.models.player. Player[]) - List with player instances of defenders.

31.2.3 Joust

pyplanet.apps.core.shootmania.callbacks.joust.player_reload = <pyplanet.core.events.callbacks</pre>

Signal Player reloads its weapon and capture pole.

Code shootmania: joust_player_reload

Description Callback sent when a player capture a pole to reload its weapons.

Original Callback Script Shootmania.Joust.OnReload

- **login** Player login.
- player (pyplanet.apps.core.maniaplanet.models.player.Player) Player instance.

pyplanet.apps.core.shootmania.callbacks.joust.results = <pyplanet.core.events.callback.Call</pre>

Signal End of round with results of Joust round.

Code shootmania:joust_results

Description Callback sent at the end of the round with the scores of the two players.

Original Callback Script Shootmania.Joust.RoundResult

Parameters players (*list*) – Player score list, contains player + score.

```
pyplanet.apps.core.shootmania.callbacks.joust.selected_players = <ppplanet.core.events.callbacks.joust.selected_players = <ppplanet.core.events.callbacks.joust.selected_players = <ppre>
```

Signal Round starts with selected players.

Code shootmania:joust_selected_players

Description Callback sent at the beginning of the round with the logins of the players selected to play the round.

Original Callback Script Shootmania.Joust.SelectedPlayers

Parameters players (pyplanet.apps.core.maniaplanet.models.player. Player[]) - Player list (instances).

31.2.4 Royal

pyplanet.apps.core.shootmania.callbacks.royal.player_score_points = <pyplanet.core.events.

Signal Player score points.

Code shootmania:royal_player_score_points

Description Callback sent when a player scores some points.

Original Callback Script Shootmania.Royal.Points

Parameters

- **player** (pyplanet.apps.core.maniaplanet.models.player.Player) Player instance.
- type Type of score, like 'Pole', 'Hit', or 'Survival'.
- **points** Points that the player gains.

pyplanet.apps.core.shootmania.callbacks.royal.player_spawn = <pyplanet.core.events.callback</pre>

Signal Player spawns.

Code shootmania:royal_player_spawn

Description Callback sent when a player is spawned.

Original Callback Script Shootmania.Royal.PlayerSpawn

Parameters player (pyplanet.apps.core.maniaplanet.models.player. Player) – Player instance.

pyplanet.apps.core.shootmania.callbacks.royal.results = <pyplanet.core.events.callback.Cal</pre>

Signal End of round with the winner of the Royal round.

Code shootmania:royal_results

Description Callback sent at the end of the round with the player instance of the winner.

Original Callback Script Shootmania.Royal.RoundWinner

Parameters player (pyplanet.apps.core.maniaplanet.models.player. Player) – Player instance that won the round.

31.3 Trackmania

pyplanet.apps.core.trackmania.callbacks.finish = <pyplanet.core.events.dispatcher.Signal of</pre>

Signal Player finishes a lap or the race.

Code trackmania:finish

Description Player finishes a lap or the complete race. Custom signal!.

Original Callback None

Parameters

- **player** (pyplanet.apps.core.maniaplanet.models.player.Player) Player instance.
- **race_time** (*int*) Time in milliseconds of the complete race.
- **lap_time** (*int*) Time in milliseconds of the current lap.
- cps Deprecated!
- **lap_cps** (*list*) Current lap checkpoint times.
- **race_cps** (*list*) Complete race checkpoint times.
- **flow** (pyplanet.apps.core.maniaplanet.models.player.PlayerFlow) - Flow instance.
- **is_end_race** (bool) Is this the finish and end of race.
- **is_end_lap** (*bool*) Is this the finish and end of current lap.
- raw Prevent to use this!

pyplanet.apps.core.trackmania.callbacks.give_up = <pyplanet.core.events.callback.Callback (</pre>

Signal Player gives up.

Code trackmania:give_up

Description Callback sent when a player gives up his current run/round.

Original Callback Script Trackmania. Event. GiveUp

Parameters

- time Server time when callback has been sent.
- **player** (pyplanet.apps.core.maniaplanet.models.player.Player) Player instance
- **flow** (pyplanet.apps.core.maniaplanet.models.player.PlayerFlow) Flow class instance.

pyplanet.apps.core.trackmania.callbacks.request_respawn = <pyplanet.core.events.callback.Ca

Signal Request respawn by player.

Code trackmania:request_respawn

Description Callback sent when a player requests a respawns.

Original Callback Script Trackmania. Event. On Player Request Respawn

Parameters

- login (*str*) Player login
- **player** (pyplanet.apps.core.maniaplanet.models.player.Player) Player instance
- time (int) Time of event

```
pyplanet.apps.core.trackmania.callbacks.respawn = <pyplanet.core.events.callback.Callback (</pre>
```

Signal Player respawn at cp.

Code trackmania:respawn

Description Callback sent when a player respawns at the last checkpoint/start.

Original Callback Script Trackmania. Event. Respawn

Parameters

- **player** (pyplanet.apps.core.maniaplanet.models.player.Player) Player instance
- **flow** (pyplanet.apps.core.maniaplanet.models.player.PlayerFlow) - Flow class instance.
- **race_cp** Checkpoint times in current **race**.
- **lap_cp** Checkpoint times in current **lap**.
- **race_time** Total race time in milliseconds.
- **lap_time** Current lap time in milliseconds.

pyplanet.apps.core.trackmania.callbacks.scores = <pyplanet.core.events.callback.Callback of</pre>

Signal Score callback, called after the map. (Around the podium time).

Code trackmania:scores

Description Teams and players scores.

Original Callback Script Trackmania.Scores

Parameters

- players (*list*) Player score payload. Including player instance etc.
- **teams** (*list*) Team score payload.
- winner_team The winning team.
- use_teams Use teams.
- winner_player The winning player.
- section Section, current progress of match. Important to check before you save results!!

pyplanet.apps.core.trackmania.callbacks.start_countdown = <pyplanet.core.events.callback.Callback.callback

Signal Player starts his round, the countdown starts right now.

Code trackmania:start_countdown

Description Callback sent when a player see the 3,2,1,Go! countdown.

Original Callback Script Trackmania.Event.StartCountdown

Parameters

- time Server time when callback has been sent.
- **player** (pyplanet.apps.core.maniaplanet.models.player.Player) Player instance
- **flow** (pyplanet.apps.core.maniaplanet.models.player.PlayerFlow) Flow class instance.

pyplanet.apps.core.trackmania.callbacks.start_line = <pyplanet.core.events.callback.Callback</pre>

Signal Player drives off from the start line.

Code trackmania:start_line

Description Callback sent when a player starts to race (at the end of the 3,2,1,GO! sequence).

Original Callback Script Trackmania.Event.StartLine

Parameters

- time Server time when callback has been sent.
- **player** (pyplanet.apps.core.maniaplanet.models.player.Player) Player instance
- **flow** (pyplanet.apps.core.maniaplanet.models.player.PlayerFlow) - Flow class instance.

pyplanet.apps.core.trackmania.callbacks.stunt = <pyplanet.core.events.callback.Callback ob

Signal Player did a stunt.

Code trackmania:stunt

Description Callback sent when a player did a stunt.

Original Callback Script Trackmania. Event. Stunt

- **player** (pyplanet.apps.core.maniaplanet.models.player.Player) Player instance
- **race_time** Total race time in milliseconds.
- lap_time Current lap time in milliseconds.
- **stunt_score** Current stunt score.
- **figure** Figure of stunt.
- angle Angle of stunt.
- **points** Points got by figure.
- combo Combo counter
- **is_straight** Is the jump/stunt straight.
- **is_reverse** Is jump/stunt reversed.
- is_master_jump Is master jump.

- **factor** Factor multiplier of points (figure).
- pyplanet.apps.core.trackmania.callbacks.tmnext_ko_elimination = <pyplanet.core.events.callbacks.tmnext_ko_elimination</pre>

Signal Knockout Elimination Callback.

Code trackmania:knockout_Elimination

Description Returns a webserviceId on Player Knockout.

Original Callback Script Trackmania.Knockout.Elimination

Parameters

- responseid Internally used. Ignore
- **account-id** example: ab6fa572-48d7-4b16-a2d7-5c760a05f97b.

pyplanet.apps.core.trackmania.callbacks.tmnext_properties = <ppplanet.core.events.callback</pre>

Signal Common.UIModules.Properties for TM2020

Code trackmania:common_uimodules_properties

Description Returns UIModules Properties like for instance: Race_Chrono see: [{'id':
 'Race_Chrono', 'position': [0, -80], 'scale': 1, 'visible':
 True},

Original Callback Script Common.UIModules.Properties

Parameters

- **responseid** Internally used. Ignore
- uimodules Collection of all UIModules in TM2020.

:type id Name of the UIModule :type position Position to place/get Position [0,-80] as example :type scale Scale measurement :type visible Boolean True or False

pyplanet.apps.core.trackmania.callbacks.warmup_end = <pyplanet.core.events.callback.Callback</pre>

Signal Warmup Ends

Code trackmania:warmup_end

Description Callback sent when the warmup ends.

Original Callback Script Trackmania.WarmUp.End

pyplanet.apps.core.trackmania.callbacks.warmup_end_round = <pyplanet.core.events.callback.(</pre>

Signal Warmup Round Ends.

Code trackmania:warmup_end_round

Description Callback sent when a warm up round ends.

Original Callback Script Trackmania.WarmUp.EndRound

Parameters

- current Current round number.
- total Total warm up rounds.

pyplanet.apps.core.trackmania.callbacks.warmup_start = <ppplanet.core.events.callback.Callback</pre>

Signal Warmup Starts

Code trackmania:warmup_start

Description Callback sent when the warmup starts.

Original Callback Script Trackmania.WarmUp.Start

pyplanet.apps.core.trackmania.callbacks.warmup_start_round = <pyplanet.core.events.callback</pre>

Signal Warmup Round Starts.

Code trackmania:warmup_start_round

Description Callback sent when a warm up round start.

Original Callback Script Trackmania.WarmUp.StartRound

Parameters

- current Current round number.
- total Total warm up rounds.

pyplanet.apps.core.trackmania.callbacks.warmup_status = <pyplanet.core.events.callback.Call

Signal Status of Trackmania warmup. (mostly as response).

Code trackmania:warmup_status

Description The status of Trackmania's the warmup.

Original Callback Script Trackmania.WarmUp.Status

Parameters

- responseid Internally used. Ignore
- **available** (*bool*) Is warmup available in the game mode. (Boolean).
- **active** (bool) Is warmup active and ongoing right now.

pyplanet.apps.core.trackmania.callbacks.waypoint = <pyplanet.core.events.callback.Callback</pre>

Signal Player crosses a checkpoint.

Code trackmania:waypoint

Description Callback sent when a player crosses a checkpoint.

Original Callback Script Trackmania. Event. WayPoint

player=player, race_time=source['racetime'], flow=flow, raw=source

Parameters

- **race_time** Total race time in milliseconds.
- **player** (pyplanet.apps.core.maniaplanet.models.player.Player) Player instance
- **flow** (pyplanet.apps.core.maniaplanet.models.player.PlayerFlow) Flow class instance.
- **raw** Raw data, prevent to use this!

Note: This signal is not called when the player finishes or passes finish line during laps map.

CHAPTER

THIRTYTWO

API DOCUMENTATION

Modules:

32.1 pyplanet.apps

class pyplanet.apps.Apps(instance)

The apps class contains the context applications, loaded or not loaded in order of declaration or requirements if given by app configuration.

The apps should contain a configuration class that could be loaded for reading out metadata, options and other useful information such as description, author, version and more.

async check (on_start=False)

Check and remove unsupported apps based on the current game and script mode. Also loads unloaded apps and try if the mode and game does support it again.

```
async discover()
```

The discover function will discover all models, signals and more from apps in the right order.

async init()

This method will initiate all apps in order and in series.

populate (apps, in_order=False)

Loads application into the apps registry. Once you populate, the order isn't yet been decided. After all imports are done you should shuffle the apps list so it's in the right order of execution!

Parameters

- apps (list) Apps list.
- in_order Is the list already in order?

async start()

This method will start all apps that are previously initiated.

async stop()

This method is executed when the instance is shutting down (will stop all the apps).

class pyplanet.apps.AppConfig(app_name, app_module, instance)

This class is the base class for the Applications metadata class. The class holds information and hooks that will be executed after initiation for example.

```
class MyApp(AppConfig):
```

app_dependencies = None

You can provide a list of dependencies to other apps (each entry needs to be a string of the app label!)

game_dependencies = None

You can provide a list of game dependencies that needs to meet when the app is started. For example you can provide:

```
game_dependencies = ['trackmania']
```

You can override this behaviour by defining the following method in your config class

human_name = None

static import_app (entry, instance)

```
is_game_supported(game)
```

is_mode_supported(mode)

```
label = None
```

mode_dependencies = None

You can provide a list of gamemodes that are required to activate the app. Gamemodes needs to be declared as script names. You can override this behaviour by defining the following method in your config class

```
def is_mode_supported(self, mode):
    return mode.lower().startswith('TimeAttack')
```

name = None

async on_destroy()

On destroy is being called when unloading the app from the memory.

async on_init()

The on_init will be called before all apps are started (just before the on_ready). This will allow the app to register things like commands, permissions and other things that are important and don't require other apps to be ready.

async on_start()

The on_start call is being called after all apps has been started successfully. You should register any stuff that is related to any other apps and signals like your *self* context for signals if they are classmethods.

```
async on_stop()
```

The on_stop will be called before stopping the app.

path = None

class pyplanet.apps.config._AppContext(app)

The app context holds instances of core/contrib components that must be managed on a per app base. Such as the UI registration and distribution.

setting = None

Setting Contrib Component. See Setting Classes.

```
signals = None
```

Signal manager. See Signal Manager.

ui = None

UI Component. See UI Classes.

32.2 pyplanet.views

32.2.1 pyplanet.views

async destroy()

Destroy the Manialink with it's handlers and references. Will also hide the Manialink for all users!

destroy_sync()

Destroy the Manialink with it's handlers and references. Will also hide the Manialink for all users!

This method is sync and will call a async method (destroying of the manialink at our players) async but will not be executed at the same time. Be aware with this one!

async display(player_logins=None, **kwargs)

Display the manialink. Will also render if no body is given. Will show per player or global. depending on the data given and stored!

Parameters player_logins – Only display to the list of player logins given.

async handle_catch_all (*player*, *action*, *values*, **kwargs)

Override this class to handle all other actions related to this view/manialink.

Parameters

- **player** Player instance.
- action Action name/string
- **values** Values provided by the user client.
- kwargs -
- _

async hide (*player_logins=None*)

Hide manialink globally of only for the logins given in parameter.

Parameters player_logins – Only hide for list of players, None for all players on the server.

async render (*player_login=None*, *data=None*, *player_data=None*, *template=None*) Render template. Will render template and return body.

Parameters

- **player_login** Render data only for player, set to None to globally render (and ignore player_data).
- **data** Data to append.
- player_data Data to append.
- template (pyplanet.core.ui.template.Template) Template instance to use.

Returns Body, rendered manialink + script.

subscribe (*action*, *target*) Subscribe to a action given by the manialink.

Parameters

- action Action name.
- **target** Target method.

Returns

The TemplateView will provide a view based on a XML template (ManiaLink for example). The view contains some class properties that are required to work. Those are described bellow.

To use the TemplateView. Initiate it in your own View class, and override one of the following methods:

- Method get_context_data() Return the global context data here. Make sure you use the super() to retrieve the current context.
- Method get_all_player_data(logins) Retrieve the player specific dictionary. Return dict with player as key and value should contain the data dict.
- Method get_per_player_data(login) Retrieve the player specific dictionary per player. Return dict with the data dict for the specific login (player).
- **Method get_template()** Return the template instance from Jinja2. You mostly should not override this method.

As alternative you can manipulate the instance.data and instance.player_data too.

Properties that are useful to change:

Prop data Global context data. Dict.

Prop player_data Player context data. Dict with player as key.

Prop hide_click Should the manialink disappear after clicking a button/text.

Prop timeout Timeout to hide manialink in seconds.

Example usage:

```
class AlertView(TemplateView):
    template_name = 'my_app/test.xml' # template should be in: ./my_app/
    templates/test.xml
    # Some prefixes that can be used in the template_name:
    #
    # - core.views: ``pyplanet.views.templates``.
    # - core.pyplanet: ``pyplanet.apps.core.pyplanet.templates``.
    # - core.trackmania: ``pyplanet.apps.core.trackmania.templates``.
    # - core.shootmania: ``pyplanet.apps.core.shootmania.templates``.
    # - [app_label]: ``[app path]/templates``.
    async def get_context_data(self):
        context = await super().get_context_data()
        context['title'] = 'Sample'
        return context
```

async destroy()

Destroy the Manialink with it's handlers and references. Will also hide the Manialink for all users!

destroy_sync()

Destroy the Manialink with it's handlers and references. Will also hide the Manialink for all users!

This method is sync and will call a async method (destroying of the manialink at our players) async but will not be executed at the same time. Be aware with this one!

async display (*player_logins=None*, **kwargs)

Display the manialink. Will also render if no body is given. Will show per player or global. depending on the data given and stored!

Parameters player_logins – Only display to the list of player logins given.

async get_all_player_data(logins)

Get all player data, should return dictionary with login as key, and dict as value.

Parameters logins – Login list of players. String list.

Returns Dictionary with data.

async get_context_data()

Get global and local context data, used to render template.

async get_per_player_data(login)

Get data for specific player. Will be called for all players that will render the xml for.

Parameters login (*str*) – Player login string.

Returns Dictionary or None to ignore.

get_player_data()

Get data per player, return dict with login => data dict.

Deprecated since version 0.4.0: Use get_per_player_data() and get_all_player_data() instead. Will be removed in 0.8.0!

async handle_catch_all (player, action, values, **kwargs)

Override this class to handle all other actions related to this view/manialink.

Parameters

- player Player instance.
- action Action name/string
- **values** Values provided by the user client.
- kwargs -
- async hide (player_logins=None)

Hide manialink globally of only for the logins given in parameter.

Parameters player_logins – Only hide for list of players, None for all players on the server.

async render (*args, player_login=None, **kwargs)

Render template for player. This will only render the body and return it. Not send it!

Parameters player_login – Render data only for player, set to None to globally render (and ignore player_data).

Returns Body, rendered manialink + script.

subscribe (*action*, *target*) Subscribe to a action given by the manialink.

Parameters

- action Action name.
- target Target method.

Returns

32.2.2 pyplanet.views.generics

class pyplanet.views.generics.alert.AlertView (message, size='md', buttons=None, man-

ager=None, target=None, **data)

The AlertView can be used to show several generic alerts to a player. You can use 3 different sizes, and adjust the message text.

The 3 sizes: sm, md and lg.

____init___ (message, size='md', buttons=None, manager=None, target=None, **data) Create an AlertView instance.

Parameters

- **message** (str) The message to display to the end-user, Use \n for new lines. You can use symbols from FontAwesome by using Unicode escaped strings.
- **size** (*str*) Size to use, this parameter should be a string, and one of the following choices: 'sm', 'md' or 'lg. Defaults to 'md'.
- **buttons** (*list*) Buttons to display, Should be an array with dictionary which contain: name.
- manager (pyplanet.core.ui._BaseUIManager) UI Manager to use, You should always keep this undefined unless you know what your doing!
- target Target coroutine method called as handle of button clicks.

```
async close (player, **kwargs)
Close the alert.
```

async wait_for_reaction()

Wait for reaction or input and return it.

Returns Returns the button clicked or the input value string of the user.

The PromptView is like the AlertView but can ask for a text entry.

The 3 sizes: sm, md and lg.

You can listen for the results of the players input with the wait_for_input() async handler (future). Example:

```
prompt = PromptView('Please enter your name')
await prompt.display(['login'])
user_input = await prompt.wait_for_input()
print(user_input)
```

You can do validations before it's okay with giving a function to the argument validator. Example:

```
def my_validator(value):
    try:
        int(value)
        return True, None
    except:
        return False, 'Value should be an integer!'
prompt = PromptView('Please enter your name', validator=my_validator)
await prompt.display(['login'])
user_input = await prompt.wait_for_input()
print(user_input)
```

__init__ (message, size='md', buttons=None, manager=None, default='', validator=None) Create an AlertView instance.

Parameters

- **message** (str) The message to display to the end-user, Use \n for new lines. You can use symbols from FontAwesome by using Unicode escaped strings.
- **size** (*str*) Size to use, this parameter should be a string, and one of the following choices: 'sm', 'md' or 'lg. Defaults to 'md'.
- **buttons** (*list*) Buttons to display, Should be an array with dictionary which contain: name.
- manager (pyplanet.core.ui._BaseUIManager) UI Manager to use, You should always keep this undefined unless you know what your doing!
- target Target coroutine method called as handle of button clicks.

async wait_for_input()

Wait for input and return it.

Returns Returns the string value of the user.

Ask the player for confirmation and return the button number (0 is first button).

Parameters

- player Player login or instance.
- message Message to display.
- size Size, could be 'sm', 'md', or 'lg'.
- buttons Buttons, optional, default is yes and no.

Returns Number of button that is clicked.

```
async pyplanet.views.generics.alert.ask_input(player, message, size='md', but-
tons=None, default=None, valida-
tor=None)
```

Ask the player a question and prompt for input.

Parameters

- **player** Player login or instance.
- **message** Message to display.

- **size** Size, could be 'sm', 'md', or 'lg'
- **buttons** Buttons, optional, default is ok.
- default The default and pre-filled value. Default empty.
- validator Validator method, default is only checking if the input isn't empty.

tons=None)

Returns Input given by the user.

async pyplanet.views.generics.alert.**show_alert** (player, message, size='md', but-

Show an alert to the player with given details. This is a shortcut method for the class itself.

Parameters

- player Player login or instance.
- **message** Message in string.
- size Size, could be 'sm', 'md', or 'lg'.
- buttons Buttons, optional, default is 'OK'.

Returns Number of the clicked button. (in Future).

class pyplanet.views.generics.list.ListView(*args, **kwargs)

The ListView is an abstract list that uses a database query to show and manipulate the list that is presented to the end-user. The ListView is able to automatically manage the searching, ordering and pagination of your query contents.

The columns could be specified, for each column you can change behaviour, such as searchable and sortable. But also custom rendering of the values that will be displayed.

You can override get_fields(), get_actions(), get_query() if you need any customization or use a self method or variable in one of your properties.

Note: The design and some behaviour can change in updates of PyPlanet. We aim to provide backward compatibility as much as we can. If we are going to break things we will make it deprecated, or if we are in a situation of not having enough time to provide a transition time, we are going to create a separate solution (like a second version).

```
class SampleListView(ListView):
        query = Model.select()
        model = Model
        title = 'Select your item'
        fields = [
                  {'name': 'Name', 'index': 'name', 'searching': True, 'sorting':...
\rightarrow True \}.
                  {'name': 'Author', 'index': 'author', 'searching': True, 'sorting
\leftrightarrow': True},
        ]
        actions = [
                 {
                          'name': 'Delete',
                          'action': self.action_delete,
                          'style': 'Icons64x64_1',
                          'substyle': 'Close'
                 },
        ]
```

(continues on next page)

(continued from previous page)

__init___(*args, **kwargs)

Create manialink (USE THE MANAGER CREATE, DONT INIT DIRECTLY!

Parameters

- manager Manager instance. use your app manager.
- id Unique manialink id. Could be set later, must be set before displaying.
- version Version of manialink.
- **body** Body of manialink, not including manialink tags!!
- **template** Template instance.
- timeout Timeout to display, hide after the timeout is reached. Seconds.
- hide_click Hide manialink when click is fired on button.
- **data** Data to render. Could also be set later on or controlled separate from this instance.
- **player_data** Dict with player login and for value the player specific variables. Dont fill this to have

a global manialink instead of per person. :param throw_exceptions: Throw exceptions during handling and executing of action handlers. :param relaxed_updating: Relaxed updating will rate limit the amount of updates send to clients. :type manager: pyplanet.core.ui.AppUIManager :type template: pyplanet.core.ui.template.Template :type id: str :type version: str :type timeout: int

async close (*player*, **args*, ***kwargs*)

Close the link for a specific player. Will hide manialink and destroy data for player specific to save memory.

```
Parameters player (pyplanet.apps.core.maniaplanet.models.Player) – Player model instance.
```

async display(player=None)

Display list to player.

Parameters player (str, pyplanet.apps.core.maniaplanet.models. Player) – Player login or model instance.

async get_context_data()

Get global and local context data, used to render template.

async handle_catch_all (*player*, *action*, *values*, ***kwargs*)

Override this class to handle all other actions related to this view/manialink.

Parameters

- **player** Player instance.
- action Action name/string
- **values** Values provided by the user client.
- kwargs -

_

async refresh (*player*, **args*, ***kwargs*)

Refresh list with current properties for a specific player. Can be used to show new data changes.

Parameters player (pyplanet.apps.core.maniaplanet.models.Player) – Player model instance.

single_list = True

Change this to False to have multiple lists open at the same time.

class pyplanet.views.generics.list.**ManualListView**(*data=None*, **args*, ***kwargs*) The ManualListView will act as a ListView, but not based on a model or query.

___init__ (*data=None*, **args*, ***kwargs*) Create manialink (USE THE MANAGER CREATE, DONT INIT DIRECTLY!

Parameters

- manager Manager instance. use your app manager.
- id Unique manialink id. Could be set later, must be set before displaying.
- **version** Version of manialink.
- **body** Body of manialink, not including manialink tags!!
- **template** Template instance.
- timeout Timeout to display, hide after the timeout is reached. Seconds.
- hide_click Hide manialink when click is fired on button.
- data Data to render. Could also be set later on or controlled separate from this instance.
- **player_data** Dict with player login and for value the player specific variables. Dont fill this to have

a global manialink instead of per person. :param throw_exceptions: Throw exceptions during handling and executing of action handlers. :param relaxed_updating: Relaxed updating will rate limit the amount of updates send to clients. :type manager: pyplanet.core.ui.AppUIManager :type template: pyplanet.core.ui.template.Template :type id: str :type version: str :type timeout: int

async get_data()

Override this method, return a list with dictionaries inside.

32.3 pyplanet.core.exceptions

- exception pyplanet.core.exceptions.AppRegistryNotReady
 The registry was not yet ready to invoke
- **exception** pyplanet.core.exceptions.**ImproperlyConfigured** The configuration is not given or is invalid.
- **exception** pyplanet.core.exceptions.**InvalidAppModule** The given app string is invalid or the app itself is misconfigured!
- **exception** pyplanet.core.exceptions.**SignalException** Signal receiver thrown an exception!
- **exception** pyplanet.core.exceptions.**SignalGlueStop** Throw this exception inside of your glue method to stop executing the signal.
- **exception** pyplanet.core.exceptions.**TransportException** The XML-RPC tunnel got a transport error.

32.4 pyplanet.core.instance

PyPlanet Instance Module

This module holds the main instance class of the PyPlanet system.

pyplanet.core.instance.Controller = <pyplanet.core.controller._Controller object> Controller access point to prevent circular imports. This is a lazy provided way to get the instance from anywhere! :type Controller: pyplanet.core.Controller :type: pyplanet.core.Controller

class pyplanet.core.instance.Instance(process_name)

Controller Instance. The very base of the controller, containing class instances of all core components.

Variables

- process_name Process and pool name.
- **loop** AsyncIO Event Loop.
- game Game Information class.
- apps Apps component.
- gbx Gbx component.
- db Database component.
- *storage* Storage component.
- *signals* Signal Manager (global). Please use the APP context Signal Manager instead!
- ui_manager UI Manager (global). Please use the APP context UI Manager instead!
- map_manager Contrib: Map Manager.
- player_manager Contrib: Player Manager.
- permission_manager Contrib: Permission Manager.
- command_manager Contrib: Command Manager.
- **setting_manager** Contrib: Setting Manager. Please use the APP context setting manager instead!
- mode_manager Contrib. Mode Manager.

property performance_mode

Gives back a boolean, True if we are in performance mode.

Returns Performance mode boolean.

start (run_forever=True)

Start wrapper.

stop()

Stop all the instance apps and managers.

32.5 pyplanet.core.ui

class pyplanet.core.ui.template.Template(file)

Template class manages the template file source and the rendering of it.

Will also take care of the loader of the Jinja2 template engine.

Some notable prefixes:

- core.views: pyplanet.views.templates.
- core.pyplanet: pyplanet.apps.core.pyplanet.templates.
- core.maniaplanet: pyplanet.apps.core.pyplanet.templates.
- core.trackmania: pyplanet.apps.core.trackmania.templates.
- core.shootmania: pyplanet.apps.core.shootmania.templates.
- [app_label]: [app path]/templates.

class pyplanet.core.ui.AppUIManager(instance, app)

The App UI manager is here to maintain the context of the app and have it destroy all the listeners when the app is unloaded.

The UI Properties will be set and hold in the class definition bellow.

```
class pyplanet.core.ui.ui_properties.UIProperties(instance)
    Set the custom Script UI Properties.
```

Tip: Look at the possible UI Properties right here:

- Trackmania: https://github.com/maniaplanet/script-xmlrpc/blob/master/XmlRpcListing.md# trackmaniauisetproperties
- Shootmania: https://github.com/maniaplanet/script-xmlrpc/blob/master/XmlRpcListing.md# shootmaniauisetproperties
- TM2020: Undocumented by Nadeo, check in-game tool OpenPlanet and discover what properties exist and what it means.

Access this class with:

self.instance.ui_manager.properties

get_attribute (*element: str, attribute: str, default=<object object>*) Get an attribute value of an element.

Parameters

- **element** Element name
- attribute Attribute name
- default Default if not found.

Returns Boolean if it's set correctly.

get_visibility (element: str, default=<object object>)

Set the visibility of the UI Property and don't complain about failing to set. Must be set at the start of the app(s).

Parameters

- **element** Element name, such as notices, map_info and chat. Full list: https://github.com/maniaplanet/script-xmlrpc/blob/master/XmlRpcListing.md# shootmaniauisetproperties
- default The default value, or an exception if not given.

Returns The boolean if it's visible or raise exception if not exists (or the default if default is given).

async reset()

Reset the UI Properties to the default ManiaPlanet ones. :return:

set_attribute (element: str, attribute: str, value)

Set an attribute of an element and silent if it's not found. Useful to change positions but unsure if it will and still exists. Returns boolean if it's set successfully.

Parameters

- element Element name
- **attribute** Attribute name
- **value** New value of the attribute.

Returns Boolean if it's set correctly.

set_visibility (element: str, visible: bool)

Set the visibility of the UI Property and don't complain about failing to set. Must be set at the start of the app(s).

Parameters

- **element** Element name, such as notices, map_info and chat. Full list: https://github.com/maniaplanet/script-xmlrpc/blob/master/XmlRpcListing.md# shootmaniauisetproperties
- **visible** Boolean if the element should be visible.

Returns Boolean, true if is set, false if failed to set.

The StaticManiaLink is mostly used in PyPlanet for general views. Please use the View classes instead of this core ui component!

async destroy()

Destroy the Manialink with it's handlers and references. Will also hide the Manialink for all users!

destroy_sync()

Destroy the Manialink with it's handlers and references. Will also hide the Manialink for all users!

This method is sync and will call a async method (destroying of the manialink at our players) async but will not be executed at the same time. Be aware with this one!

async display (player_logins=None, **kwargs)

Display the manialink. Will also render if no body is given. Will show per player or global. depending on the data given and stored!

Parameters player_logins – Only display to the list of player logins given.

async handle_catch_all (*player*, *action*, *values*, ***kwargs*)

Override this class to handle all other actions related to this view/manialink.

Parameters

- **player** Player instance.
- action Action name/string
- **values** Values provided by the user client.
- kwargs -
- -

async hide (player_logins=None)

Hide manialink globally of only for the logins given in parameter.

Parameters player_logins – Only hide for list of players, None for all players on the server.

async render (*player_login=None*, *data=None*, *player_data=None*, *template=None*) Render template. Will render template and return body.

Parameters

- **player_login** Render data only for player, set to None to globally render (and ignore player_data).
- data Data to append.
- player_data Data to append.
- template (pyplanet.core.ui.template.Template) Template instance to use.

Returns Body, rendered manialink + script.

subscribe (action, target)

Subscribe to a action given by the manialink.

Parameters

- action Action name.
- target Target method.

Returns

class pyplanet.core.ui.components.DynamicManiaLink(id)

The DynamicManiaLink is a special manialink with data-bindings and automatically updates via maniascript. Please use the View classes instead!

Warning: This feature is not yet implemented.

```
async destroy()
```

Destroy the Manialink with it's handlers and references. Will also hide the Manialink for all users!

destroy_sync()

Destroy the Manialink with it's handlers and references. Will also hide the Manialink for all users!

This method is sync and will call a async method (destroying of the manialink at our players) async but will not be executed at the same time. Be aware with this one!

async display (player_logins=None, **kwargs)

Display the manialink. Will also render if no body is given. Will show per player or global. depending on the data given and stored!

Parameters player_logins – Only display to the list of player logins given.

async handle_catch_all (*player*, *action*, *values*, **kwargs)

Override this class to handle all other actions related to this view/manialink.

Parameters

- player Player instance.
- action Action name/string
- **values** Values provided by the user client.
- kwargs -

_

async hide (*player_logins=None*)

Hide manialink globally of only for the logins given in parameter.

- **Parameters player_logins** Only hide for list of players, None for all players on the server.
- **async render** (*player_login=None*, *data=None*, *player_data=None*, *template=None*) Render template. Will render template and return body.

Parameters

- **player_login** Render data only for player, set to None to globally render (and ignore player_data).
- **data** Data to append.
- player_data Data to append.
- template (pyplanet.core.ui.template.Template) Template instance to use.

Returns Body, rendered manialink + script.

subscribe (action, target)

Subscribe to a action given by the manialink.

Parameters

- **action** Action name.
- target Target method.

Returns

- exception pyplanet.core.ui.exceptions.ManialinkMemoryLeakException
 - Is thrown when a memory leak is detected in a view. Raised when a manialink responds to a view, but the view is vanished for the specified player(s).
- **exception** pyplanet.core.ui.exceptions.**UIException** Base exception for UI core component.
- **exception** pyplanet.core.ui.exceptions.**UIPropertyDoesNotExist** Thrown when UI Property with element doesn't exist.
- **class** pyplanet.core.ui.loader.**PyPlanetLoader** Lazy loader for the pyplanet jinja2 loader.

32.6 pyplanet.core.storage

exception pyplanet.core.storage.exceptions.**StorageException** Base storage exception.

class pyplanet.core.storage.storage.**Storage**(*instance*, *driver*: *py*-

planet.core.storage.interface.StorageDriver,

config)

The storage component manager is managing the storage access trough drivers that can be customized.

Warning: Some drivers are work in progress!

property driver

Get the raw driver. Be careful with this!

Returns Driver Instance

Return type pyplanet.core.storage.interface.StorageDriver

open (*file: str, mode: str = 'rb', **kwargs*)

Open a file on the server. Use relative path to the dedicated root. Use the other open methods to relative from another base path.

Parameters

- **file** Filename/path, relative to the dedicated root path.
- mode Mode to open, see the python open manual for supported modes.

Returns File handler.

open_map (file: str, mode: str = 'rb', **kwargs)

Open a file on the server. Relative to the Maps folder (UserData/Maps).

Parameters

- file Filename/path, relative to the dedicated maps folder.
- mode Mode to open, see the python open manual for supported modes.

Returns File handler.

open_match_settings (*file: str, mode: str = 'r', **kwargs*)

Open a file on the server. Relative to the MatchSettings folder (UserData/Maps/MatchSettings).

Parameters

- file Filename/path, relative to the dedicated matchsettings folder.
- mode Mode to open, see the python open manual for supported modes.

Returns File handler.

```
async remove_map(file: str)
```

Remove a map file with filename given.

Parameters file – Filename, relative to Maps folder.

32.6.1 pyplanet.core.storage.drivers

class pyplanet.core.storage.drivers.local.**LocalDriver**(*instance*, *config: dict* =

None) Local storage driver is using the Python build-in file access utilities for accessing a local storage-like system.

Option BASE_PATH Override the maniaplanet given base path.

class pyplanet.core.storage.drivers.asyncssh.**SFTPDriver**(*instance*, *config: dict* =

None) SFTP storage driver is using the asyncssh module to access storage that is situated remotely.

Warning: This driver is not ready for production use!!

Option HOST Hostname of destinotion server.

Option PORT Port destinotion server.

Option USERNAME Username of the user account.

Option PASSWORD Password of the user account. (optional if you use public/private keys).

Option KNOWN_HOSTS File to the Known Hosts file.

Option CLIENT_KEYS Array with client private keys.

Option PASSPHRASE Passphrase to unlock private key(s).

Option KWARGS Any other options that will be passed to asyncssh.

connect_sftp() Get sftp client.

Returns Sftp client.

Return type asyncssh.SFTPClient

32.7 pyplanet.core.events

The events manager contains the class that manages custom and abstract callbacks into the system callbacks. Once a signals is registered here it could be used by string reference. This makes it easy to have dynamically signals being created by other apps in a single place so it could be used over all apps.

For example you would create your own custom signal if you have a app for your own created game mode script that abstracts all the raw XML-RPC events into nice structured and maybe even including fetched data from external sources.

class pyplanet.core.events.manager._SignalManager
 Signal Manager class.

Note: Access this in the app via self.context.signals.

create_app_manager(app)

This method will create the manager instance for the app context.

Parameters app (pyplanet.apps.config.AppConfig) – App instance.

Returns SignalManager instance for the app.

Return type pyplanet.core.events.manager.AppSignalManager

finish_reservations()

The method will copy all reservations to the actual signals. (PRIVATE)

async finish_start (**args*, ***kwargs*) Finish startup the core, this will copy reservations. (PRIVATE).

This is startup the core, this will copy reservations. (Fr

get_callback (call_name)

Get signal by XML-RPC (script) callback.

Parameters call_name - Callback name.

Returns Signal class or nothing.

Return type pyplanet.core.events.Signal

get_signal(key)

Get signal by key (namespace:code).

Parameters key – namespace:code key.

Returns signal or none

Return type pyplanet.core.events.Signal

init_app (app)

Initiate app, load all signal/callbacks files. (just import, they should register with decorators).

Parameters app (pyplanet.apps.AppConfig) - App instance

listen (signal, target, conditions=None, **kwargs)

Register a listing client to the signal given (signal instance or string).

Parameters

- **signal** Signal instance or string: "namespace:code"
- target Target method to call.
- conditions Reserved for future purposes.

register_signal (signal, app=None, callback=False)

Register a signal to be known in the signalling system.

Parameters

- signal Signal(s)
- **app** App context/instance.
- callback Will a callback handle the response (mostly raw callbacks).

32.7.1 pyplanet.core.events.callback

This file contains a glue between core callbacks and desired callbacks.

class pyplanet.core.events.callback.**Callback** (*call, namespace, code, target=None*) A callback signal is an double signal. Once for the GBX Callback itself (the Gbx callback named). And the destination Between those two signals is a sort of *processor* that confirms it into the PyPlanet style objects.

For example, a player connect will result in a player database object instead of the plain Maniaplanet payload. This will make it possible to develop your app as fast as possible, without any overhead and make it better with callback payload changes!

async glue (*signal*, *source*, **kwargs)

The glue method converts the source signal (gbx callback) into the pyplanet signal.

- **async** pyplanet.core.events.callback.**handle_generic** (*source*, *signal*, ***kwargs*) The handle_generic is a simple handle (*processing glue*) for just forwarding the payload from the maniaplanet
 - server into the signal payload.

32.7.2 pyplanet.core.events.dispatcher

This file has been forked from Django and PyDispatcher. The PyDispatcher is licensed under BSD.

class pyplanet.core.events.dispatcher.Signal(code=None, namespace=None, process_target=None, use_caching=False)

A signal is a destination tho distribute to where multiple listeners get the message. (event distribution).

class Meta

The meta-class contains the code of the signal, used for string notation. An optional namespace could be given to override the app label namespace.

Warning: Only change or access this if you override the Signal class in your own class.

has_listeners()

Has the signal listeners.

Returns

async process(**data)

This method processed data into abstract data. You can give your own function in the init of the Signal or override the method.

Parameters data - Raw data input

Returns Parsed data output

register(receiver, weak=True, dispatch_uid=None)

Connect receiver to sender for signal.

Parameters

- receiver A function or an instance method which is to receive signals. Receivers must be hashable objects. If weak is True, then receiver must be weak referenceable.Receivers must be able to accept keyword arguments. If a receiver is connected with a dispatch_uid argument, it will not be added if another receiver was already connected with that dispatch_uid.
- weak Whether to use weak references to the receiver. By default, the module will attempt to use weak references to the receiver objects. If this parameter is false, then strong references will be used.
- **dispatch_uid** An identifier used to uniquely identify a particular instance of a receiver. This will usually be a string, though it may be anything hashable.

async send (*source*, *raw=False*, *catch_exceptions=False*, *gather=True*)

Send signal with source. If any receiver raises an error, the error propagates back through send, terminating the dispatch loop. So it's possible that all receivers won't be called if an error is raised.

Parameters

- **source** The data to be send to the processor which produces data that will be send to the receivers.
- **raw** Optional bool parameter to just send the source to the receivers without any processing.
- **catch_exceptions** Catch and return the exceptions.
- gather Execute multiple receivers at the same time (parallel). On by default!

Returns Return a list of tuple pairs [(receiver, response), ...].

async send_robust (*source=None*, *raw=False*, *gather=True*) Send signal from sender to all connected receivers catching errors.

Parameters

- **source** The data to be send to the processor which produces data that will be send to the receivers.
- **raw** Optional bool parameter to just send the source to the receivers without any processing.
- gather Execute multiple receivers at the same time (parallel). On by default!
- **Returns** Return a list of tuple pairs [(receiver, response), ...]. If any receiver raises an error (specifically any subclass of Exception), return the error instance as the result for that receiver.

set_self(receiver, slf)

Set the self instance on a receiver.

Deprecated since version 0.0.1.

Parameters

- **receiver** Receiver function.
- **slf** Self instance

unregister(receiver=None, dispatch_uid=None)

Disconnect receiver from sender for signal. If weak references are used, disconnect need not be called. The receiver will be removed from dispatch automatically.

Parameters

- **receiver** The registered receiver to disconnect. May be none if dispatch_uid is specified.
- dispatch_uid the unique identifier of the receiver to disconnect

32.8 pyplanet.god

Error: This package is strictly private and should not be changed inside of one of your apps/customizations!

class pyplanet.god.pool.**EnvironmentPool** (*pool_names, max_restarts=0, options=None*) This class manages the pool instances for the current environment/installation.

Warning: You should not have to use this class in any moment!

populate()

Populate the pool instance processes, (prepares the processes).

restart (name=None)

Restart single process, or all if no name is given.

Parameters name – Name or none for all pools.

shutdown()

Shutdown all processes.

start()

Start all processes.

watchdog()

Watch all the processes. (Blocking method!).

class pyplanet.god.process.**InstanceProcess**(queue, environment_name='default',

pool=None, options=None)

The InstanceProcess is the encapsulation around the real controller instance.

Warning: This code is still being executed at the main process!!

property did_die

Boolean determinating if the process did die.

property exitcode

Exit code of process.

Returns Exit code.

graceful()

Graceful shutdown the process.

is_alive()

Call process method is_alive()

shutdown()

Shutdown (terminate) process.

start()

Start the process.

property will_restart

Boolean: Is the process able to restart (not reached max_restarts).

32.9 pyplanet.contrib.map

The map contrib will provide map list and information to the apps and core.

class pyplanet.contrib.map.MapManager(instance)

Map Manager. Manages the current map pool and the current and next map.

Todo: Write introduction.

Warning: Don't initiate this class yourself.

async add_map (*filename*, *insert=True*, *save_matchsettings=True*) Add or insert map to current online playlist.

Parameters

- **filename** (*str*) Load from filename relative to the 'Maps' directory on the dedicated host server.
- **insert** (*bool*) Insert after the current map, this will make it play directly after the current map. True by default.
- **save_matchsettings** (bool) Save match settings as well.

Raise pyplanet.contrib.map.exceptions.MapIncompatible

Raise pyplanet.contrib.map.exceptions.MapException

property current_map

The current map, database model instance.

Return type pyplanet.apps.core.maniaplanet.models.Map

async extend_ta(extend_with=None)

Extend time limit of the current map. Extend with given seconds, or double the original TA timer if None is given.

Parameters extend_with (*int*) – Extend with the given seconds, or None for adding the original TA limit to the current limit(double)

Returns

async get_map(uid=None)

Get map instance by uid.

Parameters uid – By uid (pk).

Returns Player or exception if not found

async get_map_by_index(index)

Get map instance by index id (primary key).

Parameters index – Primary key index.

Returns Map instance or raise exception.

async handle_map_change(info)

This will be called from the glue that creates the signal 'maniaplanet:map_begin' or 'map_end'.

Parameters info – Mapinfo in dict.

Returns Map instance.

Return type pyplanet.apps.core.maniaplanet.models.map.Map

async load_matchsettings(filename)

Load Match Settings file and insert it into the current map playlist.

Parameters filename – File to load, relative to Maps folder.

Returns Boolean if loaded.

property maps

Get the maps that are currently loaded on the server. The list should contain model instances of the currently loaded matchestings. This list should be up-to-date.

Return type list

property next_map

The next scheduled map.

Return type pyplanet.apps.core.maniaplanet.models.Map

playlist_has_map(uid)

Check if our current playlist has a map with the UID given.

Parameters uid – UID String

Returns Boolean, True if it's in our current playlist (match settings in our session).

property previous_map

The previously played map, or None if not known!

Return type pyplanet.apps.core.maniaplanet.models.Map

async remove_map (map, delete_file=False)

Remove and optionally delete file from server and playlist.

Parameters

- **map** Map instance or filename in string.
- **delete_file** (*bool*) Boolean to decide if we are going to remove the file from the server too. Defaults to False.

Raise pyplanet.contrib.map.exceptions.MapException

Raise pyplanet.core.storage.exceptions.StorageException

async save_matchsettings(filename=None)

Save the current playlist and configuration to the matchsettings file.

- **Parameters filename** (str) Give the filename of the matchesettings, Leave empty to use the current loaded and configured one.
- Raise pyplanet.contrib.map.exceptions.MapException

Raise pyplanet.core.storage.exceptions.StorageException

async set_current_map(map)

Set the current map and jump to it.

Parameters map – Map instance or uid.

async set_next_map(map)

Set the next map. This will prepare the manager to set the next map and will communicate the next map to the dedicated server.

The Map parameter can be a map instance or the UID of the map.

Parameters map (pyplanet.apps.core.maniaplanet.models.Map, str)-Map instance or UID string.

async upload_map (*fh*, *filename*, *insert=True*, *overwrite=False*) Upload and add/insert the map to the current online playlist.

Parameters

- fh File handler, bytesio object or any readable context.
- **filename** (*str*) The filename when saving on the server. Must include the map.gbx! Relative to 'Maps' folder.
- **insert** (*bool*) Insert after the current map, this will make it play directly after the current map. True by default.
- **overwrite** (bool) Overwrite current file if exists? Default False.

Raise pyplanet.contrib.map.exceptions.MapIncompatible

Raise pyplanet.contrib.map.exceptions.MapException

Raise pyplanet.core.storage.exceptions.StorageException

```
exception pyplanet.contrib.map.exceptions.MapException
Generic map exception by manager.
```

exception pyplanet.contrib.map.exceptions.**MapIncompatible** The map you want to add/insert/upload is invalid and not suited for the current server config.

```
exception pyplanet.contrib.map.exceptions.ModeIncompatible
The current mode doesn't support the given action.
```

32.10 pyplanet.contrib.player

The player contrib will provide player list and information to the apps and core.

You can access this class in your app with:

self.instance.player_manager

With the manager you can get several useful information about the players on the server. See all the properties and methods below for more information.

Warning: Don't initiate this class yourself.

```
property count_all
```

Get all player counts (players + spectators).

property count_players Get number of playing players.

property count_spectators

Get number of spectating players.

async get_player (*login=None*, *pk=None*, *lock=True*) Get player by login or primary key.

Parameters

- login Login.
- pk Primary Key identifier.
- **lock** Lock for a sec when receiving.

Returns Player or exception if not found

Return type pyplanet.apps.core.maniaplanet.models.Player

async get_player_by_id(*identifier*) Get player object by ID.

Parameters identifier – Identifier.

Returns Player object or None

async handle_connect(login)

Handle a connection of a player, this call is being called inside of the Glue of the callbacks.

Parameters login – Login, received from dedicated.

Returns Database Player instance.

Return type pyplanet.apps.core.maniaplanet.models.Player

async handle_disconnect (*login*)

Handle a disconnection of a player, this call is being called inside of the Glue of the callbacks.

Parameters login – Login, received from dedicated.

Returns Database Player instance.

Return type pyplanet.apps.core.maniaplanet.models.Player

async load_blacklist (filename=None)

Load blacklist file.

Parameters filename – File to load or will get from settings.

Raise pyplanet.core.exceptions.ImproperlyConfigured

Raise pyplanet.core.storage.exceptions.StorageException

Returns Boolean if loaded.

async load_guestlist(filename=None)

Load guestlist file.

Parameters filename – File to load or will get from settings.

Raise pyplanet.core.exceptions.ImproperlyConfigured

Raise pyplanet.core.storage.exceptions.StorageException

Returns Boolean if loaded.

async map_loaded(*args, **kwargs)

Reindex the current number of players and spectators.

Parameters

- args –
- kwargs -
- Returns

property max_players Get maximum number of players.

property max_spectators

Get maximum number of spectators.

async on_start()

Handle startup, just before the apps will start. We will throw connects for the players so we know that the current playing players are also initiated correctly!

property online

Online player list.

property online_logins Online player logins list.

async save_blacklist (filename=None)

Save the current blacklisted players to file given or fetch from config.

Parameters filename (str) – Give the filename of the blacklist, Leave empty to use the current loaded and configured one.

Raise pyplanet.core.exceptions.ImproperlyConfigured

Raise pyplanet.core.storage.exceptions.StorageException

async save_guestlist(filename=None)

Save the current guestlisted players to file given or fetch from config.

Parameters filename (str) – Give the filename of the guestlist, Leave empty to use the current loaded and configured one.

Raise pyplanet.core.exceptions.ImproperlyConfigured

Raise pyplanet.core.storage.exceptions.StorageException

Exceptions for Map Manager.

32.11 pyplanet.contrib.command

The commands contributed package contains command management and callback logic.

class pyplanet.contrib.command.**CommandManager**(*instance*)

The Command Manager contributed extension is a manager that controls all chat-commands in the game. Your app needs to use this manager to register any custom commands you want to provide.

You should access this class within your app like this:

self.instance.command_manager

You can register your commands like this:

More information of the command and the options of it, see the *pyplanet.contrib.command.Command* class.

Warning: Don't initiate this class yourself. Access this class from the self.instance. command_manager instance.

async execute (*player*, *command*, **args*)

Execute a command for the given player with the given args.

Parameters

)

- **player**(pyplanet.apps.core.maniaplanet.models.player.Player) Player instance.
- **command** (pyplanet.contrib.command.command) Command instance.
- **args** Args for the command, will be concat into a string with spaces.

Returns

```
async get_command_by_command_text(command)
```

Get command by command text. (Used in the /help command)

Parameters command – Command entry, array of strings (split by spaces).

Returns Command object.

async help_entries (*player*, *admin_only*)

Get all help entries for the player.

Parameters

- **player** Player instance.
- admin_only Only the admin commands or non-admin. True for admin only, False for player only. Will filter on permissions of the player as well!

Returns List of commands objects.

async register(*commands)

Register your command.

Parameters commands (pyplanet.contrib.command.command) - Command instance.

scription=None)

The command instance describes the command itself, the target to fire and all other related information, like admin command or aliases.

Some examples of some commands:

add_param (name: str, nargs=1, type=<class 'str'>, default=None, required: bool = True, help: str = None, dest: str = None)

Add positional parameter.

Parameters

- name Name of parameter, will be used to store result into!
- nargs Number of arguments, use integer or '*' for multiple or infinite.
- type Type of value, keep str to match all types. Use any other to try to parse to the type.
- **default** Default value when no value is given.
- required Set the parameter required state, defaults to true.
- help Help text to display when parameter is invalid or not given and required.
- dest Destination to save into namespace result (defaults to name).

Returns parser instance

Return type pyplanet.contrib.command.command.

```
get_params(input)
```

Get params in array from input in array.

Parameters input (*list*) – Array of raw input.

Returns Array of parameters, stripped of the command name and namespace, if defined.

Return type list

async handle (*instance*, *player*, *argv*)

Handle command parsing and execution.

Parameters

• **player**(pyplanet.apps.core.maniaplanet.models.player.Player) – Player object.

• **argv** – Arguments in array

async has_permission(instance, player)

Checks whether the provided player has the permission to execute this command. :param instance: Controller Instance :type instance: pyplanet.core.instance.Instance :param player: Player requesting execution of this command. :type player: pyplanet.apps.core.maniaplanet.models.player.Player :return: Whether provided player has permission to execute this command.

match (raw)

Try to match the command with the given input in array style (splitted by spaces).

Parameters raw (*list*) – Raw input, split by spaces.

Returns Boolean if command matches.

property usage_text

The usage text line for the command.

class pyplanet.contrib.command.ParameterParser(prog=None) Parameter Parser.

Todo: Write introduction + examples.

Parameters

- name Name of parameter, will be used to store result into!
- nargs Number of arguments, use integer or '*' for multiple or infinite.
- **type** Type of value, keep str to match all types. Use any other to try to parse to the type.
- **default** Default value when no value is given.
- **required** Set the parameter required state, defaults to true.
- **help** Help text to display when parameter is invalid or not given and required.
- **dest** Destination to save into namespace result (defaults to name).

Returns parser instance

Return type *pyplanet.contrib.command.ParameterParser*

property errors

Get errors.

Returns array of strings.

Return type list

is_valid()

Is data valid?

Returns boolean

parse(argv)

Parse arguments.

Parameters argv – arguments.

parse_parameter (param, input, position)

Validate and parse param value at input position.

Parameters

- **param** (*dict*) Param dict given.
- **input** (*list*) Full params input (without command or namespace!)
- **position** (*int*) Current seek position.

Returns value.

exception pyplanet.contrib.command.exceptions.**InvalidParamException** Invalid parameter arguments given!

exception pyplanet.contrib.command.exceptions.**NotValidated** Your parser hasn't been called with .parse() before, so no parsing took place!

exception pyplanet.contrib.command.exceptions.ParamException

exception pyplanet.contrib.command.exceptions.ParamParseException
exception pyplanet.contrib.command.exceptions.ParamValidateException

32.12 pyplanet.contrib.permission

The permission contrib will provide permission abilities to players and admin levels.

```
class pyplanet.contrib.permission.PermissionManager(instance)
Permission Manager manges the permissions of all apps and players.
```

Todo: Write introduction.

Warning: Don't initiate this class yourself.

async get_perm(namespace, name)

Get permission by namespace and name.

Parameters

- **namespace** (*str*) Namespace of the permission
- **name** (*str*) Name of the permission.

async has_permission(player, permission)

Check if the player has the right permission.

Parameters

- **player** player instance.
- **permission** permission name.

Returns boolean if player is allowed.

async on_start()

Handle startup, just before the apps will start. We will make sure we are ready to get requests for permissions.

async register (name, description=", app=None, min_level=1, namespace=None)

Register a new permission.

Parameters

- **name** Name of permission
- **description** Description in english.
- **app** App instance to retrieve the label.
- min_level Minimum level required.
- **namespace** Namespace, only for core usage!

Returns Permission instance.

32.13 pyplanet.contrib.setting

class pyplanet.contrib.setting.manager.**AppSettingManager**(*instance*, *app*) The local app setting manager is the one you should use to register settings to inside of your app.

You can use this manager like this:

```
from pyplanet.contrib.setting import Setting
async def on_start(self):
    await self.context.setting.register(
        Setting('feature_a', 'Enable feature A', Setting.CAT_FEATURES,_
        setting('feature_b', 'Enable feature B', Setting.CAT_FEATURES,_
        Setting('feature_b', 'Enable feature B', Setting.CAT_FEATURES,_
        setting('feature_b', 'Enable feature B'),
        )
```

For more information about the settings, categories, types, and all other options. Look at the Settings documentation.

Warning: Don't initiate this class yourself.

```
async get_all(prefetch_values=True)
```

Retrieve a list of settings, with prefetched values, so get_value is almost instant (or use ._value, not recommended).

Parameters prefetch_values - Prefetch the values in this call. Defaults to True.

Returns List with setting objects.

get_categories()

Get all the categories we have registered. Returns a dict with label as key, and count + name as values.

```
async get_setting(key, prefetch_values=True)
```

Get setting by key and optionally fetch the value if not yet fetched.

Parameters

- key Key string
- prefetch_values Prefetch the values if not yet fetched?

Returns Setting instance.

Raise SettingException

async register(*settings)

Register your setting(s). This will create default values when the setting has not yet been inited before.

Parameters settings (pyplanet.contrib.setting.setting._Setting) - Setting(s) given.

```
class pyplanet.contrib.setting.manager.GlobalSettingManager(instance)
Global Setting manager is available at the instance.instance.setting_manager.
```

Warning: Don't use the setting_manager for registering app settings! Use the app setting manager instead! Don't initiate this class yourself.

create_app_manager (*app_config*) Create app setting manager.

> **Parameters** app_config (pyplanet.apps.config.AppConfig) - App Config instance.

Returns Setting Manager

Return type *pyplanet.contrib.setting.manager.AppSettingManager*

async get_all(prefetch_values=True)

Retrieve a list of settings, with prefetched values, so get_value is almost instant (or use ._value, not recommended).

Parameters prefetch_values – Prefetch the values in this call. Defaults to True.

Returns List with setting objects.

get_app_manager(app)

Get the app manager for a specified app label or config instance.

Parameters app – App label in string or the app config instance.

Returns App manager instance.

Return type *pyplanet.contrib.setting.manager.AppSettingManager*

async get_apps (prefetch_values=True)

Get all the app label + names for all the settings we can find in our registry. Returns a dict with label as key, and count + name as values.

Parameters prefetch_values – Prefetch the values in this call. Defaults to True.

Returns List with setting objects.

async get_categories (prefetch_values=True)

Get all the categories we have registered. Returns a dict with label as key, and count + name as values.

Parameters prefetch_values – Prefetch the values in this call. Defaults to True.

Returns List with setting objects.

async get_setting(app_label, key, prefetch_values=True)

Get setting by key and optionally fetch the value if not yet fetched.

Parameters

- app_label Namespace (mostly app label).
- key Key string
- **prefetch_values** Prefetch the values if not yet fetched?

Returns Setting instance.

Raise SettingException

property recursive_settings

Retrieve all settings, of all submanagers.

The setting contrib contains code for managing and providing settings contexts.

The setting class is for defining a setting for the end-user. This setting can be changed with /settings and //settings.

With this class you can define or manage your setting that is going to be public for all other apps and end-user.

You can get notified of changes with the change_target in the init of this class. Point this to a method (async or sync) with the following params: old_value and new_value.

Example:

```
my_setting = Setting(
    'dedimania_code', 'Dedimania Server Code', Setting.CAT_KEYS, type=str,
    description='The secret dedimania code. Get one at $lhttp://dedimania.net/
    otm2stats/?do=register',
    default=None
)
my_other_setting = Setting(
    'sample_boolean', 'Booleans for the win!', Setting.CAT_BEHAVIOUR,_
    otype=bool, description='Example',
)
```

Parameters

- **key** Key of setting, this is mainly only used for the backend and for referencing the setting. You should keep this unique in your app!
- **name** Name of the setting that will be displayed as a small label to the player.
- category Category from Categories.*. Must be provided!
- type Type of value to expect, use python types here. str by default.
- description Description to provide help and instructions to the player.
- choices List or tuple with choices, only when wanting to restrict values to selected options.
- **default** Default value if not provided from database. This will be returned. Defaults to None.
- change_target Target method to call when the setting value has been changed.

___str__()

Return str(self).

__weakref_

list of weak references to the object (if defined)

async clear()

Clear the value in the data storage. This will set the value to None, and will return the default value on request of data.

Raise NotFound / SerializationException

async get_model()

Get the model for the setting. This will return the model instance or raise an exception when not found.

Returns Model instance

Raise NotFound

async get_value(refresh=False)

Get the value or the default value for the setting model.

Parameters refresh – Force a refresh of the value.

Returns Value in the desired type and unserialized from database/storage.

Raise NotFound / SerializationException

async initiate_setting()

Initiate database record for setting.

serialize_value(value)

Serialize the python value to the data store value, based on the type of the setting.

Parameters value – Python Value.

Returns Database Value

async set_value(value)

Set the value, this will serialize and save the setting to the data storage.

Parameters value – Python value input.

Raise NotFound / SerializationException

property type_name

Get the name of the specified type in string format, suited for displaying to end-user.

Returns User friendly name of type.

unserialize_value(value)

Unserialize the datastorage value to the python value, based on the type of the setting.

Parameters value – Value from database.

Returns Python value.

Raises pyplanet.contrib.setting.exceptions.SerializationException - SerializationException

class pyplanet.contrib.setting.**GlobalSettingManager**(*instance*)

Global Setting manager is available at the instance. instance.setting_manager.

Warning: Don't use the setting_manager for registering app settings! Use the app setting manager instead! Don't initiate this class yourself.

Initiate, should only be done from the core instance.

Parameters instance (pyplanet.core.instance.Instance) - Instance.

create_app_manager(app_config)

Create app setting manager.

Parameters app_config (*pyplanet.apps.config.AppConfig*) - App Config instance.

Returns Setting Manager

Return type *pyplanet.contrib.setting.manager.AppSettingManager*

async get_all(prefetch_values=True)

Retrieve a list of settings, with prefetched values, so get_value is almost instant (or use ._value, not recommended).

Parameters prefetch_values – Prefetch the values in this call. Defaults to True.

___init___(instance)

Returns List with setting objects.

get_app_manager(app)

Get the app manager for a specified app label or config instance.

Parameters app – App label in string or the app config instance.

Returns App manager instance.

Return type *pyplanet.contrib.setting.manager.AppSettingManager*

async get_apps (prefetch_values=True)

Get all the app label + names for all the settings we can find in our registry. Returns a dict with label as key, and count + name as values.

Parameters prefetch_values – Prefetch the values in this call. Defaults to True.

Returns List with setting objects.

async get_categories (prefetch_values=True)

Get all the categories we have registered. Returns a dict with label as key, and count + name as values.

Parameters prefetch_values – Prefetch the values in this call. Defaults to True.

Returns List with setting objects.

async get_setting (*app_label*, *key*, *prefetch_values=True*) Get setting by key and optionally fetch the value if not yet fetched.

Parameters

- **app_label** Namespace (mostly app label).
- **key** Key string
- prefetch_values Prefetch the values if not yet fetched?

Returns Setting instance.

Raise SettingException

property recursive_settings

Retrieve all settings, of all submanagers.

Exceptions for Setting Manager.

- exception pyplanet.contrib.setting.exceptions.SerializationException
 Setting value (un)serialization problems
- exception pyplanet.contrib.setting.exceptions.SettingException
 Abstract setting exception.

exception pyplanet.contrib.setting.exceptions.TypeUnknownException The type is unknown.

32.14 pyplanet.contrib.mode

Mode contrib is managing mode settings and ui settings for the script mode.

class pyplanet.contrib.mode.ModeManager(instance)

Mode Manager manges the script, script settings and the mode UI settings of the current game mode.

Warning: Don't initiate this class yourself. Use instance.mode_manager for an static instance.

```
async get_current_full_script (refresh=False)
Get the current full script name.
```

Parameters refresh – Refresh from server.

async get_current_script(refresh=False)

Get the current script name.

Parameters refresh – Refresh from server.

async get_current_script_info()

Get the script info as a structure containing: Name, CompatibleTypes, Description, Version and the settings available.

async get_next_full_script (*refresh=False*) Get the next full script name.

Parameters refresh – Refresh from server.

async get_next_script (*refresh=False*) Get the next script name.

Parameters refresh – Refresh from server.

```
async get_settings()
```

Get the current mode settings as a dictionary.

async get_variables()

Get the mode script variables.

async on_start()

Handle startup, just before the apps will start. We will make sure we are ready to get requests for permissions.

async set_next_script(name)

Set the next played script name (after map restart/skip).

Parameters name - Name

```
async update_next_settings(update_dict)
```

Queue setting changes for the next script (that will be active after restart).

Parameters update_dict - The dictionary with the partial updated keys and values.

async update_next_variables(update_dict)

Queue variable changes for the next script (that will be active after restart).

Parameters update_dict – The dictionary with the partial updated keys and values.

async update_settings(update_dict)

Update the current settings, merges current settings with the provided settings. Replaces by the keys you give if the data already exists.

Parameters update_dict – The dictionary with the partial updated keys and values.

async update_variables(update_dict)

Update the current variables, merges current vars with the provided vars. Replaces by the keys you give if the data already exists.

Parameters update_dict – The dictionary with the partial updated keys and values.

32.14.1 Signals

This file contains the contrib mode signals, related to the current script/mode.

pyplanet.contrib.mode.signals.script_mode_changed = <pyplanet.core.events.dispatcher.Signal Is called after a new script has been loaded and became active!. Reporting two parameters:

Parameters

- unloaded_script Old script name.
- loaded_script New and just loaded script.

32.15 pyplanet.contrib.converter

Converter contrib is managing migrating from another controller.

class	<pre>pyplanet.contrib.converter.base.BaseConverter(instance,</pre>	db_type,	db_host,
	db_name,	db_us	ser=None,
	db_passwo	word=None,	
	db_port=N	lone, pre	fix=None,
	charset='u	<i>tf</i> 8')	

Base Converter is the abstract converter class.

Please take a look at the other classes bellow.

class pyplanet.contrib.converter.xaseco2.**Xaseco2Converter**(*args, **kwargs) The XAseco2 Converter uses MySQL to convert the data to the new PyPlanet structure.

Please take a look at *Migrating from other controllers* pages for information on how to use this.

class pyplanet.contrib.converter.uaseco.**UasecoConverter**(*args, **kwargs) The UAseco Converter uses MySQL to convert the data to the new PyPlanet structure.

Please take a look at *Migrating from other controllers* pages for information on how to use this.

32.16 pyplanet.contrib.chat

32.16.1 Sending chat messages

We implemented an abstraction that will provide auto multicall and auto prefixing for you. You can use the following statements for example:

```
# Send chat message to all players.
await self.instance.chat('Test')
# Send chat message to specific player or multiple players.
```

(continues on next page)

(continued from previous page)

32.16.2 API Documentation

The chat contrib makes it possible to send chat messages way more easy and faster. It also maintains some other features related to the chat.

```
class pyplanet.contrib.chat.ChatManager(instance)
```

The Chat manager is available with: instance.chat shortcut.

```
async execute (*queries)
```

Execute and send one or multiple chat messages (prepared queries or raw strings) with a multicall.

Parameters queries – One or more query instances or one or multiple strings that gets send as global messages.

Returns The results of the multicall.

```
prepare (message=None, raw=False)
Prepare a Chat Query by returning a Chat Query object.
```

Parameters

- message Messsage predefined or build later.
- **raw** Don't append prefixes or add any automatic message parts.

Returns Query instance

Return type pyplanet.contrib.chat.query.ChatQuery

prepare_raw(message=None)

Prepare raw message query without prefixes!

Parameters message – Predefined message.

Returns Query instance

Return type pyplanet.contrib.chat.query.ChatQuery

32.17 pyplanet.utils

32.17.1 pyplanet.utils.gbxparser

```
exception pyplanet.utils.gbxparser.GbxException
Exception with parsing the Gbx file.
```

```
class pyplanet.utils.gbxparser.GbxParser(file=None, buffer=None)
Async GBX Map Information Parser.
```

Author: Toffe.

```
async seek (offset)
We need to override the second param to move from the current position.
```

Parameters offset (*int*) – offset to move away.

32.17.2 pyplanet.utils.style

```
pyplanet.utils.style.STRIP_ALL = {'letters': 'wnoitsgz<>', 'part': '\\$[lh]\\[.+\\]|\\$[
    Strip all custom maniaplanet styles + formatting.
pyplanet.utils.style.STRIP CAPITALS = {'letters': 't'}
    Strip capital style ($t).
pyplanet.utils.style.STRIP_COLORS = {'letters': 'g', 'part': '\\$[0-9a-f]{3}'}
    Strip colors from your input (including $g, color reset).
pyplanet.utils.style.STRIP_LINKS = {'part': '\\$[lh]\\[.+\\]|\\$[lh]'}
    Strip links ($h and $l).
pyplanet.utils.style.STRIP_SHADOWS = {'letters': 's'}
    Strip shadow style ($s).
pyplanet.utils.style.STRIP_SIZES = {'letters': 'wnoiz'}
    Strip all size and adjustments styles ($w $n $o $i $z).
pyplanet.utils.style.style_strip(text,
                                                *strip methods,
                                                                  strip styling blocks=True,
                                       keep_reset=False, keep_color_reset=False)
    Strip styles from the Maniaplanet universe.
```

Examples:

```
print("--- Strip: colours ---")
print(style_strip("$i$fffMax$06fSmurf$f00.$fffes$$1$09f.$fffm$08f$a5x$n$w$o",...
→STRIP_COLORS))
print(style_strip("$1[some link]$i$FFFMax$06fSmurf$f00.$fffes1$09f.$fffm$08fx$1",...
→STRIP_COLORS))
print(style_strip("$1[some link]$i$fffMax$06fSmurf$f00.$fffes1$09f.$fffm$08fx",...
→STRIP_COLORS))
print("--- Strip: links ----")
print(style_strip("$1$i$fffMax$06fSmurf$f00.$fffes1$09f.$fffm$08f$a5x$1", STRIP_
\rightarrowLINKS))
print(style_strip("$i$fffMax$06fSmurf$f00.$fffes1$09f.$fffm$08f$a5x", STRIP_
\rightarrowLINKS))
print(style_strip("$1[some link]$i$fffMax$06fSmurf$f00.$fffes$$1$09f.$fffm$08fx$1
\leftrightarrow", STRIP_LINKS))
print(style_strip("$1[some link]$i$fffMax$06fSmurf$f00.$fffes1$09f.$fffm$08fx",...
→STRIP_LINKS))
```

(continues on next page)

(continued from previous page)

Parameters

- **text** (*str*) The input string text.
- **strip_methods** Methods for stripping, use one of the STRIP_* constants or leave undefined to strip everything.
- strip_styling_blocks (bool) Strip all styling blocks (\$> and \$<)
- keep_reset (bool) Keep full resets (\$z).
- keep_color_reset (bool) Keep color resets (\$g).

Returns Stripped style string.

Return type str

32.17.3 pyplanet.utils.times

Parameters

- time (*int*) Integer time in milliseconds.
- hide_hours_when_zero (bool) Hide the hours when there are zero hours.
- hide_milliseconds (bool) Hide the milliseconds.

Returns String output

Return type str

CHAPTER THIRTYTHREE

SUPPORT & CONTACT

If you have any problems with starting PyPlanet, please report it on GitHub: https://github.com/PyPlanet/PyPlanet

If you have any problems that are maybe not that PyPlanet related, please referer to the Maniaplanet Forum: https://forum.maniaplanet.com/

33.1 Demo Servers

There are several demo servers available. You need to search for servers on the following logins:

- toffestaging1
- toffestaging2

33.2 Who is behind PyPlanet

Organisation:

• Toffe: Project and organisation lead.

Core:

• Toffe: Lead developer of the PyPlanet project.

Apps:

- Toffe: Bundled Application developer.
- TheM: Bundled Application developer.
- Reaby: Bundled & External Application developer.

Testers:

• HaagseSmurf: Tester for the PyPlanet core and apps code.

External Contributors

- StupsKiesel: App Contributor.
- Moski: App Contributor.

Want to help us? Contact Toffe on Discord or Forum: Toffe#8999 or Forum Profile.

CHAPTER THIRTYFOUR

DONATE

You can support PyPlanet and other projects of Toffe (such as PyPlanet and ManiaCDN) with the following donation options: The money will go towards hosting and paying bills for ManiaCDN, hosting test-servers for PyPlanet and other projects. When profit is made it will be saved for bills in the future.

CHAPTER

THIRTYFIVE

PRIVACY

35.1 Error reports

We have an automated error reporting system in place that tells the developers or PyPlanet when there are instabilities in the core code or in one of the contributed and bundled apps.

What are we catching and reporting

We will catch so called uncaught exceptions, these are mostly not handled by one of the functions inside of the code. When it's not handled, the whole function or call to that function is halt and stopped. When this happends, we send an report with the full traceback (all the touched lines of code in order) with the data of the exception.

We also have some specific messages we forward towards the error reporting service. For this kind of messages it's really important we get to know them. For example a memory leak in one of the apps or contributed apps. Or a captured exception but it's not known or handled right.

What data are we sending with the report

Depending on the setting we send minimum of full data about your installation and server. By default you will contribute with the full data option.

Full (level 2 or 3):

- Server dedicated login, paths to maps, scripts, modes, all kind of dedicated configuration.
- Variable data in local method, inside of the exception call.
- Exception with trace or error message including module and line.
- Share information (filtered to only the basic information, *no user specific data*!!) to app developers (must be level 3)

Minimum (level 1):

• Exception with basic trace or error message.

Where will the data be stored

All the data will be stored in an analyse and reporting tool that is fully self hosted by Toffe. We protect the installation with HTTPS and don't allow unauthorized or non-pyplanet team members to access the data.

What about sensitive information

We will replace any sensitive information that seems to be either a key, serial or password by asterisk. This is done in the reporting process.

How to change the behaviour of reporting

You can add this line to your *base.py* file to change the behaviour.

Warning: We really like to improve the stability of PyPlanet, therefor we kindly ask you to keep the setting on, or at least at level 2.

35.2 Analytics & Telemetry

For future improvements and look into the usage of PyPlanet and it's apps we collect the following information:

- PyPlanet version
- Python version
- Server version
- Operating system
- Server login
- · Server titlepack
- Active apps
- Total number of players

We do this by sending so called ping-updates every hour with up-to-date status about the server. By collecting this we gain information on how to improve with targeting specific titles or apps for updates. And to improve the operating system support if required.

You can turn this off by adding this line to your settings/base.py:

ANALYTICS = False

CHAPTER

THIRTYSIX

CHANGELOG

36.1 0.9.6 + 0.9.7 + 0.9.8 + 0.9.9 (21 February 2021)

36.1.1 Core

- Improvement: Add support for UI properties in TM2020.
- Improvement: Add support for Echo callback.
- Improvement: Add support for several new TM2020 callbacks.
- Improvement: Increase the supported script modes version.
- Bugfix: Issue resolved for checking the mode_requirement in apps.

36.1.2 Apps

- Feature: Adding dynatime app! Add it in your apps.py to enable.
- Feature: Add limit for extending the timelimit, setting has been added to //settings.
- Feature: Mania-Exchange random maps function.
- Improvement: Adjust the API urls of Mania-Exchange.
- Improvement: Update UI support for controllers.
- Improvement: Current CPs improvements and enable for TM2020.
- Improvement: Don't show delete icon when not having the right permissions (in map list and records list).
- Bugfix: Fix for TeamMode where the quad is fully colored.
- Bugfix: Fix for fun commands usage in wrong games and when muted.
- Bugfix: Fix retrieval of current players/spectators in Dedimania API update loop
- Bugfix: Fixing issues with retrieving dedimania records when switching modes.
- Bugfix: Resolve typos in several locations.
- Bugfix: Resolve issues with MX on MP.
- Bugfix: Resolve issues with dedimania on MP.

36.2 0.9.5 (28 October 2020)

36.2.1 Core

• Bugfix: Fixing issues with collecting checkpoint data on finish callback. Related to the TM2020 checkpoint comparison issue.

36.2.2 Apps

- Improvement: Improving the external link to the map page on MX/TMX in the upper right corner.
- Improvement: Move the sector times widget in TM2020 to the left of the time counter.
- Improvement: Change icon of the map info widget.
- Bugfix: Fixing the issue with the checkpoint comparison in TM2020. Also put in a failsafe to not show corrupted local records from the past.
- Bugfix: Fixing the issue with displaying the incorrect checkpoint counter the sector times widget.
- Bugfix: Fixing the issue with sending the permission error message of deleting a record to all players (now send it only to the player that clicked).

36.3 0.9.4 (16 October 2020)

36.3.1 Core

- Improvement: Add widget visibility toggle in player toolbar to promote F8.
- Bugfix: Adding local maps will refresh the list from now on.
- Bugfix: Fix the name of the teams script for TM2020, making //mode teams work now.
- Bugfix: Fixing the issue with not recording any scores in TM2020 resulting in the minimum finish before karma vote issue.

36.3.2 Apps

- Improvement: Ability to copy the player login from any player list.
- Bugfix: Fixing live rankings in Laps mode.
- Bugfix: Small exception resolved with adding duplicated map.
- Bugfix: Fix issue with Karma being Nan in the advanced list and fixing issues with loading the advanced list.
- Known issue: Fixing the issue with CP comparison widget in TM2020.

36.4 0.9.3 (10 September 2020)

36.4.1 Core

- Feature: Add guestlist support. //addguest, //removeguest and adding settings and commands to save it to disk.
- Improvement: Add mode shortcuts for TM2020, from now you can do //mode ta etc.

36.4.2 Apps

- Feature: Add support for sector times in TM2020.
- Feature: Add support for live rankings in TM2020.
- Improvement: Add support for //endround in TM2020.
- Bugfix: Fixing issue with map info from TMX.
- Bugfix: Fixing issue with the minimal finishes setting in the karma app.
- Bugfix: Fixing issue with inserting maps on adding from TMX.
- Bugfix: Fixing issue with NaN in advanced list.

36.5 0.9.2 (8 July 2020)

36.5.1 Apps

- Improvement: Add full support for TMX Trackmania Exchange.
- Bugfix: Fixing issues with the random messages in the ads app.

36.6 0.9.1 (6 July 2020)

36.6.1 Apps

- Feature: Claim admin rights by /claim [token]. Check the console for the token.
- Improvement: Adding semi-support for TMX Trackmania Exchange. More support coming later when the API becomes available.
- Bugfix: Fixing issues with adding maps for the new Trackmania (2020).

36.7 0.9.0 (1 July 2020)

36.7.1 Core

- Feature: Support for the new Trackmania.
- Bugfix: Fixing issue with parsing target player in spectator status in the player change callback.

36.7.2 Apps

• Bugfix: CP Difference bugfix for spectating users.

36.8 0.8.2 (23 May 2020)

36.8.1 Core

• Bugfix: Fixing issue with the non-updating widgets when performance mode is activated for several apps.

36.9 0.8.1 (18 May 2020)

36.9.1 Apps

- Bugfix: Fixing issue with dedimania and retrying too much (revert new retry mechanism).
- Bugfix: Temporary fix: Revert the live-rankings as it shows incorrect data during warm-ups.
- Bugfix: Move the donation widget to the left in Shootmania.

36.10 0.8.0 (13 May 2020)

36.10.1 Core

- Feature: Activated Apps lifecycle, enabling and disabling apps on the fly depending on it's requirements.
- Feature: Add player toolbox/toolbar. You can disable this with a setting in //settings in-game.
- Feature: Add CP Comparison to find the best checkpoints by using the best checkpoint times of all local records (/cpcomparison).
- Improvement: Dropping Python 3.5 support!
- Improvement: Add //helpall and /helpall for a detailed list of commands!
- Improvement: Only commands that you have permission for will be listed in //help
- Improvement: Remove the deprecated instance.signal_manager.
- Improvement: Add deprecated warning for get_player_data method.
- Improvement: Improve error reporting when an app failed loading.
- Improvement: Check for platform versions, check if Python is compatible with the PyPlanet installation.

- Improvement: Add support for list/set typed settings.
- Improvement: Add a z-index to different widgets so it will be correctly visible on the podium stage.
- Improvement: Improve list visibility on Shootmania based games.
- Improvement: Add new version of //call with Graphical Interfaces.
- Bugfix: Fixing issue with an empty command input (/ without any text) resulting in executing the last registered command.
- Bugfix: Fixing issue with converting from UAseco when the filename is empty (from a previous XAseco installation).
- Bugfix: Crash with very long map names. Now truncating map names to the maximum allowed length in the database.

36.10.2 Apps

- New App: Added Fun Commands app with /gg, /nt, /n1, /ragequit, etc. Add pyplanet.apps.contrib. funcmd to your apps config.
- Feature: Implemented Emoji Chat toolbar into the fun commands app. Disable with //settings.
- Feature: Add donation widget to the transactions app. On by default, only showing at podium. Change to always with //settings.
- · Feature: Add random messages to the Ads app. Add messages and change the interval with //settings.
- Feature: Add gear indicator to the sector_times app, only works in Stadium based games. Enabled by default, disable with //settings.
- Feature: Add points retrieved to the live rankings widget, replacing the build-in finish widget, only works in rounds-based modes.
- Improvement: Make sure all contrib apps don't use get_player_data anymore.
- Improvement: Decrease size of the AD buttons (Discord and PayPal buttons).
- Improvement: Move the checkpoint difference widgets a bit higher so it doesn't block the view so much (sector_times app).
- Improvement: Improve the retry mechanism of Dedimania during connection issues.
- Improvement: Make sure that updated maps with MX will reappear in the map folders.
- Improvement: Switch the dedimania widget with liveranking and currentcps widgets if dedimania widget is not visible.
- Bugfix: Using the map name from MX if the Gbx map name is not provided by MX.
- Bugfix: Fixing issue with MX update check on Shootmania.
- Bugfix: Show a warning when a map might fail with dedimania due to the size of the embedded blocks.
- Bugfix: Ignore invalid checkpoint times in the best cps widget.

36.11 0.7.4 (04 March 2020)

36.11.1 Apps

• Bugfix: Fixing issue with the MX update dialog and it's internal logic.

36.12 0.7.3 (02 March 2020)

36.12.1 Core

• Bugfix: Make sure the libraries also work for older Python versions (3.5.x).

36.13 0.7.2 (02 March 2020)

36.13.1 Core

- Improvement: Python 3.8.x support!
- Improvement: Update libraries used.
- Improvement: Better error handling for loading configuration/settings files.
- Bugfix: Make sure the MX-id is properly extracted and inserted into the database.

36.13.2 Apps

- Feature: Add MX map update window. Access it with //mx status. You can update your maps when there are any available updates.
- Improvement: Add dedimania link to the dedimania page in the chat message and the record list.
- Improvement: Add alias for the command /mapfolders: /mf.
- Improvement: Add alias for the MX search: //mx list and //mxpack list.
- Improvement: Improve the error messages from a failing Dedimania service.
- Bugfix: Make sure the queue app is inactive when the server is password protected.
- Bugfix: Make sure admins can't kick/ban/blacklist admins at the same level or higher.

36.14 0.7.1 (23 October 2019)

36.14.1 Core

• Bugfix: External map changes are detected wrongly resulting in performance impact in map change on large servers. This issue has been resolved.

36.15 0.7.0 (05 October 2019)

36.15.1 Core

- Breaking: Removed the deprecated app.mapinfo.
- Feature: Keeping track of the MX-id in the database (Database Migration is executed at first startup, no action required for this).
- Feature: Keep track of the total donations and total playtime of the players. Show it with /topactive and /topdons.
- Improvement: Upgrade several external libraries.
- Improvement: Support for the latest XMLRPC Scripted version and latest dedicated version. (Min. dedicated is now set to 2018-02-09_16_00).
- Improvement: Improve the cleanup and initial reset of the UI Properties.
- Improvement: Changed the key to show/hide some widgets from F7 to F8.
- Improvement: Added one missing scripted event handler for Shootmania.
- Improvement: Update the maplist when a change is detected by the server (useful when adding/removing maps in another tool).
- Security: Update some libraries to fix some security issues (none of which were critical).
- Bugfix: When a map is removed it previously didn't always got removed from the /list view, this has been fixed.

36.15.2 Apps

- New App: Integrated the Current CPS App from Teemann into the bundled apps (will get a refactor later on).
- Feature: Add MX Info command /mx info.
- Feature: Add command to show/hide the admin toolbar //toolbar.
- Feature: Add a setting to disable/enable juking maps by players.
- Feature: Add voting widget (displaying buttons when a vote is ongoing).
- Feature: Add support for MX MapPacks. //mxpack search and //mxpack add [id].
- Feature: Add a setting to decide how many days a map should be classified as 'new' and be included in the mapfolder 'new maps'.
- Feature: Added a warn button to the manage players view (//players).
- Feature: Add a timeout to the chatvotes, the timeout is an adjustable setting. (default 120 seconds).
- Improvement: The dedimania welcome message also contains the limits of the player and server according to their donation status. (This is a setting and can be turned on, off by default!)
- Improvement: Small improvements in the map karma app related to usability and chat feedback.

36.16 0.6.4 (17 February 2019)

36.16.1 Core

- Improvement: Upgrade several external libraries.
- Improvement: Fix English grammar mistake.
- Security: Make sure that the Yaml files are loaded with the safe method.
- Bugfix: Fixing the integer overflow when extending the time limit too much (for TA modes).
- Bugfix: Make sure to await the coroutine in the royal points callback.

36.16.2 Apps

• Improvement: Make sure the user can use the localcps and dedicps when not having an record (just to view the checkpoint times).

36.17 0.6.3 (17 November 2018)

36.17.1 Core

• Bugfix: Fixing loading of settings on some setups.

36.18 0.6.2 (17 November 2018)

36.18.1 Core

- Security: Upgraded library to solve security issues (requests library).
- Bugfix: Fixing issues with the command line interface and showing settings error, preventing executing commands outside project

36.18.2 Apps

• Bugfix: Fix issue with clearing the jukebox and locking up the whole jukebox app.

36.19 0.6.1 (7 October 2018)

36.19.1 Core

- Improvement: Added compatibility with Python 3.7.x.
- Improvement: Upgraded external libraries.
- Improvement: Giant performance improvement when indexing maps, karma and local-records data after writing maplist and booting for large servers.

- Bugfix: Fixing issue with invalid JSON files (settings). Will show a correct error message.
- Bugfix: Fixing readmaplist.

36.19.2 Apps

- Bugfix: Fix issue in Local Records. Trying to initiate widget before the widget is created in the context.
- Bugfix: Fixing incorrect differences on the live cp times (live rankings) in laps mode.
- Bugfix: Fixing issues with Dedimania in Laps mode.
- Bugfix: Fixing issues with cleaning the Dedimania replays.
- Bugfix: Fixing issue with Dedimania and first driven record (global while it should be only to the person).
- Bugfix: Fixing issue with recording of normal and expanded karma scores in karma app.

36.20 0.6.0 (5 May 2018)

36.20.1 Core

- Breaking: Removed the deprecated app.ui.
- Feature: Add in-game and command line upgrade commands (//upgrade and ./manage.py upgrade) (CAUTION: Can be unstable!).
- Improvement: Slightly improved the performance when booting PyPlanet on large servers (indexing of local and karma)
- Improvement: Increased the retry count for connecting to a dedicated server from 5 to 10 retries.
- Improvement: Added bumpversion to project (technical and only for development).
- Improvement: Unpack the flags of the PlayerInfoChange callback and expand the flow variables (technical).
- Improvement: Updated external libraries.
- Improvement: Extract the zone information for players (technical).
- Improvement: Add nation to join and leave messages.
- Improvement: Activated the shutdown handlers to safely exit PyPlanet. The stop callbacks are now called at shutdown of PyPlanet.
- Improvement: Show pre-release as update when running on a pre-release version. (We now release pre-releases for public testing).
- Bugfix: Fix issue when trying to //reboot on Windows.

36.20.2 Apps

- NEW: Add Music Server App: Queue music on your server. Add pyplanet.apps.contrib.music_server to your More information: http://www.pypla.net/en/latest/apps/contrib/music_server.html
- NEW: Add Advertisement App: Show Discord and PayPal logos in-game. Add pyplanet.apps.contrib.ads to you More information: http://www.pypla.net/en/latest/apps/contrib/ads.html
- NEW: Add Queue App: Add a queue for your spectators to fairly join on busy servers. Add pyplanet.apps.contrib More information: http://www.pypla.net/en/latest/apps/contrib/queue.html
- Feature: Add settings to change vote ratio for the chat voting app.
- Feature: Add advanced voting (++, +, +-, -, -).
- Feature: Add MX Karma integration. You can configure this in-game with //settings and retrieve a key from: https://karma.mania-exchange.com/
- Feature: Add Admin Toolbar to manage your server a bit faster. (you can disable this in //settings)
- Feature: Add new vote to extend the time limit on TA modes (better than /replay or /restart, try it!).
- Feature: Add admin command to extend the time limit on TA modes temporary (//extend [time to extend with] or empty for double the current limit).
- Feature: Add dedimania checkpoint comparison (/dedicps and /dedicps [record number]) to compare your checkpoint times with the record given (or first when none given).
- Feature: Add local record checkpoint comparison (/localcps and /localcps [record number]) to compare your checkpoint times with the record given (or first when none given).
- Feature: Add F7 to hide most of the widgets (concentration mode).
- · Feature: Add /topsums statistics to see the top local record players.
- Feature: Add buttons to delete local records by an admin.
- Feature: Add checkpoint difference in the middle of the screen when passing checkpoints (in the sector_times app).
- Feature: Cleanup the dedimania ghost files after reading and sending to dedimania API.
- Feature: Add advanced /list for searching and sorting with your personal local record, the time difference and karma. (can take long on big servers).
- Improvement: Add caching to the /list view per player and per view.
- Bugfix: Fix issue with incorrect link in the dedimania settings entry.
- Bugfix: Fix the type inconsistency of the dedimania API and driven records
- Bugfix: Fix when trying to vote after restarting the map in the podium sequence.
- Bugfix: Fix the retry logic of Dedimania when losing connection.

36.21 0.5.4

36.21.1 Core

- Improvement: Add unit testing on Windows platform (Technically, using AppVeyor).
- Bugfix: Make sure script names with folders are cleaned and stripped from folder names in most cases.

36.21.2 Apps

- Feature: Add button and window to change a folder's name.
- Improvement: Juke maps that are just added the correct order.
- Improvement: Allow the best CP widget for all modes.
- Improvement: Add blacklist write and read commands, now writes when adding player to blacklist and reads when PyPlanet starts.
- Bugfix: Fix the scoreprogression command and window.
- Bugfix: Fix issue when map list was saved to disk and all auto-folders where empty afterwards.
- Bugfix: Fix issue where the dedimania records where not reloaded when game mode changed and map has been restarted.
- Bugfix: Fix message when 2 players rapidly vote and the vote has passed.

36.22 0.5.3

36.22.1 Apps

- Bugfix: Fixing issue with spamming chat vote reminder.
- Bugfix: Fixing admin pass message when forcing pass a vote.

36.23 0.5.2

36.23.1 Core

- Improvement: Disable writing log files by default from 0.5.2.
- Improvement: Move logo and clock down so it doesn't interfere with the spectator icon.
- Bugfix: Logging on windows should be fixed now.
- Bugfix: Issue with multiple users editting modesettings or PyPlanet settings at the same time.

36.23.2 Apps

- Feature: Add zero karma folder (auto-folder)
- Feature: Added settings to enable or disable specific chat votes.
- Feature: Add //cancelcall (//cancelcallvote) for cancelling a call vote as an admin.
- Feature: Add //pass to pass a chat vote with your admin powers.
- Feature: Add button to add current map to folder on the folder list.
- Improvement: Change chat color of the chat vote lines.
- Improvement: Disable callvotes when chatvotes is turned on (made setting for this as well).
- Bugfix: Only show the folders of the user when adding maps to a folder.
- Bugfix: Fix error when player has not been online and users trying to get the last on date of the player.
- Bugfix: Remove unique index on the folder name so folders can have the same name over all. (auto-migration made).
- Bugfix: Fix bug that prevented added maps to be auto-juked.

36.24 0.5.1

36.24.1 Core

• Bugfix: Fix for Windows users and import error.

36.25 0.5.0

36.25.1 Core

• Breaking: App context aware signal manager.

This is a *deprecation* for the property signal_manager of the instance. This means that self. instance.signal_manager needs to be replaced by self.context.signals to work with the life cycle changes in 0.8.0. More info: https://github.com/PyPlanet/PyPlanet/issues/392

The old way will break your app from version 0.8.0

- Feature: Add multiple configuration backends. You can now use JSON or YAML as configuration as well. This is in a beta stage and can still change in upcoming versions. See the documentation for usage.
- Feature: Add logging to file option for starting PyPlanet. You can set this up inside of your settings *base.py*. More information can be found in the documentation for configuring PyPlanet.
- Feature: Add detach switch to the PyPlanet starter so it can fork itself to the background and write a PID file. More information can be found in the documentation for starting PyPlanet.
- Feature: Add player attributes that can be set by apps for caching or maintaining user settings or data during the session. (Technical)
- Feature: Add migration script for eXpansion database. Look at the manual on http://www.pypla.net/en/stable/ convert/index.html for more information.

- Improvement: Retry 5 times when connecting to the dedicated server, making it possible to start both at the same time.
- Improvement: Update library versions.
- Improvement: Add minimum required version of the dedicated server to prevent starting PyPlanet for nonsupported dedicated versions.
- Improvement: Only check for stable new versions. Now check for releases instead of tags on Github.
- Improvement: Let the list view skip 10 pages buttons skip to end or begin when less than 10 pages difference. (Thanks @froznsm)
- Improvement: Add online players login list in the player_manager. (Technical)
- Bugfix: Fixing issue with the release checker.
- Bugfix: Fixing the link to the upgrade documentation page (Thanks to @thefifthisa).
- Bugfix: Only handle player info change event when this player is still on the server to prevent errors.
- Bugfix: Handle exception when the server initiated a callvote (Thanks to @teemann).
- Bugfix: Correctly handle None column values when searching and/or sorting generic lists.
- Bugfix: Correctly handle non-string column values when searching and/or sorting generic lists.
- Bugfix: Refresh and fixed the player and spectator counters.

36.25.2 Apps

- NEW: Best CPS Widget for Trackmania, shows the best times per checkpoint above the screen. Add the new app to your apps.py: '*pyplanet.apps.contrib.best_cps*'. More info on the documentation pages of the app. (Big thanks to @froznsm)
- NEW: Clock Widget, shows the local time of the players computer on the PyPlanet logo. Add the new app to your apps.py: '*pyplanet.apps.contrib.clock*'. More info on the documentation pages of the app. (Big thanks to @froznsm)
- NEW: Chat-based Vote App, want to have votes in the chat instead of the callvotes? Enable this app now! Add the new app to your apps.py: '*pyplanet.apps.contrib.voting*'. More info on the documentation pages of the app.
- Feature: Add folders to the /list interface. There are two types of folders, automatic folders based on facts and manual per player/admin folders.
- Feature: Add folders for karma related information when karma app is enabled.
- Feature: Add folder for newest maps (added within 14 days).
- Feature: Add spectator status in the /players list.
- Feature: Add /scoreprogression command to see your current score progressions statistics on the current track.
- Feature: Add team switch commands (//forceteam and //switchteam) to the admin app.
- Feature: Add warning command (//warn) and alert to the admin app to warn players.
- Feature: Add the MX link of the current map to the logo left from the map name.
- Feature: Add setting to directly juke after adding map from MX or local (defaults to on).
- Feature: Add //blacklist and //unblacklist to the admin app.
- Improvement: Applied context aware signal manager everywhere.
- Improvement: Moving logic to view in dedimania app.

- Improvement: Adding setting to juke map after //add (mx and local) the map. Enabled by default!
- Improvement: Adding help text to jukebox app command.
- Improvement: Remove workaround for the fixed dedicated issue caused problems with the dedimania app.
- Improvement: Only show login in /list for now as it was causing inconsistency.
- Improvement: Check if the player is online before taking admin actions like kicking the player.
- Improvement: Refactor logic of viewing dedimania records to the desired view class. (Technical)
- Improvement: Further investigate dedimania problems for some specific players. Internal cause is known, exact reason not yet, we will further investigate this issue.
- Bugfix: Make sure to skip jukeboxed map when it's deleted from the server.
- Bugfix: Fix the double live rankings entry when changing nickname.
- Bugfix: Check if we have data to compare before calculating CP difference in the live rankings widget.
- Bugfix: Local record widget display fix when player joined during a very specific time that causes it to not display to the user.

36.26 0.4.5

36.26.1 Core

- Feature: Add ManiaControl convert script. See documentation on converting from old controller for instructions.
- Improved: Add documentation on how to convert to the right database collation.

36.26.2 Apps

• Bugfix: Fixing issue in the Dymanic Pointlimit app that results in 3 settings having the same key name.

36.27 0.4.4

- Feature: Add UAseco convert script. See documentation on converting from old controller for instructions.
- Improved: Updated libraries and dependencies.
- Bugfix: Catch error when server initiated callvote, thanks to @teemann.
- Bugfix: Fix the release/update checker.

36.28 0.4.3

36.28.1 Apps

• Bugfix: Fix issue with switching to custom script (lower case not found), specially teams mode.

36.29 0.4.2

36.29.1 Core

- Improvement: Bump XML-RPC Script API to version 2.2.0.
- Improvement: Show the Round Score build-in ui (nadeo widget) and move it a bit.
- Improvement: Move the build-in warmup ui (nadeo widget) a bit.

36.29.2 Apps

- Feature: Add //shuffle and //readmaplist. Both are unsure to work.
- Improvement: Further investigate and report issues related to Dedimania.
- Bugfix: Fixing negative count issue on the info widgets.
- Bugfix: Remove faulty and debug line from dedimania api catch block.
- Bugfix: Properly handle the dedimania response when player is not correct.
- Bugfix: Fixing issues with boolean values and the //modesettings GUI.

36.30 0.4.1

36.30.1 Core

- Improvement: Add command ignore and /version improvements.
- Improvement: Disable the live infos in the left upper corner (player join/leave, 1st finish).
- Bugfix: Issue with database collate and utf8mb4, nickname parsing issue has been solved.
- Bugfix: Don't auto reload and use different environments for the template engine. Should improve performance very much.
- Bugfix: Ignore unknown login at the chat and UI managers.
- Bugfix: Ignore key interrupt exception trace when stopping PyPlanet while it has got a reboot in the mean time.
- Bugfix: Hide the ALT menu in shootmania, just as it should do since before 0.4.0.
- Bugfix: Fixing issue with checking for updates could result in a exception trace in the console for some installations with older setuptools.
- Bugfix: Fixing an issue that results in fetching data for widget several times while it's not needed (thinking it's per player data when it isn't). (Thanks to Chris92)

36.30.2 Apps

- Improvement: Make it able to drive dedimania records on short maps made by Nadeo.
- Improvement: Make the improvement time blue like Nadeo also does in the sector times widget.
- Improvement: Always show nickname of the map author and make it switchable by clicking on it.
- Bugfix: Don't set the time of the spectator as your best time in the sector times widget.
- Bugfix: Problems that could lead to dedimania not being init currently on the map if the map was replayed.
- Bugfix: Hide dedimania if map is not supported.
- Bugfix: Fix the offset issue for the live rankings widget (in TA mode).
- Bugfix: Fix the incorrect number of spec/player count on the top left info widget.

36.31 0.4.0

36.31.1 Core

• Breaking: Refactored the TemplateView to make it able to use player data way more efficient.

This is a *deprecation* for the method get_player_data. From now on, use the get_all_player_data or the better get_per_player_data. More info: *pyplanet.views*.

The old method will not be called from 0.7.0

- Feature: UI Overhaul is done! We replaced the whole GUI for a nicer, simple and modern one! With large inspiration of LongLife's posted image (https://github.com/PyPlanet/PyPlanet/issues/223).
- Feature: UI Update queue, Don't make the dedicated hot by sending UI updates in realtime, but queue up and sent every 0,25 seconds. (Performance)
- Improvement: Removing the fix for symbols in nicknames/chat (fix for the maniaplanet dedicated/client issue earlier).
- Improvement: Add analytics.
- Improvement: Don't report several exceptions to Sentry.
- Improvement: Remove SQlite references in code and project skeleton.
- Improvement: Give error message when loaded script is using old style scripted callbacks.
- Improvement: Dynamic future timeouts for script/gbx queries.
- Improvement: Add ManiaScript libs includes in core. Will be expanded, open pull requests if needed!
- Improvement: Adding two new signals for players when entering spec/player slot.
- Bugfix: Adding several investigation points to send more data about problems that occur for some users.

36.31.2 Apps

• **Breaking**: Refactor the MapInfo app to Info app. Adding new features: Server and general info on top left corner.

This requires a config change: Change pyplanet.apps.contrib.mapinfo into pyplanet.apps. contrib.info and you are done!

The old app will be removed in 0.7.0

- Feature: New App: Shootmania Royal Dynamic Point Limit is here! Add it with pyplanet.apps. contrib.dynamic_points.
- Feature: New App: Trackmania Checkpoint/Sector time widget is here! Add it with pyplanet.apps. contrib.sector_times.
- Feature: Change modesettings directly from the GUI (//modesettings).
- Improvement: Apply the new UI Overhaul to all apps.
- Improvement: Add message when dedimania records are sent.
- Improvement: Improve the dedimania error handling even better.
- Improvement: Notice when map is not suited for dedimania records.
- Improvement: Several performance improvements on the dedimania and localrecords apps.
- Improvement: Add dynamic actions to map list, such as deletion of maps.
- Improvement: Modesettings list is ordered by name by default now.
- Bugfix: Adding several investigation points to send more data about problems that occur for some users.
- Bugfix: Trying to sent dedi records when dedimania isn't initialized bug is solved.
- Bugfix: Prevent double message of dedimania record when switching game modes.
- Bugfix: Fixing double local records (or investigate more if it still occurs).

36.32 0.3.3

36.32.1 Core

• Bugfix: Ignore errors with unknown login for ui updates. (means the player left).

36.32.2 Apps

- Bugfix: Fixing issues with dedimania and unsupported maps.
- Bugfix: Fixing issues with dedimania and replays.
- Bugfix: Fixing issues with local records widget showing the wrong offset.
- Bugfix: Fixing issues with local records and double records.
- Improvement: Some not visible improvements to the local record widget logic.

36.33 0.3.2

36.33.1 Core

- Bugfix: Not properly sending and handling mode changes.
- Bugfix: Several errors in handling the callbacks in shootmania

36.33.2 Apps

- Bugfix: Fixing issue with removing or erasing maps.
- Improvement: Dedimania now also works in cup mode.
- Feature: Add //replay command for admins, make it able to juke the current map for non-players (ops and admins)

36.34 0.3.1

36.34.1 Core

- Improvement: Multiple namespaces per command + improve help.
- Improvement: Hide the alt menu in shootmania when having a window in the middle.
- Improvement: Add method to retrieve map by index.
- Bugfix: Save boolean in the //settings
- Bugfix: Fixing issue with writing the map list.
- Bugfix: Handling of fetching player in a callback for shootmania.
- Bugfix: Several fixes for shootmania modes.

36.34.2 Apps

- Improvement: Make dedimania record message shorter.
- Bugfix: Double prefix in leave messages.
- Bugfix: Dedimania nickname fetching gave error. Sometimes the widget didn't work properly.
- Bugfix: Improve error handling in Dedimania.
- Bugfix: Fixing issue with write map list (admin part of it).
- Bugfix: Don't display the time of the author when in shootmania

36.35 0.3.0

36.35.1 Core

- Feature: Refactor the app config class so you can define apps in __init__.py and use shorter configuration, (backward compatible for current contrib apps).
- Feature: Signals runs with gather mode (parallel) now. Makes this way more faster!
- Feature: Add save hook to setting object.
- Feature: Chat contrib component, for shorter syntax at sending and preparing chat messages.
- Feature: Refactor the GBX component, for shorter syntax at sending and preparing Gbx Methods.
- Feature: Make it able to change the UI Properties from the games
- Feature: Add 'suggestion or bug' report button.
- Improvement: Unknown command message.
- Improvement: Makes it faster to display local records.
- Improvement: Refactor the local record code.

36.35.2 Apps

- Feature: Add Live Rankings app (beta). Add it to your apps.py!
- Feature: Add chat announce limit in local and dedi records.
- Improvement: Autosave matchsettings on insertion of map.
- Improvement: Hide dedimania widget on downtime.
- Improvement: Better error handling in dedimania app.
- Bugfix: Fixing issue with displaying WhoKarma list.
- Bugfix: Fixing path issues in MX app.

36.36 0.2.0

36.36.1 Core

- Feature: Improved performance with the all new Performance Mode. This will improve performance for a player threshold that is freely configurable.
- Feature: Technical: Add option to strip styles/colors from searchable column in listviews.
- Feature: Technical: Add shortcut to get an app setting from global setting manager.
- Improvement: Improve log color for readability.
- Bugfix: Fixing issue with integer or other numeric values and the value 0 in the //settings values.
- Bugfix: Replace invalid UTF-8 from the dedicated response to hotfix (dirty fix) the bug in client with dedicated communication.

36.36.2 Apps

- Feature: New app: Transactions: Features donations and payments to players as the actual planets stats. Activate the app now in your apps.py!!
- Feature: Map info shows nickname of author if the author nickname is known.
- Feature: /list [search] directly searching in map list.
- Feature: Implement //modesettings to show and change settings of the current mode script.
- Feature: Restrict karma voting to count after the player finishes the map for X times (optional).
- Feature: Apply the performance mode improvements to the local and dedimania records widgets.
- Feature: Add command to restart PyPlanet pool process. //reboot
- Improvement: Changed dedimania record text chat color.
- Improvement: Changed welcome player nickname default color (white).
- Improvement: Reduced length of record chat messages.
- Improvement: Add player level name to the join/leave messages.
- Bugfix: Jukebox current map gives errors and exceptions.
- Bugfix: Ignore color and style codes inside /list searching.
- Bugfix: Some small improvements on widgets (black window behind local/dedi removed and more transparent)

36.37 0.1.5

36.37.1 Core

- Bugfix: Fixing several issues related to the connection and parsing of the payload.
- Bugfix: Fixing issue with the BeginMatch callback.
- Bugfix: Change issues related to the utf8mb4 unicode collate (max index lengths).

36.37.2 Apps

- Bugfix: Fixing several issues with the dedimania app.
- Bugfix: Fixing issue with local and dedimania records being saved double (2 records for 1 player). (#157).
- Bugfix: Fixing several exception handling in dedimania app.

36.38 0.1.4

36.38.1 Core

• Bugfix: Undo locking, causing freeze.

36.39 0.1.3

36.39.1 Apps

• Bugfix: Fixing issue in dedimania causing crash.

36.40 0.1.2

36.40.1 Core

- Bugfix: Filter out XML parse error of Dedicated Server (#121).
- Bugfix: Give copy of connected players instead of a reference to prevent change of list when looping (#117).
- Bugfix: Fixing issue when player rapidly connects and disconnects, giving error (#126 & #116).

36.40.2 Apps

- Bugfix Karma: Fixing whokarma list not displaying due to error (#122 & #118).
- Bugfix Dedimania: Reconnection issues (#130).
- Improvement Local Records: Improve performance on sending information (chat message) on large servers. (#139).
- Improvement Dedimania Records: Improve performance on sending information (chat message) on large servers. (#139).
- Improvement Dedimania Records: Improve the error reporting and implement shorter timeout + retry procedure (#139).

36.41 0.1.1

36.41.1 Core

• Fixing issue with creating migrations folder when no permission.

36.42 0.1.0

36.42.1 Core

- Add new fields to the game state class.
- Refresh the game infos every minute.

36.42.2 Contrib Apps

• NEW: Dedimania App: Adding dedimania integration and widget.

36.43 0.0.3

36.43.1 Contrib Apps

• Bugfix Local Records: Widget showing wrong offset of records. (Not showing own record if just in the first part of >5 recs) (#107).

36.44 0.0.2

36.44.1 Contrib Apps

• Bugfix Local Records: Widget not updating when map changed. Login not found exception. (#106).

36.45 0.0.1

36.45.1 Core

- First implementation of the core.
- First implementation of the CLI tool.

36.45.2 Contrib Apps

Admin pyplanet.apps.contrib.admin

- Feature: Basic map functions: skip / restart / add local / remove / erase / writemaplist
- Feature: Basic player functions: ignore / kick / ban / blacklist
- Feature: Basic server functions: set passwords (play / spectator)

Map list + jukebox pyplanet.apps.contrib.jukebox

- Feature: Display maplist with maps currently on the server
- Feature: Basic jukebox functions: list / drop / add / clear (admin-only)

Map karma pyplanet.apps.contrib.karma

- Feature: Basic map karma (++ / –)
- Feature: Display who voted what (whokarma)

Local records *pyplanet.apps.contrib.local_records*

- Feature: Saving local records
- Feature: Display current first/personal record on map begin (in chat)
- Feature: Display list of records

Playerlist pyplanet.apps.contrib.players

• Feature: Add join/leave messages.

MX pyplanet.apps.contrib.mx

- Feature: Add MX maps (//add mx [id(s]).
- Feature: Implement MX API Client.

CHAPTER

THIRTYSEVEN

TODO (DOCS)

Todo: Write introduction + examples.

original entry

Todo: Write introduction.

original entry

Todo: Write introduction.

original entry

CHAPTER

THIRTYEIGHT

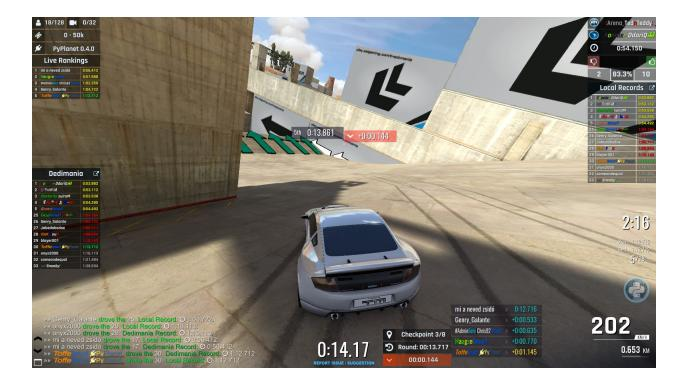
SOME THOUGHTS FROM EXPERTS

CHAPTER

THIRTYNINE

SCREENSHOTS





CHAPTER

FORTY

INDICES AND TABLES

- genindex
- modindex
- search

CHAPTER

FORTYONE

LINKS

Documentation: http://pypla.net/ GitHub: https://github.com/PyPlanet/PyPlanet PyPi: https://pypi.python.org/pypi/pyplanet

PYTHON MODULE INDEX

pyplanet.core.events.dispatcher, 153

р

pyplanet.core.events.manager, 151 pyplanet.apps, 135 pyplanet.apps.core.maniaplanet.callbacksPYPlanet.core.exceptions, 144 pyplanet.core.instance, 145 111 pyplanet.apps.core.maniaplanet.callbackspmplanet.core.storage,150 pyplanet.core.storage.drivers, 151 116 pyplanet.apps.core.maniaplanet.callbackspoplaret.core.storage.drivers.asyncssh, 151 120 pyplanet.apps.core.maniaplanet.callbackspplaget.core.storage.drivers.local, 151 pyplanet.core.storage.exceptions, 150 118 pyplanet.apps.core.maniaplanet.callbacksPMP,anet.core.storage.storage, 150 pyplanet.core.ui,146 120 pyplanet.apps.core.shootmania.callbacks.Byge,net.core.ui.components,147 pyplanet.core.ui.exceptions, 149 122 pyplanet.apps.core.shootmania.callbacks.pyplanet.core.ui.filters, 149 pyplanet.core.ui.loader, 149 128 pyplanet.apps.core.shootmania.callbacks.fyplanet.core.ui.template, 146 pyplanet.core.ui.ui_properties, 146 128 pyplanet.apps.core.shootmania.callbacks.pyplanet.god.pool, 154 pyplanet.god.process, 155 129 pyplanet.apps.core.trackmania.callbacks, pyplanet.utils.gbxparser, 173 pyplanet.utils.style, 173 130 pyplanet.utils.times, 174 pyplanet.contrib.chat,172 pyplanet.views.base,137 pyplanet.contrib.command, 160 pyplanet.contrib.command.exceptions, 163 pyplanet.views.generics.alert, 140 pyplanet.views.generics.list,142 pyplanet.contrib.converter,171 pyplanet.views.template, 138 pyplanet.contrib.converter.base,171 pyplanet.contrib.converter.uaseco, 171 pyplanet.contrib.converter.xaseco2,171 pyplanet.contrib.map, 156 pyplanet.contrib.map.exceptions, 158 pyplanet.contrib.mode, 170 pyplanet.contrib.mode.signals,171 pyplanet.contrib.permission, 164 pyplanet.contrib.permission.exceptions, 164 pyplanet.contrib.player, 158 pyplanet.contrib.player.exceptions, 160 pyplanet.contrib.setting, 166 pyplanet.contrib.setting.exceptions, 169 pyplanet.contrib.setting.manager, 165

INDEX

Symbols

_AppContext (class	in pyplanet.app.	s.config), 13	36
_SignalManager	(class	in	py-
planet.core.e	vents.manager),	151	
init() (<i>pyplan</i>	et.contrib.setting	g.GlobalSet	tingMan
<i>method</i>), 168	3		
init() (<i>pyplar</i>	et.contrib.setting	g.Setting me	ethod),
167			
init() (<i>pypld</i>	anet.views.generi	ics.alert.Ale	rtView
<i>method</i>), 140)		
init()(<i>pyplan</i>	net.views.generic.	s.alert.Pron	ıptView
<i>method</i>), 141	l		
init() (py	planet.views.gen	erics.list.Li	stView
<i>method</i>), 143	3		
init()(<i>pyplan</i>	net.views.generic.	s.list.Manud	alListVie
<i>method</i>), 144	ŀ		
str() (pyplan	et.contrib.setting	.Setting me	ethod),
167			
weakref (py	planet.contrib.se	tting.Setting	g at-
tribute), 167			

A

module action_custom_event (in pyplanet.apps.core.shootmania.callbacks.base), 122 action event (in module pyplanet.apps.core.shootmania.callbacks.base), 122 add_map() (pyplanet.contrib.map.MapManager method), 156 add_param() (pyplanet.contrib.command.Command method), 162 add_param() (pyplanet.contrib.command.ParameterParser *method*), 163 AlertView (class in pyplanet.views.generics.alert), 140 app_dependencies (pyplanet.apps.AppConfig attribute), 135 AppConfig (class in pyplanet.apps), 135 AppRegistryNotReady, 144 Apps (class in pyplanet.apps), 135

AppSettingManag	er	(class	in	py-
planet.contri	b.setting.	manage	r), 165	
AppUIManager (cla	ss in pypl	lanet.cor	e.ui), 146	
ask_confirmatio	n()	(in	module	py-
ager planet.views.	generics	alert), 1	41	
<i>ager planet.views.</i> ask_input()	(in	m	odule	py-
planet.views	generics	alert), 1	41	

В

BaseConverter	(class	in	py-
planet.contri	b.converter.b	ase), 171	
bill_updated	(in	module	py-
planet.apps.c	core.maniapla	anet.callbacks	.other),
120			

Č

Callback (class in pyplanet.core.events.callback), 152 channel_progression_end (in module pyplanet.apps.core.maniaplanet.callbacks.other), 120 channel_progression_start (in module pyplanet.apps.core.maniaplanet.callbacks.other), 120 ChatManager (class in pyplanet.contrib.chat), 172 check() (pyplanet.apps.Apps method), 135 clear() (pyplanet.contrib.setting.Setting method), 167 close() (pyplanet.views.generics.alert.AlertView method), 140 (pyplanet.views.generics.list.ListView close() method), 143 Command (class in pyplanet.contrib.command), 161 CommandManager (class in pyplanet.contrib.command), 160 connect_sftp() (*py*planet.core.storage.drivers.asyncssh.SFTPDriver method), 151 Controller (in module pyplanet.core.instance), 145 count_all() (pyplanet.contrib.player.PlayerManager property), 158 count_players() (py-

planet.contrib.player.PlayerManager property), 158 current_map() (pyplanet.contrib.map.MapManager

property), 156

count_spectators()	(ру-	errors()(pyp	lanet.contrib.command.ParameterParser
planet.contrib.player.PlayerManager	prop-	propert	y), 163
<i>erty</i>), 158		execute()	(pyplanet.contrib.chat.ChatManager
create_app_manager()	(<i>py</i> -	method), 172
planet.contrib.setting.GlobalSettingMax	nager	execute()(py	planet.contrib.command.CommandManager
<i>method</i>), 168		method), 161
create_app_manager()	(<i>py</i> -	exitcode()	(pyplanet.god.process.InstanceProcess
planet.contrib.setting.manager.GlobalS	ettingMar	ager propert	y), 155
<i>method</i>), 165		extend_ta()	(pyplanet.contrib.map.MapManager
create_app_manager()	(<i>py</i> -	method), 156
planet.core.events.managerSignalMar	nager	_	
<i>method</i>), 151		F	

finish

D

destroy() (pyplanet.core.ui.components.DynamicMania	
<i>method</i>), 148	finis
<pre>destroy() (pyplanet.core.ui.components.StaticManiaLin</pre>	ık
destroy() (pyplanet.views.base.View method), 137	forma
destroy() (pyplanet.views.template.TemplateView	
method), 138	G
destroy_sync() (py-	game
planet.core.ui.components.DynamicManiaLink	game_
method), 148	GbxEx
destroy_sync() (py-	GbxPa
planet.core.ui.components.StaticManiaLink	get_a
method), 147	900_0
<pre>destroy_sync() (pyplanet.views.base.View method),</pre>	get_a
137	
destroy_sync() (py-	get_a
planet.views.template.TemplateView method),	
139	get_a
did_die() (pyplanet.god.process.InstanceProcess	
property), 155	
discover() (pyplanet.apps.Apps method), 135	get_a
display() (pyplanet.core.ui.components.DynamicMania	аLink
method), 148	. 1.
<pre>display() (pyplanet.core.ui.components.StaticManiaLin method), 147</pre>	<i>u</i> get_a
display() (pyplanet.views.base.View method), 137	
display() (pyplanet.views.generics.list.ListView	get_a
method), 143	900_0
display() (pyplanet.views.template.TemplateView	get_a
method), 139	900_0
driver() (pyplanet.core.storage.storage.Storage prop-	get_a
<i>erty</i>), 150	<u> </u>
DynamicManiaLink (class in py-	
planet.core.ui.components), 148	get_d
-	_ <u> </u>
E	
EnvironmentPool (<i>class in pyplanet.god.pool</i>), 154	get_d

planet.apps.core.trackmania.callbacks), 130 finish_reservations() (p planet.core.events.manager._SignalManager Link method), 152 finish_start() (p k planet.core.events.manager._SignalManager

(in

method), 152
ormat_time() (in module pyplanet.utils.times), 174

module

py-

(py-

(py-

_dependencies (pyplanet.apps.AppConfig attribute), 136 xception, 173 arser (class in pyplanet.utils.gbxparser), 173 all() (pyplanet.contrib.setting.GlobalSettingManager method), 168 all() (pyplanet.contrib.setting.manager.AppSettingManager method), 165 all() (pyplanet.contrib.setting.manager.GlobalSettingManager method), 166 all_player_data() (pyplanet.views.template.TemplateView method), 139 (*py*app_manager() planet.contrib.setting.GlobalSettingManager method), 169 app_manager() (pyplanet.contrib.setting.manager.GlobalSettingManager method), 166 apps() (pyplanet.contrib.setting.GlobalSettingManager method), 169 apps () (pyplanet.contrib.setting.manager.GlobalSettingManager method), 166 attribute() (pyplanet.core.ui.ui_properties.UIProperties method), 146 callback() (pyplanet.core.events.manager._SignalManager method), 152 categories() (pyplanet.contrib.setting.GlobalSettingManager

<i>method</i>), 169	139
	get_setting() (py-
planet.contrib.setting.manager.AppSettingManag method), 165	ger planet.contrib.setting.GlobalSettingManager method), 169
get_categories() (py-	get_setting() (py-
planet.contrib.setting.manager.GlobalSettingMa method), 166	nager planet.contrib.setting.manager.AppSettingManager method), 165
	get_setting() (py-
planet.contrib.command.CommandManager method), 161	planet.contrib.setting.manager.GlobalSettingManager method), 166
	get_settings() (py-
planet.views.generics.list.ListView method), 143	planet.contrib.mode.ModeManager method), 170
	<pre>get_signal() (pyplanet.core.events.managerSignalManager</pre>
planet.views.template.TemplateView method),	method), 152
139	<pre>get_value() (pyplanet.contrib.setting.Setting</pre>
get_current_full_script() (py-	method), 167
planet.contrib.mode.ModeManager method), 170	<pre>get_variables() (py-</pre>
get_current_script() (py-	170
	<pre>get_visibility() (py-</pre>
170	planet.core.ui.ui_properties.UIProperties
<pre>get_current_script_info() (py-</pre>	<i>method</i>), 146
planet.contrib.mode.ModeManager method),	
170	planet.apps.core.trackmania.callbacks), 130
<pre>get_data() (pyplanet.views.generics.list.ManualListVi</pre>	planet.contrib.setting), 168
<pre>get_map() (pyplanet.contrib.map.MapManager</pre>	GlobalSettingManager (<i>class in py-</i> <i>planet.contrib.setting.manager</i>), 165
	glue() (pyplanet.core.events.callback.Callback
planet.contrib.map.MapManager method),	method), 152
156	graceful() (pyplanet.god.process.InstanceProcess
<pre>get_model() (pyplanet.contrib.setting.Setting method), 167</pre>	method), 155
<pre>get_next_full_script() (py- planet.contrib.mode.ModeManager method),</pre>	
170	handle() (pyplanet.contrib.command.Command method), 162
<pre>get_next_script() (py- planet.contrib.mode.ModeManager method),</pre>	handle_catch_all() (py-
170	planet.core.ui.components.DynamicManiaLink method), 149
<pre>get_params() (pyplanet.contrib.command.Command</pre>	handle_catch_all() (py-
get_per_player_data() (py-	planet.core.ui.components.StaticManiaLink
planet.views.template.TemplateView method),	<pre>method), 148 handle_catch_all() (pyplanet.views.base.View</pre>
139	<i>method</i>), 137
<pre>get_perm() (pyplanet.contrib.permission.PermissionM</pre>	angerdle_catch_all() (py-
<i>method</i>), 164	planet.views.generics.list.ListView method),
get_player() (pyplanet.contrib.player.PlayerManager	
method), 159	handle_catch_all() (py-
<pre>get_player_by_id() (py- planet.contrib.player.PlayerManager method),</pre>	planet.views.template.TemplateView method), 139
159	handle_connect() (py-
<pre>get_player_data() (py-</pre>	planet.contrib.player.PlayerManager method),
planet.views.template.TemplateView method),	159

<pre>handle_disconnect() (py- planet.contrib.player.PlayerManager method),</pre>	<pre>listen() (pyplanet.core.events.managerSignalManager</pre>
159	ListView (class in pyplanet.views.generics.list), 142
handle_generic() (in module py-	load_blacklist() (py-
planet.core.events.callback), 153	planet.contrib.player.PlayerManager method),
handle_map_change() (py-	159
planet.contrib.map.MapManager method),	load_guestlist() (py-
156	planet.contrib.player.PlayerManager method),
has_listeners() (py-	159
planet.core.events.dispatcher.Signal method),	load_matchsettings() (py-
153	planet.contrib.map.MapManager method),
has_permission() (py-	157
planet.contrib.command.Command method),	loading_map_end (in module py-
162	planet.apps.core.maniaplanet.callbacks.flow),
has_permission() (py-	111
planet.contrib.permission.PermissionManager	
method), 164	planet.apps.core.maniaplanet.callbacks.flow),
help_entries() (py-	111
planet.contrib.command.CommandManager	LocalDriver (class in py-
<i>method</i>), 161	planet.core.storage.drivers.local), 151
<pre>hide() (pyplanet.core.ui.components.DynamicManiaLin method), 149</pre>	^k M
hide() (pyplanet.core.ui.components.StaticManiaLink method), 148	<pre>manialink_answer (in module py-</pre>
hide() (pyplanet.views.base.View method), 137	120
hide() (pyplanet.views.template.TemplateView	ManialinkMemoryLeakException, 149
<i>method</i>), 139	ManualListView (class in py-
human_name (<i>pyplanet.apps.AppConfig attribute</i>), 136	planet.views.generics.list), 144
1	map_begin (in module py-
1	planet.apps.core.maniaplanet.callbacks.map),
<pre>import_app() (pyplanet.apps.AppConfig static</pre>	116
method), 136	map_end (in module py-
ImproperlyConfigured, 144	planet.apps.core.maniaplanet.callbacks.map),
init () (pyplanet.apps.Apps method), 135	116
<pre>init_app() (pyplanet.core.events.managerSignalMan method), 152</pre>	agerp_loaded() (pyplanet.contrib.player.PlayerManager method), 159
<pre>initiate_setting() (py-</pre>	map_start (in module py-
planet.contrib.setting.Setting method), 168	planet.apps.core.maniaplanet.callbacks.map),
Instance (class in pyplanet.core.instance), 145	117
<pre>InstanceProcess (class in pyplanet.god.process),</pre>	<pre>map_start_end (in module py-</pre>
155	planet.apps.core.maniaplanet.callbacks.map),
InvalidAppModule, 144	117
InvalidParamException, 163	MapException, 158
<pre>is_alive() (pyplanet.god.process.InstanceProcess</pre>	1

<i>method</i>), 152
ListView (class in pyplanet.views.generics.list), 142
<pre>load_blacklist() (py-</pre>
planet.contrib.player.PlayerManager method),
159
<pre>load_guestlist() (py-</pre>
planet.contrib.player.PlayerManager method), 159
<pre>load_matchsettings() (py-</pre>
planet.contrib.map.MapManager method), 157
loading_map_end (in module py-
planet.apps.core.maniaplanet.callbacks.flow), 111
<pre>loading_map_start (in module py-</pre>
planet.apps.core.maniaplanet.callbacks.flow), 111
LocalDriver (class in py-
planet.core.storage.drivers.local), 151
M
<pre>manialink_answer (in module py-</pre>
planet.apps.core.maniaplanet.callbacks.ui), 120

module _begin (in pyplanet.apps.core.maniaplanet.callbacks.map), 116

MapIncompatible, 158

MapManager (class in pyplanet.contrib.map), 156 MapNotFound, 158

maps() (pyplanet.contrib.map.MapManager property), 157

(pyplanet.contrib.command.Command match() is_valid() (pyplanet.contrib.command.ParameterParser method), 162

match_end (in module pyplanet.apps.core.maniaplanet.callbacks.flow), 111

L

label (pyplanet.apps.AppConfig attribute), 136

(pyplanet.apps.AppConfig

(pyplanet.apps.AppConfig

method), 155

method), 136

method), 136

method), 163

is_game_supported()

is_mode_supported()

- match_end_end (in module pyplanet.apps.core.maniaplanet.callbacks.flow), 112
- match_start (in module pyplanet.apps.core.maniaplanet.callbacks.flow), 112
- match_start_end (in module pyplanet.apps.core.maniaplanet.callbacks.flow), 112
- max_players() (pyplanet.contrib.player.PlayerManager property), 160 max_spectators() (pyplanet.contrib.player.PlayerManager property), 160 mode_dependencies (pyplanet.apps.AppConfig attribute), 136
- ModeIncompatible, 158 ModeManager (*class in pyplanet.contrib.mode*), 170

Ν

0

- on_armor_empty (in module pyplanet.apps.core.shootmania.callbacks.base), 122
- on_capture (in module pyplanet.apps.core.shootmania.callbacks.base), 123
- on_command (in module pyplanet.apps.core.shootmania.callbacks.base), 123
- on_default (in module pyplanet.apps.core.shootmania.callbacks.base), 123
- on_echo (in module pyplanet.apps.core.maniaplanet.callbacks.other), 121
- on_fall_damage (in module pyplanet.apps.core.shootmania.callbacks.base), 124
- on_hit (in module pyplanet.apps.core.shootmania.callbacks.base), 124
- on_init() (pyplanet.apps.AppConfig method), 136
 on_near_miss (in module py
 - planet.apps.core.shootmania.callbacks.base), 124

- on shoot (in module pyplanet.apps.core.shootmania.callbacks.base), 125 (in module on_shot_deny pyplanet.apps.core.shootmania.callbacks.base), 125 on_start() (pyplanet.apps.AppConfig method), 136 (pyplanet.contrib.mode.ModeManager on start() method), 170 on_start() (pyplanet.contrib.permission.PermissionManager method), 164 on_start() (pyplanet.contrib.player.PlayerManager method), 160 on_stop() (pyplanet.apps.AppConfig method), 136 (pyplanet.contrib.player.PlayerManager online() property), 160 online_logins() (pyplanet.contrib.player.PlayerManager propertv), 160 (pyplanet.core.storage.storage.Storage open() method), 150 (pyplanet.core.storage.storage.Storage open_map() method), 150
- open_match_settings() (pyplanet.core.storage.Storage method), 150

Ρ

ParameterParser (class pyin planet.contrib.command), 163 ParamException, 163 ParamParseException, 163 ParamValidateException, 164 parse() (pyplanet.contrib.command.ParameterParser method), 163 parse_parameter() (pyplanet.contrib.command.ParameterParser method), 163 path (pyplanet.apps.AppConfig attribute), 136 performance mode() (pyplanet.core.instance.Instance property), 145 PermissionManager (class in pyplanet.contrib.permission), 164 module play_loop_end (in pyplanet.apps.core.maniaplanet.callbacks.flow), 112 play_loop_start (in module pyplanet.apps.core.maniaplanet.callbacks.flow), 112 player_added (in module pyplanet.apps.core.shootmania.callbacks.base), 125

- player_chat (in module pyplanet.apps.core.maniaplanet.callbacks.player), 118
- player_connect (in module pyplanet.apps.core.maniaplanet.callbacks.player), 118
- player_enter_player_slot (in module py- prepare() planet.apps.core.maniaplanet.callbacks.player), met 118 prepare_r
- player_enter_spectator_slot (in module pyplanet.apps.core.maniaplanet.callbacks.player), previous_map() 119 planet.com
- player_info_changed (in module pyplanet.apps.core.maniaplanet.callbacks.player), process() 119 me.
- player_reload (in module pyplanet.apps.core.shootmania.callbacks.joust), 128
- player_removed (in module pyplanet.apps.core.shootmania.callbacks.base), 126
- player_request_action_change (in module pyplanet.apps.core.shootmania.callbacks.base), 126
- player_request_respawn (in module pyplanet.apps.core.shootmania.callbacks.base), 126
- player_score_points (in module pyplanet.apps.core.shootmania.callbacks.royal), 129
- player_spawn (in module pyplanet.apps.core.shootmania.callbacks.royal), 129
- player_throws_object (in module pyplanet.apps.core.shootmania.callbacks.base), 126
- player_touches_object (in module pyplanet.apps.core.shootmania.callbacks.base), 127
- player_triggers_sector (in module pyplanet.apps.core.shootmania.callbacks.base), 127
- PlayerManager (*class in pyplanet.contrib.player*), 158
- PlayerNotFound, 160
- playlist_has_map() (pyplanet.contrib.map.MapManager method), 157
- playlist_modified (in module pyplanet.apps.core.maniaplanet.callbacks.map), 117

- py- podium_end (in module pyplanet.apps.core.maniaplanet.callbacks.flow), 113 (in module podium_start pyplanet.apps.core.maniaplanet.callbacks.flow), 113 py- populate() (pyplanet.apps.Apps method), 135 (pyplanet.god.pool.EnvironmentPool method), 155 (pyplanet.contrib.chat.ChatManager method), 172 prepare_raw() (pyplanet.contrib.chat.ChatManager *method*), 172 (py
 - planet.contrib.map.MapManager property), 157
 - process() (pyplanet.core.events.dispatcher.Signal method), 153
 - PromptView (class in pyplanet.views.generics.alert), 140
 - pyplanet.apps(module),135
 - pyplanet.apps.core.maniaplanet.callbacks.flow
 (module), 111
 - pyplanet.apps.core.maniaplanet.callbacks.map (module), 116
 - pyplanet.apps.core.maniaplanet.callbacks.other (module), 120
 - pyplanet.apps.core.maniaplanet.callbacks.player
 (module), 118
 - pyplanet.apps.core.maniaplanet.callbacks.ui
 (module), 120
 - pyplanet.apps.core.shootmania.callbacks.base
 (module), 122
 - pyplanet.apps.core.shootmania.callbacks.elite
 (module), 128
 - pyplanet.apps.core.shootmania.callbacks.joust
 (module), 128
 - pyplanet.apps.core.shootmania.callbacks.royal (module), 129
 - pyplanet.apps.core.trackmania.callbacks
 (module), 130
 - pyplanet.contrib.chat (module), 172
 - pyplanet.contrib.command(module), 160
 - pyplanet.contrib.command.exceptions
 (module), 163
 - pyplanet.contrib.converter(module), 171

 - pyplanet.contrib.converter.uaseco (module), 171
 - pyplanet.contrib.converter.xaseco2(module),171
 - pyplanet.contrib.map(module), 156
 - pyplanet.contrib.map.exceptions (module),

158

pyplanet.contrib.mode(module),170

- pyplanet.contrib.permission(module), 164
- pyplanet.contrib.permission.exceptions
 (module), 164
- pyplanet.contrib.player(module), 158
- pyplanet.contrib.player.exceptions(module), 160
- pyplanet.contrib.setting(module), 166
- pyplanet.contrib.setting.exceptions
 (module), 169
- pyplanet.contrib.setting.manager (module), 165

- pyplanet.core.events.manager(module), 151
- pyplanet.core.exceptions (module), 144
- pyplanet.core.instance(module),145
- pyplanet.core.storage(module),150
- pyplanet.core.storage.drivers.asyncssh
 (module), 151
- pyplanet.core.storage.drivers.local
 (module), 151
- pyplanet.core.storage.exceptions (module), 150
- pyplanet.core.ui (module), 146
- pyplanet.core.ui.components (module), 147
- pyplanet.core.ui.exceptions (module), 149
- pyplanet.core.ui.filters(module), 149
- pyplanet.core.ui.loader(module), 149
- pyplanet.core.ui.template(module), 146
- pyplanet.god.pool (module), 154
- pyplanet.god.process(module), 155
- pyplanet.utils.gbxparser(module), 173
- pyplanet.utils.style(module), 173
- pyplanet.utils.times (module), 174
- pyplanet.views.base(module), 137
- pyplanet.views.generics.list(module), 142
- pyplanet.views.template(module), 138
- PyPlanetLoader (class in pyplanet.core.ui.loader), 149

R

recursive_settings() (pyplanet.contrib.setting.GlobalSettingManager property), 169 recursive_settings() (pvplanet.contrib.setting.manager.GlobalSettingManager property), 166 refresh() (pyplanet.views.generics.list.ListView method), 143 register() (pyplanet.contrib.command.CommandManager *method*), 161 register() (pyplanet.contrib.permission.PermissionManager *method*), 164 register() (pyplanet.contrib.setting.manager.AppSettingManager method), 165 register() (pyplanet.core.events.dispatcher.Signal method), 153 register_signal() (pyplanet.core.events.manager._SignalManager method), 152 remove map() (pyplanet.contrib.map.MapManager method), 157 remove_map() (pyplanet.core.storage.Storage method), 150 render() (pyplanet.core.ui.components.DynamicManiaLink method), 149 render() (pyplanet.core.ui.components.StaticManiaLink method), 148 render() (pyplanet.views.base.View method), 137 render() (pyplanet.views.template.TemplateView method), 139 request_respawn (in module pyplanet.apps.core.trackmania.callbacks), 130 reset() (pyplanet.core.ui.ui_properties.UIProperties method), 147 (in module respawn pyplanet.apps.core.trackmania.callbacks), 131 restart() (pyplanet.god.pool.EnvironmentPool method), 155 results (in module pyplanet.apps.core.shootmania.callbacks.joust), 129 results (in module pyplanet.apps.core.shootmania.callbacks.royal), 129 round_end (in module pyplanet.apps.core.maniaplanet.callbacks.flow), 113 round_end_end (in module pyplanet.apps.core.maniaplanet.callbacks.flow), 113 round_start (in module pyplanet.apps.core.maniaplanet.callbacks.flow),

113

round_start_end (in module pyplanet.apps.core.maniaplanet.callbacks.flow), 114

S

- save_blacklist() (pyplanet.contrib.player.PlayerManager method), 160
- save_guestlist() (pyplanet.contrib.player.PlayerManager method), 160
- save_matchsettings() (pyplanet.contrib.map.MapManager method), 157
- scores (in module pyplanet.apps.core.shootmania.callbacks.base), 127
- scores (in module pyplanet.apps.core.trackmania.callbacks), 131
- script_mode_changed (in module pyplanet.contrib.mode.signals), 171
- seek() (pyplanet.utils.gbxparser.GbxParser method), 173
- selected_players (in module pyplanet.apps.core.shootmania.callbacks.joust), 129
- send() (pyplanet.core.events.dispatcher.Signal method), 153
- send_robust() (pyplanet.core.events.dispatcher.Signal method),
 154
- SerializationException, 169
- serialize_value() (pyplanet.contrib.setting.Setting method), 168
- server_chat (in module pyplanet.apps.core.maniaplanet.callbacks.other), 121
- server_end (in module pyplanet.apps.core.maniaplanet.callbacks.flow), 114
- server_end__end (in module pyplanet.apps.core.maniaplanet.callbacks.flow),
 114
- server_password (in module pyplanet.apps.core.maniaplanet.callbacks.other), 121
- server_start (in module pyplanet.apps.core.maniaplanet.callbacks.flow), 114
- server_start_end (in module pyplanet.apps.core.maniaplanet.callbacks.flow), 115

set_current_map() (pyplanet.contrib.map.MapManager method), 157 set next map() (pyplanet.contrib.map.MapManager method), 157 set_next_script() (pyplanet.contrib.mode.ModeManager method), 170 set_self() (pyplanet.core.events.dispatcher.Signal method), 154 (pyplanet.contrib.setting.Setting set_value() *method*), 168 set_visibility() (pyplanet.core.ui.ui_properties.UIProperties method), 147 Setting (class in pyplanet.contrib.setting), 166 setting (pyplanet.apps.config._AppContext attribute), 136 SettingException, 169 SFTPDriver (class in pyplanet.core.storage.drivers.asyncssh), 151 show alert() (in module pyplanet.views.generics.alert), 142 (pyplanet.god.pool.EnvironmentPool shutdown() method), 155 shutdown() (pyplanet.god.process.InstanceProcess method), 155 Signal (class in pyplanet.core.events.dispatcher), 153 Signal.Meta (class in pyplanet.core.events.dispatcher), 153 SignalException, 144 SignalGlueStop, 144 signals (pyplanet.apps.config._AppContext attribute), 136 single list (pyplanet.views.generics.list.ListView attribute), 144 start() (pyplanet.apps.Apps method), 135 start() (pyplanet.core.instance.Instance method), 145 start() (pyplanet.god.pool.EnvironmentPool method), 155 (pyplanet.god.process.InstanceProcess start() method), 155 start_countdown (in module pyplanet.apps.core.trackmania.callbacks), 131 start_line (in module pyplanet.apps.core.trackmania.callbacks), 132 StaticManiaLink (class in pyplanet.core.ui.components), 147 module status_changed (in pyplanet.apps.core.maniaplanet.callbacks.flow), 115

method), 147

stop() (pyplanet.apps.Apps method), 135

stop() (pyplanet.core.instance.Instance method), 145 Storage (class in pyplanet.core.storage.storage), 150 StorageException, 150 STRIP_ALL (in module pyplanet.utils.style), 173 STRIP CAPITALS (in module pyplanet.utils.style), 173 STRIP COLORS (in module pyplanet.utils.style), 173 STRIP LINKS (in module pyplanet.utils.style), 173 STRIP_SHADOWS (in module pyplanet.utils.style), 173 STRIP SIZES (in module pyplanet.utils.style), 173 stunt (in module pvplanet.apps.core.trackmania.callbacks), 132 style_strip() (in module pyplanet.utils.style), 173 subscribe() (pyplanet.core.ui.components.DynamicManiakiakialize_value() method), 149 subscribe() (pyplanet.core.ui.components.StaticManiaLipkdate_next_settings() method), 148 subscribe() (pyplanet.views.base.View method), 137 subscribe() (pyplanet.views.template.TemplateView method), 139

Т

Template (class in pyplanet.core.ui.template), 146

- TemplateView (class in pyplanet.views.template), 138 tmnext_ko_elimination (in module pyplanet.apps.core.trackmania.callbacks), 133
- tmnext_properties (in module pyplanet.apps.core.trackmania.callbacks), 133
- TransportException, 144
- turn_end (in module pyplanet.apps.core.maniaplanet.callbacks.flow), 115
- turn_end (in module pyplanet.apps.core.shootmania.callbacks.elite), 128
- turn_end__end (in module pyplanet.apps.core.maniaplanet.callbacks.flow), 115
- turn_start (in module pyplanet.apps.core.maniaplanet.callbacks.flow), 115
- turn_start (in module pyplanet.apps.core.shootmania.callbacks.elite), 128
- turn_start__end (in module pyplanet.apps.core.maniaplanet.callbacks.flow), 116
- type_name() (pyplanet.contrib.setting.Setting property), 168
- TypeUnknownException, 169

U

UasecoConverter (class in pyplanet.contrib.converter.uaseco), 171 ui (pyplanet.apps.config._AppContext attribute), 136 UIException, 149 UIProperties (class in pyplanet.core.ui.ui properties), 146 UIPropertyDoesNotExist, 149 unloading map end (in module pyplanet.apps.core.maniaplanet.callbacks.flow), 116 unloading_map_start (in module pyplanet.apps.core.maniaplanet.callbacks.flow), 116 unregister() (pyplanet.core.events.dispatcher.Signal method), 154 (pyplanet.contrib.setting.Setting method), 168 (pyplanet.contrib.mode.ModeManager method), 170 update_next_variables() (pvplanet.contrib.mode.ModeManager method), 170 update_settings() (pyplanet.contrib.mode.ModeManager method), 170 update_variables() (pyplanet.contrib.mode.ModeManager method), 171 (pyplanet.contrib.map.MapManager upload_map() method), 158 usage_text() (pyplanet.contrib.command.Command property), 162

V

View (class in pyplanet.views.base), 137 vote_updated (in module pyplanet.apps.core.maniaplanet.callbacks.other), 121

W

- wait for input() (pyplanet.views.generics.alert.PromptView *method*), 141 wait_for_reaction() (pyplanet.views.generics.alert.AlertView method), 140 module warmup_end (in pyplanet.apps.core.trackmania.callbacks), 133 warmup_end_round (in module py-
- planet.apps.core.trackmania.callbacks), 133 warmup_start (in module pyplanet.apps.core.trackmania.callbacks), 133
- warmup_start_round (in module pyplanet.apps.core.trackmania.callbacks), 134 warmup_status (in module pyplanet.apps.core.trackmania.callbacks), 134

waypoint (in module pyplanet.apps.core.trackmania.callbacks), 134

will_restart() (pyplanet.god.process.InstanceProcess property),
155

Х

Xaseco2Converter (class in pyplanet.contrib.converter.xaseco2), 171